



Universidad Autónoma
de Madrid

Biblos-e Archivo
Repositorio Institucional UAM

Repositorio Institucional de la Universidad Autónoma de Madrid

<https://repositorio.uam.es>

Esta es la **versión de autor** del artículo publicado en:

This is an **author produced version** of a paper published in:

Physics of the Dark Universe 27 (2020): 100448

DOI: <https://doi.org/10.1016/j.dark.2019.100448>

Copyright: © 2019 Elsevier B.V. This manuscript version is made available under the CC-BY-NC-ND 4.0 licence <http://creativecommons.org/licenses/by-nc-nd/4.0/>

El acceso a la versión del editor puede requerir la suscripción del recurso

Access to the published version may require subscription

SKA-Phase 1 sensitivity to synchrotron radio emission from multi-TeV Dark Matter candidates

Jose A. R. Cembranos,¹ Álvaro de la Cruz-Dombriz,² Viviana Gammaldi,^{3,4,5,6} and Miguel Méndez-Isla²

¹*Departamento de Física Teórica I and IPARCOS,*

Universidad Complutense de Madrid, E-28040 Madrid, Spain

²*Cosmology and Gravity Group, Department of Mathematics and Applied Mathematics,*

University of Cape Town, Rondebosch 7701, Cape Town, South Africa

³*Instituto de Física Teórica (IFT UAM-CSIC), calle N. Cabrera 13-15, 28049, Madrid, Spain*

⁴*Universidad Autónoma Madrid (UAM), Campus Cantoblanco, 28049, Madrid, Spain*

⁵*Scuola Internazionale Superiore di Studi Avanzati (SISSA), Trieste, Italy*

⁶*Istituto Nazionale di Fisica Nucleare (INFN)*

(Dated: December 17, 2019)

In the era of radio astronomy, the high sensitivity of the Square Kilometre Array (SKA) could play a decisive role in the detection of new radio sources. In this work, we study the SKA sensitivity to the synchrotron radio emission expected by the annihilation of TeV-DM candidate in the Draco dwarf spheroidal galaxy. On the one hand, we consider model-independent DM candidates: we find out that with 1000 hours of data-taking, SKA1-MID will be able to exclude up to 10 TeV thermal DM candidates that annihilate in W^+W^- and $b\bar{b}$ channels. We also study as these constraints improve by including a density enhancement due to a DM-spike associated with an intermediate-mass black hole in Draco. On the other hand, we consider extra-dimensional brane-world DM candidates, dubbed branons. In this specific scenario, SKA allows us to set constraints on the branon parameter space (f, M) , where f is related to the coupling of the branon to the Standard Model particles and M is the mass of the branon itself. In particular, we consider two different branon-DM candidates. We find out that SKA will be able to set more stringent constraints on the branon-DM candidate required in order to fit the AMS-02 data, yet the sensitivity of the instrument should be improved in order to study the branon candidate for the Galactic Centre. Nonetheless, we show that SKA represents among other detectors the most promising instrument for multi-wavelength detection of synchrotron radio emission by annihilating multi-TeV DM.

PACS numbers: 04.50.Kd, 98.80.-k, 98.80.Cq, 12.60.-i

I. INTRODUCTION

Dark Matter (DM) is a fundamental ingredient to explain several observations in our Universe at both astrophysical and cosmological scales [1–6], yet its nature still remains elusive [7–11]. Indirect DM searches conform to different detection strategies to disentangle the main features of DM, e.g. multimessenger and multi-wavelength approaches. In the first approach, DM particles may annihilate in galactic halos and produce cosmic rays that can be detected by observatories of a different kind. Nonetheless, the interaction of charged cosmic rays with the environment (i.e. galactic magnetic field) and their energy loss would generate photons in a large range of frequencies. The study of these signals sets the basis of DM indirect searches through multiwavelength astronomy; depending on the energy loss mechanism distinctive signals could be detected at different frequencies, either via synchrotron emission, Inverse Compton Scattering (ICS), bremsstrahlung or Coulombian interactions. In particular, synchrotron emission from secondary electrons and positrons produced by annihilations of Weakly Interacting Massive Particles (WIMPs) could be detected at radio frequencies with the Square Kilometre Array (SKA) [12]. The SKA-Phase 1 (SKA1) is claimed to be one of the most promising instruments in radio astronomy. Its high

sensitivity and resolution could be key to solve open questions in both Astrophysics, Cosmology and Particle Physics, including Physics beyond the Standard Model (SM) (*c. f.* [12] for further details).

Radio emission from GeV DM candidates has been already investigated in numerous studies [13–17]. In this work, we will focus on radio emission expected by the annihilation of TeV DM particles. In particular, we study the SKA sensitivity to prospect radio signals that could be produced by synchrotron emission due to secondary fluxes of e^+/e^- [18–23] after the annihilation of TeV DM particles. Among other DM candidates, it has been argued that SKA1 would be able to detect radio synchrotron emission from minimal-supersymmetric (MSSM) DM candidates up to masses of tens TeV [24]. Nonetheless, only a limited number of theories could naturally produce DM particles with masses heavier than tens TeV (*c. f.* dark atoms [25, 26], minimal DM models [27, 28] or fermionic DM [29]). In this regard, brane-world theories may also naturally produce thermal DM candidates up to masses of 100 TeV [30].

In this work, we will focus on the Draco dwarf spheroidal (dSph) galaxy, i.e. a benchmark target for DM searches. Due to the low percentage of baryonic matter with respect to the DM abundance, also the radio background component - due to the interaction of

cosmic rays of astrophysical origin with the environment - is expected to be subdominant in dSph. In fact, dSph are faint radio sources requiring detectors with high sensitivity. For instance, no detection limits of several dSphs with the Australia Telescope Compact Array (ATCA) [31] and the Green Bank Telescope (GBT) [13, 14], have already achieved sensitivities as low as the order of mJy and the SKA would be able to reach μ Jy orders of magnitude [12].

The manuscript is organised as follows: in Section II we introduce the physics of diffusion of charged particles in the galaxy and the generalities of DM indirect detection by synchrotron emission. In Section III we briefly characterise the most relevant SKA1 technicalities. In Section IV we discuss the SKA1 sensitivity to synchrotron radio emission from TeV DM candidates. Firstly, we adopt a model-independent approach and we consider prospective boosts in the DM distribution due to a Black Hole (BH)-related DM spike. Secondly, we will consider brane-world theories and branons as prospective TeV WIMPs. In Section V we will briefly discuss the possibility to detect multiwavelength emission from TeV DM candidates with current and future generation of telescopes. Finally, Section VI is dedicated to draw the main conclusions of this study.

II. SYNCHROTRON EMISSION

During the transport of cosmic rays in the galactic environment, the deflection of charged particles by the galactic magnetic field would result in the emission of electromagnetic radiation. Contingent upon the velocity regime of those particles, two distinct emissions could be detected. On the one hand, in the case of non-relativistic particles, emission lines are associated with the cyclotron frequency with a two-lobe distribution around the direction of acceleration. In this regard, only some environments with high magnetic fields, such as neutron stars, would render this kind of radiation detectable. On the other hand, in the case of ultra-relativistic particles, the emission is produced through synchrotron radiation in a continuous frequency range. Indeed, ultra-relativistic e^+/e^- are responsible for a large number of signatures in the sky, being the synchrotron emission one of the main mechanisms of energy losses. Such an e^+/e^- propagation is dominated by the diffusion equation

$$-\nabla \cdot [D(\mathbf{r}, E) \nabla \psi] - \frac{\partial}{\partial E} [b(\mathbf{r}, E) \psi] = Q_e(\mathbf{r}, E), \quad (1)$$

where $\psi(\mathbf{r}, E)$ is the number density of e^+/e^- in equilibrium per unit of energy at the point \mathbf{r} of the galaxy, i.e., ψ represents the spectrum of products after the propagation. $b(\mathbf{r}, E)$ represents the energy loss term and $D(\mathbf{r}, E)$ holds for the diffusion coefficient, which becomes $D(\mathbf{r}, E) \sim D(E) = D_0 E^\delta$. In the following, we

shall use $\delta = 1/3$ according to the Kolmogorov description. It is important to highlight that the diffusion Eq. (1) portrays a simplification of the Ginzburg-Syrovatsky transport equation. The latter takes into consideration some other mechanisms such as re-acceleration of cosmic rays (negligible in the case of ultra-relativistic e^+/e^-), spallation of cosmic rays, radioactive decay of nuclei of the ISM as well as eventual interactions with the galactic wind [32, 33]. However, all these mechanisms turn out to be negligible in dSph galaxies¹.

Ultra-relativistic e^+/e^- are expected to be produced as a consequence of the annihilation of DM particles. Thus, the source term $Q_e(\mathbf{r}, E)$ in Eq. (1) becomes:

$$Q_e(\mathbf{r}, E) = \frac{1}{2} \langle \sigma v \rangle \left(\frac{\rho_{\text{DM}}(\mathbf{r})}{M} \right)^2 \sum_j \beta_j \frac{dN_e^j}{dE}, \quad (2)$$

which describes how DM particles with a thermally averaged cross section $\langle \sigma v \rangle$ annihilate and inject e^+/e^- to the environment with a characteristic injection spectrum $\frac{dN_e^j}{dE}$ that depends on the j annihilation channel. Once DM particles annihilate with a probability β_j into a specific SM channel j , these SM particles could either decay or hadronise into cosmic rays (in our case e^+/e^-) that are injected into the galactic medium. In this work, the injection spectra $\frac{dN_e^j}{dE}$ have been computed using the functions provided by the software PPC4DMID [35], including the electroweak effect that becomes relevant for multi-TeV energy events [36]. Such spectra establish, together with $\langle \sigma v \rangle$, β_j and the mass of DM, M , the Particle Physics description for the DM model under study. In the source term (2), the DM density profile $\rho_{\text{DM}}(\mathbf{r})$ takes into account the spatial distribution of DM in a particular target. In the following, we shall focus on the isolated emission from the Draco dSph galaxy. For Draco dSph description, we adopt a Navarro-Frenk-White (NFW) DM density profile [15]², although more sophisticated halo descriptions, such as the Kazantzidis profile [37], have also been applied to this specific galaxy [38, 39].

After a suitable change of variables, the diffusion equation, Eq. (1), can be rewritten as a heat-like equation [17], and thus, an analytical solution can be obtained in terms of a Green's function $G(r, E, E_s)$, i.e.

$$\psi(\mathbf{r}, E) = \frac{1}{b(\mathbf{r}, E)} \int_E^M dE_s G(r, E, E_s) Q_e(\mathbf{r}, E). \quad (3)$$

The spherical symmetry of the problem and its boundary conditions suggest the use of the image charge

¹ The mass-to-light ratio in the case of Draco is $M/L \sim 300 M_\odot/L_\odot$ [34].

² In this work we considered a NFW profile, $\rho_{\text{NFW}}(r) = \frac{\rho_s}{\frac{r}{r_s} (1 + \frac{r}{r_s})^2}$, with $\rho_s = 1.40 \text{ GeV/cm}^3$ and $r_s = 1 \text{ kpc}$.

method applied to the Green's function, as explained in [17, 40]. Such a method considers charges positioned at $r_n = (-1)^n r + 2nr_h$, where the radius of diffusion r_h is around ~ 2.5 kpc for dSphs similar to Draco [15]. Thus $G(r, E, E_s)$ becomes

$$G(r, E, E_s) = \frac{1}{\sqrt{\pi\lambda_D^2(E, E_s)}} \sum_{n=-\infty}^{\infty} (-1)^n \int_0^{r_h} dr' \frac{r'}{r_n} \times \left(\frac{\rho_{DM}(r')}{\rho_{DM}(r)} \right)^2 [\exp(-g_n^-) - \exp(-g_n^+)], \quad (4)$$

with $g_n^\pm(r', E, E_s) = \frac{(r' \pm r_n r)^2}{\lambda_D^2(E, E_s)}$. In the above expression, $\lambda_D(E, E_s)$ represents the mean free path of e^+/e^- from the coordinates of injection (\mathbf{r}_s, t_s) with kinetic energy E_s to a coordinate (\mathbf{r}, t) with kinetic energy E and satisfies

$$\lambda_D^2(E, E_s) = 4 \int_E^{E_s} d\varepsilon \frac{D(\varepsilon)}{b(\mathbf{r}, \varepsilon)}, \quad (5)$$

showing that the mean free path depends on both the diffusion $D(E)$ of cosmic rays in the medium, and the loss of energy mechanism encapsulated in $b(\mathbf{r}, E)$. The latter quantity comprises electromagnetic interactions affecting the e^+/e^- propagation via bremsstrahlung, Coulombian, ICS and synchrotron emission and is defined as [41–43]

$$b(\mathbf{r}, E) = b_{\text{brem}}(E) + b_{\text{Coul}}(E) + b_{\text{ICS}}(E) + b_{\text{syn}}(\mathbf{r}, E). \quad (6)$$

Depending on the astrophysical environment, some of the above mechanisms prevail over others at different energies as illustrated in Figure 1, where energy losses due to bremsstrahlung, Coulombian, ICS and synchrotron emission have been calculated³. There, colour bands allow us to visualise the dependence of the energy losses both with the magnetic field (between 1 μG and 10 μG) and the electron density of the medium, that we assume $n_e = 10^{-6} \text{cm}^{-3}$ [15] for Draco. Figure 1 also shows that synchrotron and ICS are predominant at TeV - and higher - scales, whereas bremsstrahlung and Coulombian losses dominate the sub-GeV range of energies. This thorough analysis of predominances in Eq. (6) turns out to be useful to accelerate the numerical determination

³ $b_{\text{brem}}(E) = 1.51 \cdot 10^{-16} n_e E [\log(E/m_e) + 0.36]$,
 $b_{\text{syn}}(\mathbf{r}, E) = 0.0254 \cdot 10^{-4} B^2(\mathbf{r}) E^2$,
 $b_{\text{Coul}}(E) = 6.13 \cdot 10^{-16} n_e [1 + \log(E/n_e m_e)/75]$,
 $b_{\text{ICS}}(E) = 0.25 \cdot 10^{-16} E^2$ if $\frac{\gamma k_b T_0}{m_e c^2} < 3.8 \cdot 10^{-4}$,
 $b_{\text{ICS}}(E) = \frac{E^2 m_e c^2 (k_b T_0)^3}{\gamma} \exp \left[\sum_{i=0}^5 c_i \left(\ln \frac{\gamma k_b T_0}{m_e c^2} \right)^i \right]$ if $3.8 \cdot 10^{-4} < \frac{\gamma k_b T_0}{m_e c^2} < 1.8 \cdot 10^3$,
 $b_{\text{ICS}}(E) = \frac{\sigma_T}{16} \frac{(m_e k_b T_0)^2}{h^3} \left(\ln \frac{4\gamma k_b T_0}{m_e c^2} - 1.9805 \right)$ if $1.8 \cdot 10^3 < \frac{\gamma k_b T_0}{m_e c^2}$,
 with c_i taken from [43]. The constants σ_T , k_b and T_0 are the Thomson cross section, the Boltzmann constant and the temperature of the gas of photons respectively.

of ψ in Eq. (3). Indeed, since the exponentials in Eq. (4) mix spatial coordinates with energy, the computation of integrals in Eq. (4) might become difficult. Following the usual approach in [15, 16], in order to compute the Green's function in Eq. (4) we shall approximate $b_{\text{syn}}(\mathbf{r}, E) \sim b_{\text{syn}}(E) = 2.54 \cdot 10^{-6} B_{\text{avg}}^2 E^2$, with an averaged magnetic field $B_{\text{avg}} = 0.5 \mu\text{G}$. This approximation is solely considered in the determination of Eq. (5), being the spatial dependence in $b_{\text{syn}}(\mathbf{r}, E)$ fully retaken whenever Eqs. (1) and (3) are considered. Indeed, as a result of the interaction of e^+/e^- with the magnetic field, the predominant emission of secondary photons at radio frequencies is expected to happen through synchrotron emission. In more detail, each e^+/e^- produces a radiative emission. The emitted power of a single e^+/e^- at redshift $z \approx 0$ is

$$P_{\text{syn}}(\nu, \mathbf{r}, E) = \int_0^\pi d\alpha \frac{\sin^2 \alpha}{4\pi\epsilon_0} \frac{\sqrt{3}e^3 B(\mathbf{r})}{m_e c} F_i \left(\frac{\nu}{\nu_c(\mathbf{r}, E) \sin \alpha} \right), \quad (7)$$

where

$$F_i(s) = s \int_s^\infty d\xi K_{\frac{5}{3}}(\xi) \simeq \frac{5}{4} s^{\frac{1}{3}} \exp(-s) (648 + s^2)^{\frac{1}{12}} \quad (8)$$

being $K_{\frac{5}{3}}(\xi)$ a modified Bessel function of the second kind, ϵ_0 the vacuum permittivity and α the angle formed by the perpendicular component of the magnetic field with respect to the e^+/e^- momentum. Moreover, $\nu_c(\mathbf{r}, E)$ is the critical frequency

$$\nu_c(\mathbf{r}, E) = \frac{3eB(\mathbf{r})}{4\pi m_e} \gamma^2(E), \quad (9)$$

around which e^+/e^- emit most of their energy. Also, the magnetic field $B(\mathbf{r})$ considered throughout this work is spherically symmetric yielding

$$B(r) = B_0 \exp(-r/r_c), \quad (10)$$

where B_0 is the magnetic field strength and $r_c = 0.22$ kpc is the core radius of Draco.

The electron/positron number density $\psi_{e^-/e^+}(\mathbf{r}, E)$ produced by DM annihilations and responsible for emitting such synchrotron radiation, is obtained from Eq. (3). Now, we can define the total emissivity [14–16]

$$j(\nu, \mathbf{r}) = \int_E^M dE (\psi_{e^+} + \psi_{e^-}) P_{\text{syn}}(\nu, \mathbf{r}, E) = 2 \int_E^M dE \psi(\mathbf{r}, E) P_{\text{syn}}(\nu, \mathbf{r}, E), \quad (11)$$

that takes into account the contribution of all e^+/e^- at different energies for a given frequency of emission.

Thus, the specific intensity $I_{\nu, \theta}$ can be determined just by integrating $j(\nu, \mathbf{r})$ along the line of sight (l.o.s.),

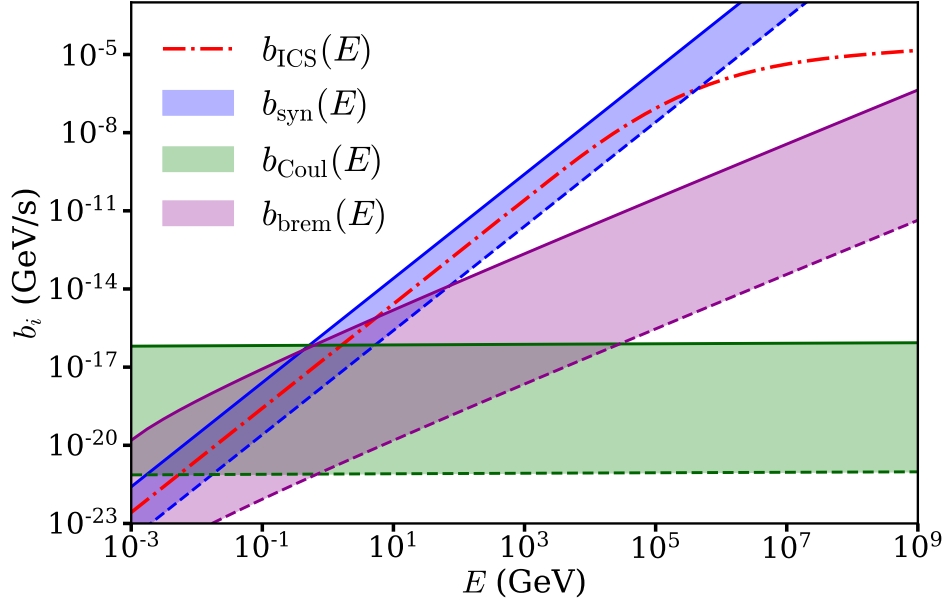


FIG. 1: Radiative losses b_i dependence on the e^+/e^- kinetic energy E . The blue band corresponding to synchrotron emission has been computed for a magnetic field between $B = 1 \mu\text{G}$ (dashed line) and $B = 10 \mu\text{G}$ (solid line). The bands for bremsstrahlung and Coulombian losses take into account the electron number density of the medium, n_e , between 10^{-6} cm^{-3} (dashed) for dSphs and 0.1 cm^{-3} (solid) for galaxies. The analytical expressions for all the radiative losses in terms of n_e and B can be found following [16, 41, 42]. While Coulombian losses dominate at low energies, synchrotron emission and ICS lead the e^+/e^- emission signals at higher energies. For ICS losses both the Thomson and Klein-Nishina regimes have been considered in the interaction of e^+/e^- with the CMB photons with a temperature $T_0 = 2.73 \text{ K}$ [43].

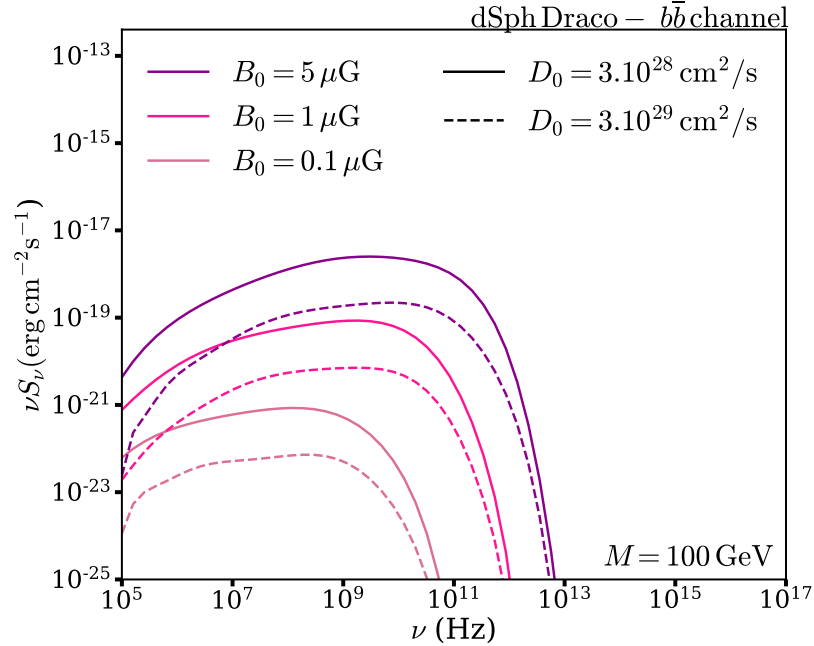


FIG. 2: Flux density S_ν as given by Eq. (13) times frequency ν for Ω_{DRACO} in the range of frequencies $10^5 - 10^{17} \text{ Hz}$. This quantity turns out to be highly dependent of the chosen magnetic field. Although in the bulk of the article only a moderate magnetic field strength $B_0 = 1 \mu\text{G}$ will be considered, two other values of B_0 have been depicted here for illustrative purposes. The effect of the diffusion has been also depicted, showing that for smaller values of D_0 the signal increases. The annihilation channel is $b\bar{b}$ for DM with mass $M = 100 \text{ GeV}$ and a thermally averaged cross section equals to $3 \cdot 10^{-26} \text{ cm}^3/\text{s}$.

namely

$$I(\nu, \theta) = \int_{\text{l.o.s.}} dl \frac{j(\nu, l, \theta)}{4\pi}, \quad (12)$$

where the limits of integration are $l_{\text{max/min}} = d \cos \theta \pm \sqrt{r_h^2 - d^2 \sin^2 \theta}$. Furthermore, the flux density over the solid angle Ω is given by

$$S(\nu) = \int_{\Omega} d\Omega I(\nu, \theta), \quad (13)$$

where $\Omega = 2\pi(1 - \cos \theta)$. In Figure 2 we show how the radio emission strongly depends on the magnetic field. In the case of Draco, the magnetic field lies around $\sim 1 \mu\text{G}$ [44]. The flux density S_ν can be computed by integrating over the selected beam size (for more details on the SKA telescope and detection strategies, see Sec. III). In fact, in radio astronomy the wavelengths (from mm to a thousand km) are usually comparable to the size of both antennas and baselines, allowing us to adopt interferometric strategies. Different antenna configurations, and hence different baselines, are instrumental to reconstruct the desired image of the sky. Radio telescopes can map the specific intensity $I_\nu(\theta)$ by resorting to the so-called van Cittert-Zernike theorem [45]. Such a result relates to the cross-correlation map of detected signals between antenna pairs in the projected baseline plane, and the specific intensity $I_\nu(\theta)$ in the sky coordinates through the aperture synthesis technique [46, 47]. Images with high resolution are also crucial in the S_ν determination in order to neither overestimate nor underestimate the signal and to not lose information of the source when integrating along the beam coordinates. However, high resolutions would imply a decrease of the sensitivity, crucial to detect faint radio sources as dSphs.

In the upcoming sections we shall consider the following two solid angle scales:

- The solid angle subtended by Draco dSph, dubbed Ω_{DRACO} , ensuring that all the emission from Draco occurs within this solid angle. In our study we took $\theta_{\text{DRACO}} = 1.2$ deg.

- The largest angular scale of the radio interferometer $\Omega_{\text{SKA}}(\lambda)$ that is determined by the minimal baseline through the expression $\theta_{\text{max}}(\lambda) = 58.61\lambda/D_{\text{min}}$ (in deg) in which we take $D_{\text{min}} = 30$ m for SKA1. Indeed, $\Omega_{\text{SKA}}(\lambda)$ would represent more realistic scenarios than Ω_{DRACO} , since the former includes the SKA limitations at different frequencies given by $\theta_{\text{max}}(\lambda)$. In this regard, an illustrative value for θ_{max} at 150 MHz lies on 3.90 deg, while for $\nu = 14$ GHz θ_{max} becomes 0.042 deg. This fact indicates that the response of SKA with the frequency would affect the received flux density S_ν according to the integration limits for $\Omega_{\text{SKA}}(\lambda)$ in Eq. (13).

III. SKA TELESCOPE

In this Section, we will provide some technicalities on the SKA telescope and detection strategies.

In particular, the SKA1-LOW consists of a low-frequency aperture array located in Australia, while the SKA1-MID is a mid-frequency array of reflector antennas, placed in South Africa. The SKA1-LOW is conformed by approximately 131,000 log-periodic dual polarised antennas, some of them forming a compact core of 1 km and the rest grouped in about 512 stations of 10s meters of diameter each distributed over 40-km. Its range of frequencies, characterised by the lengths of the shortest and longest dipole antenna elements, lies between 50 MHz and 350 MHz. Once antennas collect the radio waves, a time delay is introduced with the purpose of reconstructing the signal in a particular direction of detection constituting a signal beam and then, the signals between pairs of antennas are cross-correlated through the correlator. In addition, by combining different sets of timing delays it is possible to construct independent signal beams covering a large FoV and increasing the survey speed. Once the signal is processed, a visibility map can be set and hence the information of the specific intensity of the source obtained. In the case of the SKA1-MID the frequencies of detection are divided into five bands ranging from 350 MHz to ~ 13.8 GHz, though in principle the dishes are prepared to measure frequencies until 20 GHz. In addition, SKA1-MID includes 64 13.5-m diameter dishes from the MeerKAT (SKA1 precursor) and 190 15-m built specifically for the SKA1. Its antennas will be distributed in a compact core with a diameter of 1 km, a further 2-dimensional array of randomly placed dishes out to ~ 3 km radius and three spiral arms until a radius of 80 km. After measure, signals need to be cross-correlated with each other and processed for further analysis.

Both high resolution and sensitivity are critical in the detection of radio faint sources, being SKA1 able to attain both goals. Concerning the former, the spatial configuration of the SKA1 allows us to develop interferometry strategies to reach a high angular resolution. Even though radio astronomy searches present more limitations in this matter than searches performed in other frequencies, the SKA1 long baselines ensure one of the highest angular resolutions given by the Rayleigh criterion, $\theta_{\text{res}}(\lambda) = 58.61\lambda/D_{\text{max}}$ (in deg) where λ is the wavelength of the incoming radiation and D_{max} is the maximum baseline, for a specific array configuration and Point Spread Function (PSF). At 350 MHz, in the limit between SKA1-LOW and SKA1-MID, the angular resolution $\theta_{\text{res}} \sim 0.001$ deg for the SKA1-LOW, taking into account $D_{\text{max}} = 50$ km and $\theta_{\text{res}} \sim 2.5 \cdot 10^{-4}$ deg for the SKA1-MID with a baseline of $D_{\text{max}} = 200$ km. Even though larger baselines mean higher resolutions, the sensitivity could be compromised unless both the spatial

configuration and the effective area A_e of the interferometer are optimised with respect to the frequency of observation. In fact, given a bandwidth $\Delta\nu$ in an interval of time τ , one can determine the sensitivity S_{\min} , i.e. - roughly speaking - the minimal detectable flux of a signal, via the so-called radiometer equation:

$$S_{\min} = \frac{2k_b T_{\text{sys}}}{\eta_s A_e (\eta_{\text{pol}} \tau \Delta\nu)^{1/2}}, \quad (14)$$

where k_b is the Boltzmann constant, η_{pol} is the number of polarisation states, and $\eta_s = 0.9$ the efficiency of the system. In principle, as mentioned in [12], SKA detection would be able to analyse integration times of order 1000 hours and hence, this would be the longest integration time τ we use to determine the minimal detectable flux along a bandwidth $\Delta\nu$ of 300 MHz.

Concerning the system noise temperature,

$$T_{\text{sys}} = T_{\text{sky}} + T_{\text{rcvr}}, \quad (15)$$

it includes the contribution of the sky noise T_{sky} , i.e., all the emission from the sky which does not correspond to the target we want to measure - in the case of a specific observation, or by using the sky noise defined by a uniform model $T_{\text{sky}} = 60\lambda^{2.55}$ assumed in the baseline design document [12], and the receiver noise, also dubbed instrument noise, T_{rcvr} . The latter only dominates for SKA1 in frequencies smaller than 250 MHz and it is taken as a 10% of T_{sky} plus a constant temperature of 40 K. Finally, the effective area A_e depends on the frequency and the gain of the receptor. In the case of SKA1-LOW, two different behaviours have to be considered for frequencies lower and higher than 110 MHz, depending on the sparse-dense transition of the detector. The sparse transition is produced when antenna elements are more distant than around one wavelength and they act independently making the A_e proportional to λ^2 . In the dense transition (separation smaller than about 0.5 times the wavelength) the interaction between the antenna elements force A_e to be constant. Once again, we refer to [12] for further details.

IV. SENSITIVITY ANALYSIS

In this Section, we study the sensitivity of SKA1 to the synchrotron radio emission expected by thermal TeV DM annihilation events in the Draco dSph. More specifically, we compute the specific intensity $I_\nu(\theta)$ and the flux density S_ν for the Draco dSph galaxy. In order to plot the sensitivity curves for 10, 100 and 1000 hours we tabulate the System Equivalent Flux Density SEFD = $2k_b T_{\text{sys}} / A_e$ from [48] so Eq. (14) can be used to determine the minimal detectable flux, S_{\min} .

A. Model-independent thermal TeV DM

Herein we consider model-independent TeV DM candidates annihilating 100% in a single SM channel, i.e., $\beta_j = 1$ in Eq. (2), with the benchmark thermally averaged annihilation cross section $\langle\sigma v\rangle = 3 \cdot 10^{-26} \text{cm}^3/\text{s}$.

First of all, let us shed some light on key aspects of specific intensity $I_\nu(\theta)$. In Figure 3, we plot the specific intensity $I_\nu(\theta)$ against the angle θ . As mentioned in Section II, the diffusion model is spherically symmetric. In both panels, we present the specific intensity for 1 TeV DM particles annihilating into the $b\bar{b}$ channel. The left panel enables a straightforward comparison of the diffused emission at different frequencies that either SKA1-LOW (150 and 350 MHz) or SKA1-MID (350, 3050 and 14000 MHz) will cover. For high frequencies the angular extension of the emission is confined in a small region while the signal at lower frequencies reaches larger angles. Considering this fact, even though the highest intensity lies inside the core of Draco, estimated as ~ 0.067 deg [50], a large proportion of the signal extends further in radius. Nonetheless, the signal follows the expected peak at the centre given by the DM density profile smoothed by the diffusion. In the right panel we also show the specific intensity at 350 MHz (which establishes the limit between SKA1-LOW and SKA1-MID) with and without spatial diffusion. Therein, it is possible to observe that neglecting diffusion results in a signal concentrated at the center of Draco, since in this case the e^+/e^- number density follows the DM density profile strictly. On the other hand, it is also worth noting that in either case (with and without diffusion) the profile of the radio signal would have a spatial dependence if we consider a spatially-dependent magnetic field. Here, this effect is assumed to be negligible due to the small radii considered in this work. The right panel of Figure 3 shows the angular resolution of SKA1 with respect to the extension of the source. Once the diffusion is considered, the radio emission extends further in distances, decreases slightly with the angle θ . In fact, we have seen - in the left panel of Figure 3 - that whenever diffusion is considered, most of the signal does not come from the center and hence the source cannot be thought of as being point-like. In this regard, we conclude that both SKA1-LOW and SKA1-MID can resolve part of the structure of the emission for Draco assuming an angular resolution $\theta_{\text{res}} \sim 0.001$ deg for SKA1-LOW and $\sim 2.5 \cdot 10^{-4}$ deg for SKA1-MID at 350 MHz.

The specific intensity $I_\nu(\theta)$ and the high resolution angle typical of radio telescope, gives information about the spatial distribution of the radio emission detected in the target - if any. In the case of no detection of any signal, we are more interested in the sensitivity of the instrument and the flux density S_ν : by integrating $I_\nu(\theta)$ over the solid angle Ω according to Eq. (13), we obtain the radio flux density S_ν expected by TeV DM candidates annihilating into a specific channel and we can set con-

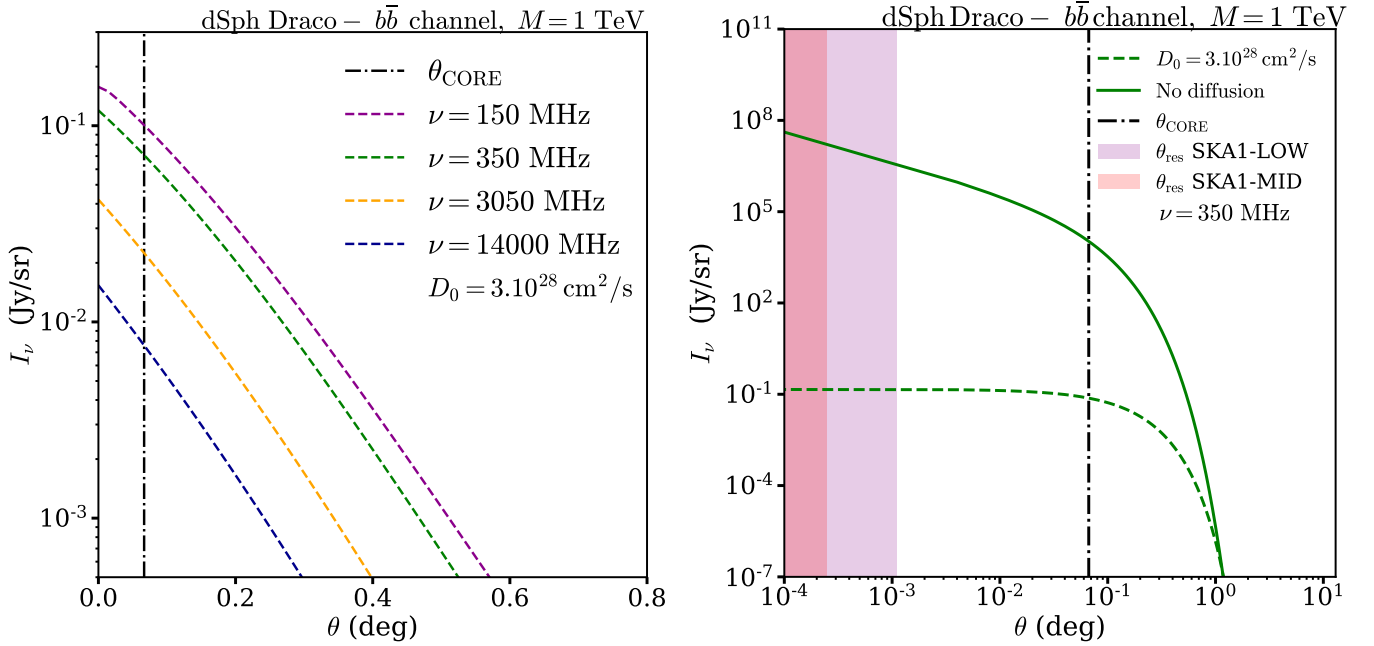


FIG. 3: *Left panel:* specific intensity of the signal $I_\nu(\theta)$ at different frequencies for a $M = 1$ TeV DM model annihilating into $b\bar{b}$ channel. The vertical dash-dotted black line, represents the core radius of Draco. Obviously the emission exceeds this limit. *Right panel:* the same specific intensity ($\nu = 350$ MHz, $M = 1$ TeV) for $b\bar{b}$ channel for small values of θ . Purple and red bands show the resolution, θ_{res} , of SKA1-LOW and SKA1-MID respectively for that frequency.

straints on the DM mass and annihilation cross section.

First, we check the agreement of our results with previous studies and we plot in the upper-left panel of Figure 4 the densities S_ν for two sub-TeV DM masses annihilating into $b\bar{b}$ channel, using the benchmark thermally averaged cross section value $\langle\sigma v\rangle = 3 \cdot 10^{-26} \text{ cm}^3/\text{s}$. Dashed lines correspond to the flux density integrated over the solid angle subtended by Draco, Ω_{DRACO} , and solid lines represent the emission integrated over the SKA angle, $\Omega_{\text{SKA}}(\lambda)$, defined in Section II. In more detail, given a certain baseline D , the angle of the radio detector increases with the wavelength, in other words, the integration beam is smaller for higher frequencies. Due to the strategy of this analysis, the loss of the signal at high frequencies is clear in the four panels of Figure 4. At this stage, let us emphasise that the flux density shows a steepness at lower frequencies, implying that SKA1-LOW (blue region) will be more competitive features in order to detect DM candidates of lower masses. As the DM mass increases, (see e.g. the DM candidates with $M = 1$ TeV and $M = 10$ TeV in the upper-right panel for the $t\bar{t}$ channel) the slope is less pronounced and SKA1-MID (yellow region) will be more competitive in order to set constraints on the DM candidate, due to the slightly better sensitivity. Therein, dotted-dashed lines of different colours hold for different exposition times: in particular cyan (10h), magenta (100h) and blue (1000h). This change in the slope occurs because heavy DM mass enables e^+e^- to reach higher energies and thus the frequency of the peak, which is proportional to the kinetic

energy E according to Eq. (9), is shifted to higher frequencies. Finally, In the lower-left and lower-right panels in Figure 4, we show the SKA detectability to TeV-DM annihilating into W^+W^- and $\tau^+\tau^-$ channels, respectively. TeV DM annihilating in the leptonic channel, i.e. $\tau^+\tau^-$ seems to be the most disfavored scenario for radio detection. In fact, according to the S_{min} limit as given by Eq. (14), lower-right panel shows that masses of 10 TeV remain inaccessible even if the integration time τ is increased of one order of magnitude. Instead, DM particles annihilating in the $t\bar{t}$ and W^+W^- channels, are more favored to be detected by SKA1 - e.g. radio signal from 1 TeV DM particles could be detected with 10 hours of data-taking. Nonetheless, for DM masses around 10 TeV, 1000 hours would be necessary.

In Figure 5 we show the constraints on the averaged annihilation cross section $\langle\sigma v\rangle$ vs the DM mass M for model-independent DM candidates annihilating into $b\bar{b}$ (dotted-dashed line), $\tau^+\tau^-$ (dotted line) and W^+W^- (full line) channels. As previously stressed, SKA1-MID (orange lines) will be slightly more competitive than SKA1-LOW to constrain DM candidates with masses heavier than 1 TeV.

B. Black-hole effect in annihilating DM signals

Generally speaking, several aspects on both the astrophysical and particle physics side could generate some boost in the secondary fluxes produced by the annihila-

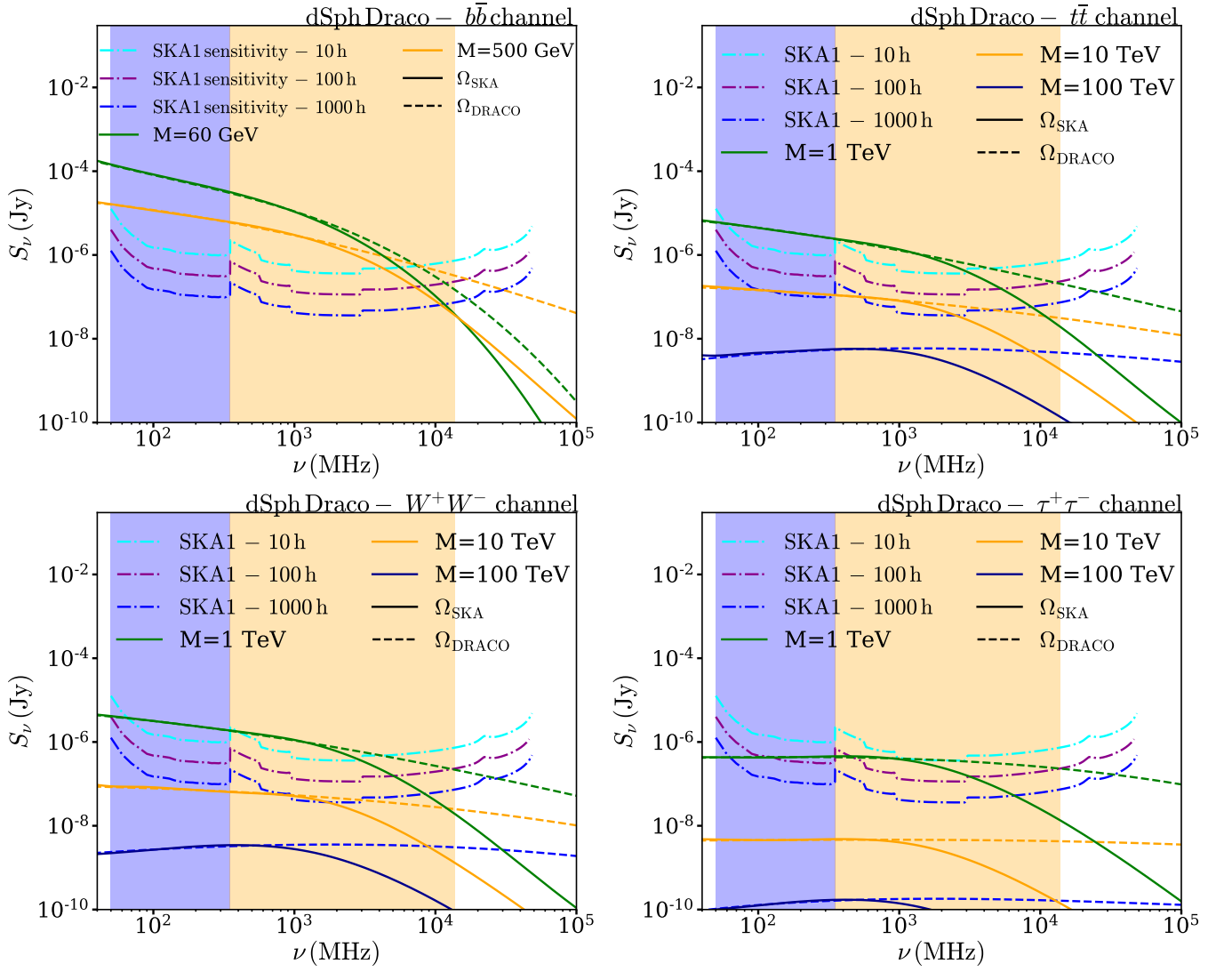


FIG. 4: Flux density radio-emission S_ν for several annihilation channels with the canonical thermally averaged cross-section of $3 \cdot 10^{-26} \text{ cm}^3/\text{s}$ and $\beta_j = 1$. Color bands correspond to the energy (frequency) range covered by SKA1-LOW (blue) and SKA1-MID (orange), respectively. Dash-dotted lines represent SKA1 sensitivity for different integration times τ , 10, 100 and 1000 hours, and have been obtained following [48]. Solid lines represent the flux density of radiation integrated over a solid angle $\Omega_{\text{SKA}}(\lambda)$ while dashed lines correspond to the solid angle Ω_{DRACO} . *Upper-left panel:* Sub-TeV-DM annihilating into $b\bar{b}$ channel with masses of 60 GeV and 500 GeV according to [49]. *Upper-right and lower-left/right panels:* Flux density of radiation for DM annihilating into $t\bar{t}$, W^+W^- and $\tau^+\tau^-$ channels. The first two scenarios would be detectable for masses below 10 TeV, while even smaller DM masses would be required to be detected through the $\tau^+\tau^-$ channel. Also, for these three panels lighter DM candidates appear to be better detected with SKA1-LOW, given the fact the flux density is higher at low frequencies. For heavier DM masses, the flux density turns into an almost-flat straight line provided the integration is performed over Ω_{DRACO} .

tion of DM particles. In particular, sub-clumps in DM halos [52], DM-spike associated to a Black Hole (BH) [53] and Sommerfeld enhancement [54, 55] have been widely considered in several studies devoted to DM indirect searches. In fact, DM sub-clumps in galactic satellites could enhance the flux of a factor 2 – 3, in both NFW and Burkert DM density distribution profile [52]. Nonetheless, under the assumption that subhalos and sub-subhalos are tidally stripped some authors estimate

a smaller multiplicative factor, ~ 1.3 (if one assumes $M_{\text{vir}} = 7 \cdot 10^7 M_\odot$ [52]) times the smooth halo contribution [56].

In this Section, we will show that the presence of a BH in Draco would result in a radio emission enhancement by several orders of magnitude. The possibility to have an intermediate-mass BH has been considered in previous work [15, 53].

Authors in [57] studied the case where a BH grows

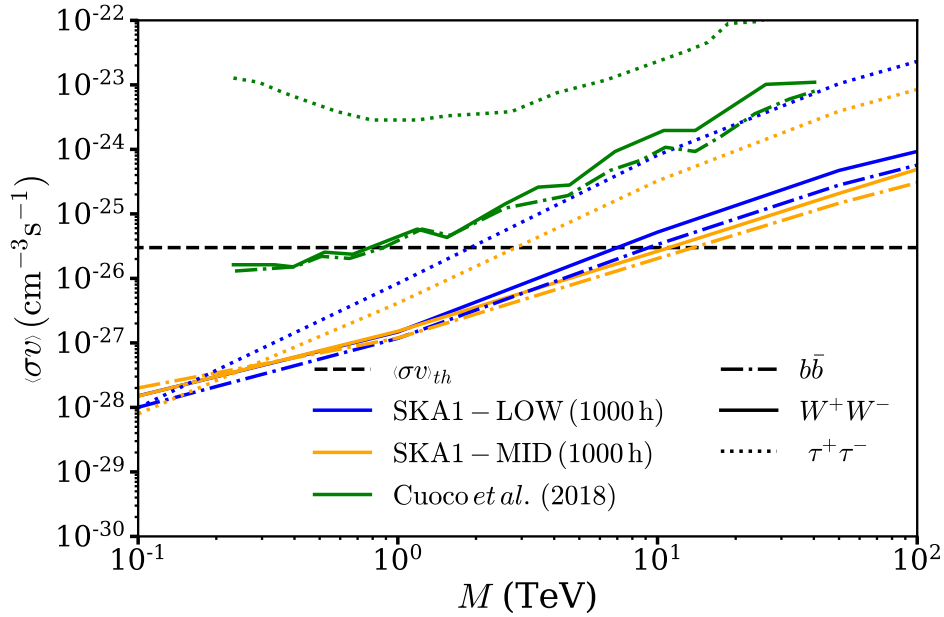


FIG. 5: Sensitivity constraints on the DM particle cross-section for model-independent DM annihilating into $b\bar{b}$, $\tau^+\tau^-$ and W^+W^- channels with SKA1. Horizontal dashed black line represents the cross-section limit $\langle\sigma v\rangle_{th} = 3 \cdot 10^{-26} \text{ cm}^3/\text{s}$ for thermal relics. The solid angle considered to set this map is $\Omega_{\text{SKA}}(\lambda)$ with a minimal baseline of 30 m. The lines in blue would be detected within 1σ by SKA1-LOW while the lines in orange would be detected by SKA1-MID, after 1000 hours of integration time. For comparison, we plot upper limits from cosmic-ray antiproton data (green lines) [51]. For example, the sensitivity constraint for the W^+W^- channel lies close to $M = 7 \text{ TeV}$ for SKA1-LOW and $M = 10 \text{ TeV}$ for SKA1-MID.

adiabatically and thus, the inner part of the DM profile $\rho(r) \sim r^{-\gamma}$ is adiabatically contracted into a final profile $\rho(r) \sim r^{-\gamma_{sp}}$, with $\gamma_{sp} > \gamma$. Consequently, the modified DM density profile $\rho_{\text{DM+BH}}(r)$ in the presence of a BH becomes

$$\rho_{\text{DM+BH}}(r) = \begin{cases} \frac{M}{\langle\sigma v\rangle(t-t_f)} & \text{if } r < r_{cut} \\ \rho_{\text{DM}}(r_{sp}) \left(\frac{r}{r_{sp}}\right)^{-\gamma_{sp}} & \text{if } r_{cut} \leq r < r_{sp} \\ \rho_{\text{DM}}(r) & \text{if } r \geq r_{sp}, \end{cases} \quad (16)$$

where $\rho_{\text{DM}}(r)$ is the standard DM density profile (NFW for us) without a BH. As seen in Eq. (16), the BH effect turns into a spike in the DM profile. In the region $r < r_{cut}$, a plateau $\frac{M}{\langle\sigma v\rangle(t-t_f)}$ exists in the DM density distribution due to a more efficient DM annihilation rate. In this expression, M is the mass of DM particle and $(t - t_f)$ holds the BH age, taken as 10^{10} yr for Draco. The transition between the aforementioned upper limit and the density in the region where the BH has no influence ($r \geq r_{sp}$) is gradually modulated by a power law with exponent $\gamma_{sp} = (9 - 2\gamma)/(4 - \gamma)$. In the following we will consider a BH mass of $10^3 M$ according to [58, 59]; BH masses bigger than $10^7 M$ are dynamically excluded for Draco [15]. A full discussion on how the presence of a BH in Draco would affect the multi-wavelength analysis can be found in [15].

In Figure 6 left panel, we show the specific intensity for a model-independent DM candidate of $M = 1 \text{ TeV}$ that annihilates into $b\bar{b}$ channel. The enhancement of

the signal due to the presence of a BH of $10^3 M$ in the centre of Draco appears clearly also with strong diffusion, although higher values of the diffusion coefficient would reduce the enhancement in the flux of several orders of magnitude.

For outer regions, the specific intensity for both cases (with and without BH) tends to the same limit. Regarding the flux density, in Figure 6 right panel, we study the emission spectra for a model-independent DM candidate with the maximum value of masses considered in this study - i.e. $M = 100 \text{ TeV}$ - annihilating into W^+W^- channel. Even considering 1000 hours, SKA1 would not be able to detect such a DM mass. However, for the case of a BH mass $10^3 M$, would be detectable with only 10 hours of data-taking. We conclude that the presence of a central BH would enhance the synchrotron radio signal significantly without any qualitative differences in the emission spectra, as showed in the right panel of Figure 6.

C. Branons and extra-dimensions

In this Section, we will consider an extra-dimensional model for TeV DM candidates. Roughly speaking, brane-world scenarios address the hierarchy problem in Physics by suggesting that our Universe is a $(3 + 1)$ -dimensional brane, where the SM fields propagate. Such a brane is embedded in a higher extra-dimensional compact space

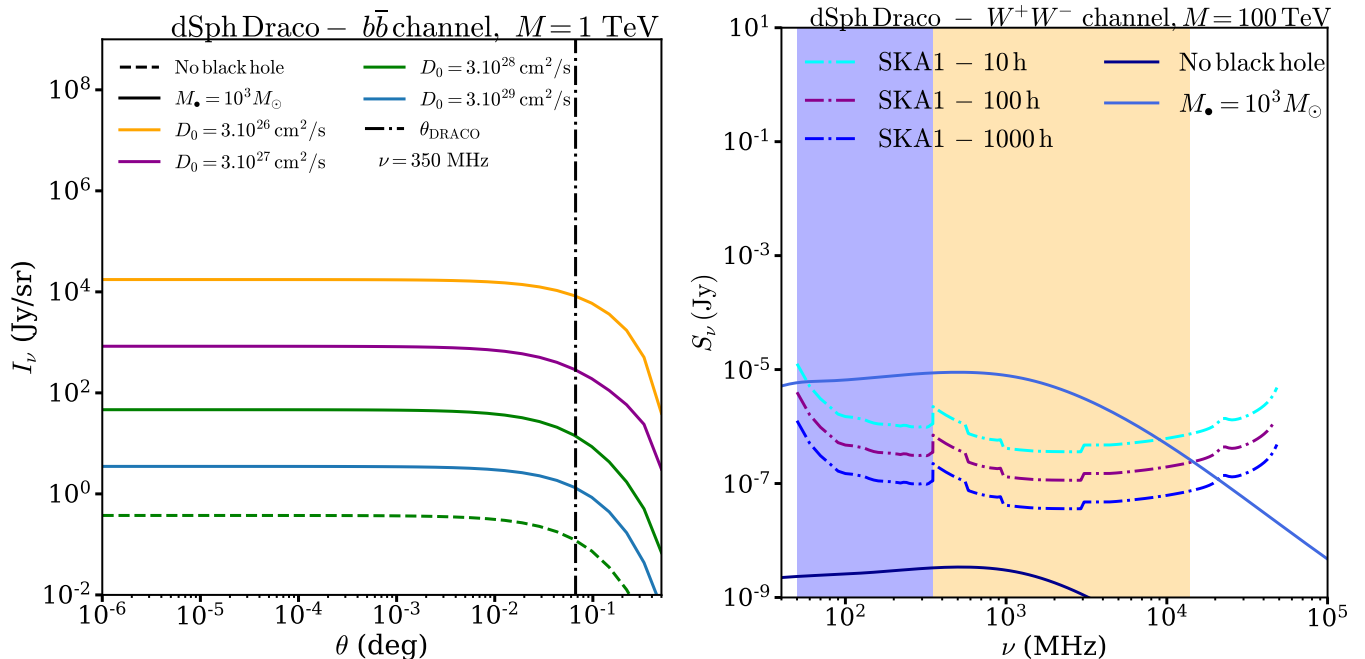


FIG. 6: *Left panel:* Specific intensity at $\nu = 350$ MHz for a $M = 1$ TeV DM candidate, both without and with a BH of $M_\bullet = 10^3 M_\odot$. For the latter case, different diffusion coefficients have been considered. The canonical thermally-averaged cross-section $3 \cdot 10^{-26}$ cm²/s is considered. As can be seen the emission including a BH exceeds the core of Draco ($\theta_{\text{DRACO}} \sim 0.067$ deg). *Right panel:* Effect in the flux density when a BH of $M_\bullet = 10^3 M_\odot$ in the centre of Draco is included. DM mass $M = 100$ TeV and annihilation happens 100% in the W^+W^- channel. As observed there, the signal from TeV DM candidates which, in principle could not be detected by SKA1, would be boosted to SKA1-detectable regions by the inclusion of such a BH, rendering the detection of TeV DM feasible, even for short SKA1 integration times. As in Figure 4, colour bands correspond to the energy range covered by SKA1-LOW (blue) and SKA1-MID (orange) respectively. Dash-dotted lines represent SKA1 sensitivity for different integration times τ of 10, 100 and 1000 hours.

- the bulk - that hosts the propagation of gravity. Thus, brane-world theories are defined through the manifold $\mathcal{M}_D = \mathcal{M}_{1+3} \times B$, being \mathcal{M}_{1+3} the brane four-dimensional space-time embedded in a D -dimensional bulk, both of them characterised by their respective metric tensors, $\tilde{g}_{\mu\nu}$ and g'_{mn} . The global space-time of such a manifold can be represented by

$$ds^2 = \tilde{g}_{\mu\nu}(x) W(y) dx^\mu dx^\nu - g'_{mn}(y) dy^m dy^n, \quad (17)$$

where $x^{\nu(\mu)}$ and $y^{m(n)}$, with $\nu, \mu = 0, 1, 2, 3$ and $m, n = 4, 5, 6, \dots, D-1$, denote the coordinates for the four-dimensional brane and the compact extra-dimensional space respectively. Here, $W(y)$ is the warp factor along the extra-dimensions. In the case where $W(y) \neq 1$, a curvature is produced that explicitly breaks the isometry of the brane - that is considered as gauge symmetry - and the brane fluctuation can be parametrised by a massive (M) pseudo-Goldstone field, π^α , dubbed branon. In the range of low tension ($f \gtrsim M$) the branon dynamic is given by the Nambu-Goto action added to the usual SM action, associated with the following Lagrangian [60–65];

$$\begin{aligned} \mathcal{L}_{Br} = & \frac{1}{2} g^{\mu\nu} \partial_\mu \pi^\alpha \partial_\nu \pi^\alpha - \frac{1}{2} M^2 \pi^\alpha \pi^\alpha \\ & + \frac{1}{8f^4} (4\partial_\mu \pi^\alpha \partial_\nu \pi^\alpha - M^2 \pi^\alpha \pi^\alpha g_{\mu\nu}) T_{SM}^{\mu\nu}. \end{aligned} \quad (18)$$

As Eq. (18) shows, the coupling between branons and SM particles is highly suppressed by a factor f^{-4} . Also, the brane Lagrangian (18) conserves parity and terms with odd number of branons are not allowed, hence, branons are stable. Being branons weakly interacting, massive and stable, they are natural candidates for DM [30, 66–69]. Moreover, branons have the possibility of annihilating into SM particles, whose probability of annihilation is expressed by the branching ratio and depends on the branon mass M and the tension of the brane f [70].

The branons parameter space (f, M) has been studied through different methods in previous works. For instance, collider detections by the ILC, LHC or CLIC have been taken into account [64, 65, 71–74]. Astrophysical and cosmological bounds for brane-world theories were obtained in [30, 66–69]. Other constraints are obtained in previous studies for gamma-ray detectors, e.g. EGRET, FERMI and MAGIC [75, 76] and by studying the positrons flux recently detected by AMS-02 [77]. Here, we focus on the annihilation of TeV branons producing e^+e^- as a final state. For this range of mass, e^+e^- are mainly produced via a combination of W^+W^- and ZZ gauge bosons and $t\bar{t}$ quark channel, due to the branon branching ratios [78]. In the left panel of Figure 7 we show the synchrotron radio emission pro-

duced by the annihilation of thermal branons, i.e. with $\langle\sigma v\rangle = 3 \cdot 10^{-26} \text{cm}^3/\text{s}$. Without any boost, the SKA1 detection of thermal branons for 1000 hours of integration time becomes feasible for masses smaller than 6 TeV. Thus, only boosted radio signals could be detected for thermal branon with mass $M > 6$ TeV (Right panel Figure 7, dashed black line).

Finally, we set constraints on the (f, M) parameter space of extra-dimensional brane-world theories. In fact, when cosmological and astrophysical limits are imposed on brane-world models, i.e., the thermally averaged cross section is fixed, the tension f becomes a function of the M [79], so that the mass of the DM particle remains as the only free parameter of the model. In the right panel of Figure 7 we show the constraints on the (f, M) parameter space that could be obtained with the SKA1 telescope. There, the dashed black line represents the curve $f(M)$ associated to the thermal relic with $\langle\sigma v\rangle_{th} = 3 \cdot 10^{-26} \text{cm}^3/\text{s}$. The region in red would be detectable by SKA1 without any boost. This means that SKA1 could detect thermal branons with masses below 10 TeV and tensions $f < 10$ TeV. Blue region in Figure 7 right panel represents the detectable parameter space considering a BH mass of $10^3 M_\odot$. Concluding, we consider two branon candidates: 1) thermal branon ($f = 27.5$ TeV, $M = 50.6$ TeV) that well fits the gamma-ray cut-off observed by HESS at the Galactic Centre with $\langle\sigma v\rangle = 1.14 \cdot 10^{-26} \text{cm}^3/\text{s}$ (yellow star in Figure 7, right panel) [75]; 2) a non-thermal branon ($f = 4.99$ TeV, $M = 38.1$ TeV) with averaged cross section of $\langle\sigma v\rangle = 1.76 \cdot 10^{-21} \text{cm}^3/\text{s}$ fitting AMS-02 positron fraction excess [77] (pink star in Figure 7, right panel). Although some works justified such high boost [80], it is unlikely that the branon models with such parameters provide the correct relic density within the standard freeze-out mechanism.

V. MULTIWAVELENGTH TEV DM

As thoroughly discussed in the previous sections, although SKA1 represents one of the most promising telescopes for radio astronomy and thus for multi-wavelength DM searches, the peak of synchrotron radio emission from TeV DM does not lie on the radio frequencies. In Figure 8 we show how the higher the DM mass, the more the synchrotron emission peak is displaced to frequencies beyond radio, while the amplitude of the emission decreases with the mass. In such a figure, one can see how the peak of emission for DM masses of 1, 10, and 100 TeV lie on frequencies around 10^{12} , 10^{14} and 10^{16} Hz respectively, quite away from radio frequencies and up to X-rays. However, in terms of sensitivity, SKA1 still remains as one of the most competitive detectors according to Figure 8. In this sense, prospective boosts due to a BH-induced DM-spike, could be important to detect synchrotron signatures beyond the radio frequencies with the current generation of experiments, such as ALMA, JWST and Chandra.

Concerning radio frequencies, we have mentioned in the introduction GBT, whose frequency band (67-115 GHz) is suitable to set constraints on TeV DM candidates with masses slightly heavier than what we can study with SKA, yet its sensitivity does not reach the detectability threshold for TeV DM candidates. Among the others, the FAST and VLA telescopes should be considered: with their present designs, both of them are suitable for detection of DM masses lighter than 10 TeV. However, the incorporation of new technology in both detectors is expected to improve their sensitivities and allow us to eventually detect heavier DM [81]. Finally, at low radio frequencies, LOFAR targets a frequency band ranging from 10 to 50 MHz (Figure 8 in yellow) not achievable by other radio telescopes. Given the flux νS_ν dependence with the DM mass, we observe that LOFAR would be able to detect only tens GeV DM candidates.

VI. CONCLUSIONS

In this work, we predict the prospective constraints we will be able to set on TeV DM candidates via the observation of the Draco dSph galaxy in radio frequencies with SKA.

In the framework of radio telescopes, the specific intensity provides the angular distribution of the radio emission along the size of the source, while the flux density, refers to the integrated flux over either the angular size of the source or the beam selected for the analysis, as discussed in the text. In this sense, we can set constraints on a TeV DM candidate by studying the sensitivity of SKA with respect to the flux density expected by the annihilation of TeV DM particle in the selected source.

As shown in Figures 1 and 2, the crucial role that magnetic fields play in this kind of analyses should not be dismissed. For instance, the flux density times frequency for a 100 GeV DM candidate annihilating into $b\bar{b}$ channel provides a value of $7.02 \cdot 10^{-20} \text{erg cm}^{-2} \text{s}^{-1}$ at $6 \cdot 10^9$ Hz when a magnetic field of $1 \mu\text{G}$ is considered while, for the same frequency, the value becomes $2.42 \cdot 10^{-18} \text{erg cm}^{-2} \text{s}^{-1}$ if $B = 5 \mu\text{G}$. Thus an increment of just $4 \mu\text{G}$ for the Draco magnetic field would enhance the radio signal around two orders of magnitude. In this regard, throughout our work, we used a conservative value of $1 \mu\text{G}$ for the magnetic field. We also show how the uncertainty related to the estimation of the diffusion coefficient affects both the intensity (Figure 2) and the angular extension (Figure 1) of the radio emission.

In Figure 4, we have compared the sensitivity of SKA with the synchrotron radio emission expected by the annihilation of model-independent thermal DM particles. We have concluded that SKA1-LOW optimizes the detection of sub-TeV DM, while the

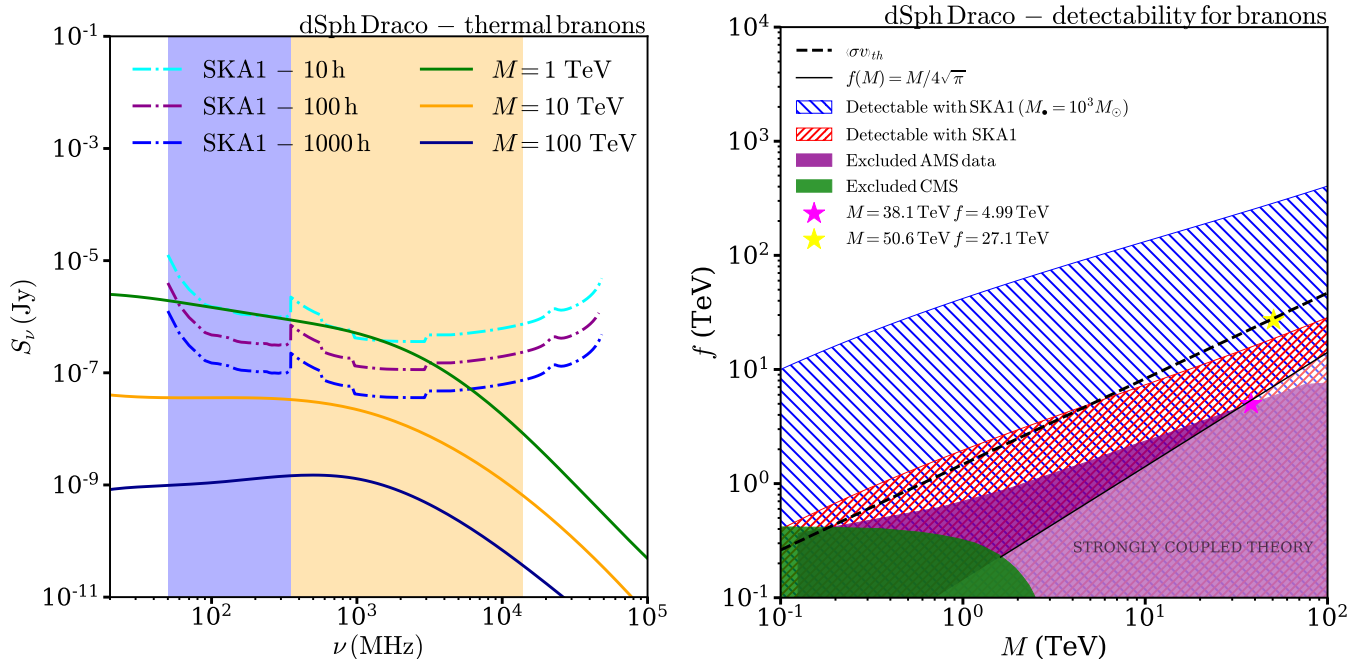


FIG. 7: *Left panel:* Flux density of radiation S_ν over $\Omega_{\text{SKA}}(\lambda)$ for freeze-out thermal branons [30, 79]. For illustrative purposes we considered one extra-dimension ($D = 5$). *Right panel:* Detectability of branons from Draco with SKA1 on the (M, f) -parameter space after 1000-hours of integration time. The solid-angle $\Omega_{\text{SKA}}(\lambda)$ has been considered to set this map with a minimal baseline of 30-m. The dashed black line represents the curve $f(M)$ for a thermal relic with $\langle\sigma v\rangle_{\text{th}} = 3 \cdot 10^{-26} \text{ cm}^3/\text{s}$. Above such a line $\langle\sigma v\rangle < \langle\sigma v\rangle_{\text{th}}$, i.e. branons produced by the benchmark freeze-out mechanism would be excluded. In other words, such a region represents the area in which branons would be overproduced, exceeding the cosmological parameters expected by the cosmological standard model ΛCDM . The region below that line represents the parameter space region where $\langle\sigma v\rangle > \langle\sigma v\rangle_{\text{th}}$. The region in red could be excluded by future observation of Draco with SKA1 (this work). In more details, SKA1 could be able to exclude branon masses up to ~ 6 -TeV, while heavier thermal branon with masses up to 100-TeV could not be constrained by this kind of observation. On the other hand, if the Draco dSph hosts a BH of $10^3 M_\odot$, the most part of the parameter space would be excluded. The region in green represents the constraints obtained by CMS to the branons model [74], that are the tightest constraint obtained by colliders so far. The purple region is excluded by the analysis of AMS- e^+/e^- data [77]. The shaded white region below the full black line, shows the strongly coupled region, i.e. the area in which our exclusion limits could change due to the validity of the Effective Field Theory. In fact, for that region of the parameter space higher loop corrections become important to branon phenomenology with respect to the tree-level contribution [73]. Finally, the branon-DM candidates $M = 50.6$ -TeV and tension $f = 27.1$ -TeV (yellow star), and the candidate $M = 38.1$ -TeV and tension $f = 4.99$ -TeV (magenta star) have been depicted.

emission from heavier DM particles would be better detected by SKA1-MID. After 1000 hours, SKA1 would make possible to detect DM candidates heavier than 10 TeV, provided DM annihilates mainly via either $t\bar{t}$ or W^+W^- channels, while for DM annihilating via $\tau\bar{\tau}$ channel, only masses below 10 TeV would be detectable. In particular, in Figure 5 we set sensitivity constraints on the DM annihilation cross section and mass for model-independent DM candidates. We have also considered the case in which an intermediate-mass BH would be present in Draco, and we present the results of this study in Figure 6. In this case, the flux density would be enhanced by more than three orders of magnitude, rendering very heavy DM candidates detectable by SKA1. In particular, 100 TeV DM would be detectable within the 10-hours of data-taking.

Finally, we consider extra-dimensional brane-world

theories, i.e. branons as potential TeV WIMPs candidates. In the left panel of Figure 7 we show the flux density expected from branon DM candidate for three different masses we compare it with the sensitivity of the SKA telescope with three different observation time. We found that similar to the model-independent case, the SKA could constrain branon DM particles with masses less than 10 TeV and without any enhancement factor. On the other hand, in the right panel of Figure 7 we set constraints on the parameter space of branon candidates, i.e. the tension of the brane f and the mass M of the branon. In this plot, we show two branon DM candidates able to explain either the gamma rays cut-off detected by the HESS telescope (yellow star) or the AMS-02 excess in positron data (magenta star). This plot also shows the effect of a DM spike on constraining the mentioned parameter space.

Concluding, we have discussed the multi-wavelength

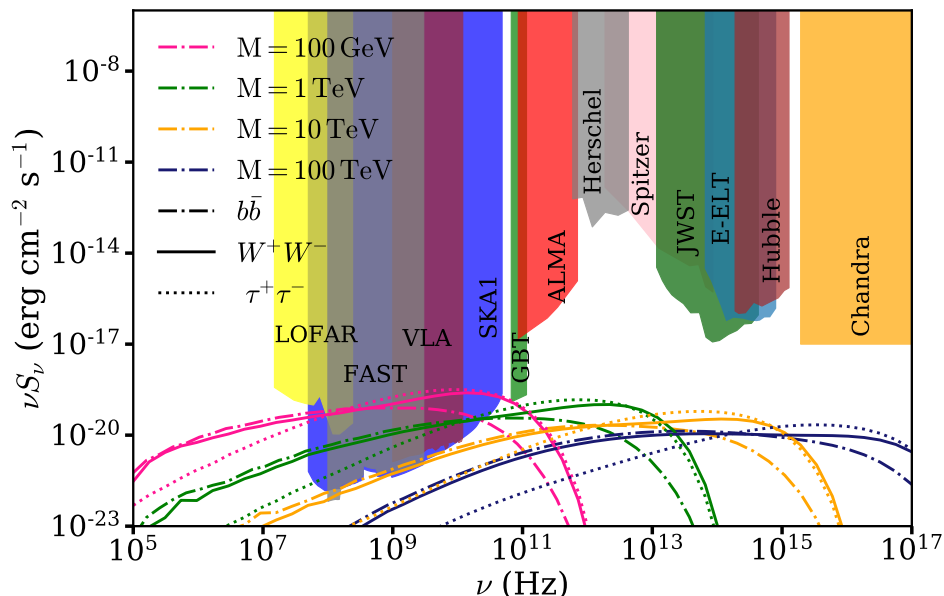


FIG.-8:- Flux-density- S_ν over Ω_{DRACO} as given in Eq. (13) times frequency ν for a Draco-like dSph in the range of frequencies $10^5 - 10^{17}$ Hz as produced by e^+e^- synchrotron emission for different DM masses and annihilation channels. Colour bands represent regions of detectability for different detectors: SKA1 [48], FAST [12], VLA [12], LOFAR [82], GBT [12], ALMA [83], Herschel [83], Spitzer [83], JWST [84], E-ELT [85], Hubble [83] and Chandra [86] on a large range of frequencies. Whereas GeV-DM seems suitable to be detected in radio-frequencies, TeV-DM would be better detected at higher-frequencies. Even though SKA1 exhibits a competitive sensitivity to measure DM indirect signals up to 10-TeV (yellow-lines), for heavier TeV-DM, the maximum of emission shifts to frequencies higher than the SKA1-range. Targets with a radio-signal boost mechanism could improve the competitiveness of these detectors.

approach as a complementary strategy to detect TeV DM candidates. Although the electromagnetic radiation - emitted by secondary products of TeV DM annihilation events via synchrotron emission - cover frequencies up to the X-ray band, the current generation of detectors have no competitive sensitivity in order to set constraints on this TeV DM candidate, being SKA the more promising detector in this sense so far. The first SKA1 operations are expected to start in 2020 and subsequently, with the addition of new technology, the progression to SKA2 will follow gradually [12], we expect SKA detectability regions to become even more competitive in the pertinent range of frequencies. In this regard, we shall expect an improvement of a factor 10 improvement in the detection of radio signal (with respect to the one computed in this work) is expected whenever the SKA2 project will be fully operational.

Authors' note: A preprint [87] including a complementary model-independent study was submitted to arXiv simultaneously to our communication by an independent group of authors. Unlike specific multi-TeV DM candidates are considered in each preprint.

Acknowledgments

This work was partly supported by the projects FIS2014-52837-P (Spanish MINECO) and FIS2016-78859-P (AEI / FEDER, UE). AdlCD acknowledges financial support from projects FPA2014-53375-C2-1-P Spanish Ministry of Economy and Science, CA15117 CANTATA and CA16104 COST Actions EU Framework Programme Horizon 2020, CSIC I-LINK1019 Project, Spanish Ministry of Economy and Science, University of Cape Town Launching Grants Programme and National Research Foundation grants 99077 2016-2018 (Ref. No. CSUR150628121624), 110966 Ref. No. BS1705-09230233 and the NRF Incentive Funding for Rated Researchers, Ref. No. IFR170131220846. AdlCD would like to thank the Abdus Salam International Centre for Theoretical Physics (ICTP, Trieste) for its hospitality in the latest stages of the manuscript. VG's contribution to this work has been supported by Juan de la Cierva-Formación FJCI-2016-29213 grant, the Spanish Agencia Estatal de Investigación through the grants FPA2015-65929-P (MINECO/FEDER, UE) and IFT Centro de Excelencia Severo Ochoa SEV-2016-0597, INFN project QGSKY, the Agencia Estatal de Investigación (AEI) and partially by the H2020 CSA Twinning project No.692194 ORBI-T-WINNINGO. VG thanks S. Camera, D. Gaggero, P. Ullio and the DAMASCO group for useful discussions and

also acknowledges the support of the Spanish Red Consolidator MultiDark FPA2017-90566-REDC. MMI would like to thank the SKA Pathfinder HI Survey Coordination Committee and the FAST-SKA Pathfinders Synergies meeting organising committee, specially to C. Carignan for its hospitality in first stages of the manuscript.

MMI thanks G. Beck, S. Blyth, J. Delhaize, M. Regis, H. Villarubia Rojo and S. White for useful discussions and acknowledges financial support from the University of Cape Town Doctoral Fellowships and the National Astrophysics and Space Science Programme (NASSP).

-
- [1] D. Clowe, A. Gonzalez, and M. Markevitch. Weak-lensing mass reconstruction of the interacting cluster 1e 0657–558: Direct evidence for the existence of dark matter. *The Astrophysical Journal*, 604(2):596, 2004.
 - [2] D. Clowe, M. Bradač, A. Gonzalez, M. Markevitch, S. W. Randall, C. Jones, and D. Zaritsky. A direct empirical proof of the existence of dark matter. *The Astrophysical Journal Letters*, 648(2):L109, 2006.
 - [3] V. C. Rubin and W. K. Ford Jr. Rotation of the andromeda nebula from a spectroscopic survey of emission regions. *The Astrophysical Journal*, 159:379, 1970.
 - [4] V. C. Rubin, W. K. Ford Jr, and N. Thonnard. Rotational properties of 21 sc galaxies with a large range of luminosities and radii, from ngc 4605/r=4kpc/ to ugc 2885/r=122 kpc. *The Astrophysical Journal*, 238:471–487, 1980.
 - [5] R. Massey, T. Kitching, and J. Richard. The dark matter of gravitational lensing. *Reports on Progress in Physics*, 73(8):086901, 2010.
 - [6] L. Anderson, E. Aubourg, S. Bailey, F. Beutler, V. Bhardwaj, M. Blanton, A. S. Bolton, J. Brinkmann, J. R. Brownstein, A. Burden, et al. The clustering of galaxies in the sdss-iii baryon oscillation spectroscopic survey: baryon acoustic oscillations in the data releases 10 and 11 galaxy samples. *Monthly Notices of the Royal Astronomical Society*, 441(1):24–62, 2014.
 - [7] F. Zwicky. Die rotverschiebung von extragalaktischen nebeln. *Helvetica Physica Acta*, 6:110–127, 1933.
 - [8] P. A. Ade, N. Aghanim, C. Armitage-Caplan, M. Arnaud, M. Ashdown, F. Atrio-Barandela, J. Aumont, C. Baccigalupi, Anthony J. Banday, R. B. Barreiro, et al. Planck 2013 results. xvi. cosmological parameters. *Astronomy & Astrophysics*, 571:A16, 2014.
 - [9] P. A. Ade, N. Aghanim, M. Arnaud, M. Ashdown, J. Aumont, C. Baccigalupi, A. J. Banday, R. B. Barreiro, J. G. Bartlett, N. Bartolo, et al. Planck 2015 results. xiii. cosmological parameters. *Astronomy & Astrophysics*, 594:A13, 2016.
 - [10] L. Bergstrom. Nonbaryonic dark matter: Observational evidence and detection methods. *Rept. Prog. Phys.*, 63:793, 2000. doi: 10.1088/0034-4885/63/5/2r3.
 - [11] G. Bertone, D. Hooper, and J. Silk. Particle dark matter: Evidence, candidates and constraints. *Phys. Rept.*, 405:279–390, 2005. doi: 10.1016/j.physrep.2004.08.031.
 - [12] P. Dewdney, W. Turner, R. Millenaar, R. McCool, J. Lazio, and T. Cornwell. Ska1 system baseline design. *Document number SKA-TEL-SKO-DD-001 Revision*, 1(1), 2013.
 - [13] K. Spekkens, B. S. Mason, J. E. Aguirre, and Bang Nhan. A Deep Search for Extended Radio-Continuum Emission From Dwarf Spheroidal Galaxies: Implications for Particle Dark Matter. *Astrophys. J.*, 773:61, 2013. doi: 10.1088/0004-637X/773/1/61.
 - [14] A. Natarajan, J. E. Aguirre, K. Spekkens, and B. S. Mason. Green Bank Telescope Constraints on Dark Matter Annihilation in Segue I. 2015.
 - [15] S. Colafrancesco, S. Profumo, and P. Ullio. Detecting dark matter WIMPs in the Draco dwarf: A multi-wavelength perspective. *Phys. Rev.*, D75:023513, 2007. doi: 10.1103/PhysRevD.75.023513.
 - [16] A. McDaniel, T. Jeltima, S. Profumo, and E. Storm. Multiwavelength Analysis of Dark Matter Annihilation and RX-DMFIT. *JCAP*, 1709(09):027, 2017. doi: 10.1088/1475-7516/2017/09/027.
 - [17] S. Colafrancesco, S. Profumo, and P. Ullio. Multi-frequency analysis of neutralino dark matter annihilations in the Coma cluster. *Astron. Astrophys.*, 455:21, 2006. doi: 10.1051/0004-6361:20053887.
 - [18] J. Feng and H. Zhang. Dark Matter Search in Space: Combined Analysis of Cosmic Ray Antiproton-to-Proton Flux Ratio and Positron Flux Measured by AMS-02. *Astrophys. J.*, 858(2):116, 2018. doi: 10.3847/1538-4357/aabf87.
 - [19] H. Cheng, W. Huang, X. Huang, Ian Low, Yue-Lin Sming-Tsai, and Qiang Yuan. AMS-02 Positron Excess and Indirect Detection of Three-body Decaying Dark Matter. *JCAP*, 1703(03):041, 2017. doi: 10.1088/1475-7516/2017/03/041.
 - [20] E. Carquin, M. A. Diaz, G. A. Gomez-Vargas, Boris Panes, and Nicolas Viaux. Confronting recent AMS-02 positron fraction and Fermi-LAT extragalactic γ -ray background measurements with gravitino dark matter. *Phys. Dark Univ.*, 11:1–10, 2016. doi: 10.1016/j.dark.2015.10.002.
 - [21] T. Delahaye, R. Lineros, F. Donato, N. Fornengo, and P. Salati. Positrons from dark matter annihilation in the galactic halo: theoretical uncertainties. *Physical Review D*, 77(6):063527, 2008.
 - [22] L. Feng, R. Yang, H. He, T. Dong, Y. Fan, and J. Chang. AMS-02 positron excess: new bounds on dark matter models and hint for primary electron spectrum hardening. *Phys. Lett.*, B728:250–255, 2014. doi: 10.1016/j.physletb.2013.12.012.
 - [23] A. Ibarra, A. S. Ertorfer, and J. Silk. Dark matter annihilations and decays after the AMS-02 positron measurements. *Phys. Rev.*, D89(6):063539, 2014. doi: 10.1103/PhysRevD.89.063539.
 - [24] A. Kar, S. Mitra, B. Mukhopadhyaya, and Tirthankar Roy Choudhury. Can Square Kilometre Array phase 1 go much beyond the LHC in supersymmetry search? *Phys. Rev.*, D99(2):021302, 2019. doi: 10.1103/PhysRevD.99.021302.
 - [25] K. Belotsky, M. Khlopov, C. Kouvaris, and M. Laletin. Decaying Dark Atom constituents and cosmic positron excess. *Adv. High Energy Phys.*, 2014:214258, 2014. doi: 10.1155/2014/214258.

- [26] K. Belotsky, R. Budaev, A. Kirillov, and M. Laletin. Fermi-LAT kills dark matter interpretations of AMS-02 data. Or not? *JCAP*, 1701(01):021, 2017. doi: 10.1088/1475-7516/2017/01/021.
- [27] M. Cirelli and A. Strumia. Minimal Dark Matter: Model and results. *New J. Phys.*, 11:105005, 2009. doi: 10.1088/1367-2630/11/10/105005.
- [28] C. Garcia-Cely, A. Ibarra, A. S. Lamperstorfer, and M. H. G. Tytgat. Gamma-rays from Heavy Minimal Dark Matter. *JCAP*, 1510(10):058, 2015. doi: 10.1088/1475-7516/2015/10/058.
- [29] C. Chua and R. Hsieh. Study of Dirac fermionic dark matter. *Phys. Rev.*, D88(3):036011, 2013. doi: 10.1103/PhysRevD.88.036011.
- [30] J. A. R. Cembranos, A. Dobado, and A. L. Maroto. Brane world dark matter. *Phys. Rev. Lett.*, 90:241301, 2003. doi: 10.1103/PhysRevLett.90.241301.
- [31] M. Regis, L. Richter, S. Colafrancesco, M. Massardi, W. J. G. de Blok, S. Profumo, and N. Orford. Local Group dSph radio survey with ATCA—I: observations and background sources. *Mon. Not. Roy. Astron. Soc.*, 448(4):3731–3746, 2015. doi: 10.1093/mnras/stu2747.
- [32] A. W. Strong, I. V. Moskalenko, and V. S. Ptuskin. Cosmic-ray propagation and interactions in the Galaxy. *Ann. Rev. Nucl. Part. Sci.*, 57:285–327, 2007. doi: 10.1146/annurev.nucl.57.090506.123011.
- [33] Q. Yuan, S. Lin, K. Fang, and X. Bi. Propagation of cosmic rays in the AMS-02 era. *Phys. Rev.*, D95(8):083007, 2017. doi: 10.1103/PhysRevD.95.083007.
- [34] E. L. Lokas, G. A. Mamon, and F. Prada. Dark matter distribution in the Draco dwarf from velocity moments. *Mon. Not. Roy. Astron. Soc.*, 363:918, 2005. doi: 10.1111/j.1365-2966.2005.09497.x.
- [35] M. Cirelli, G. Corcella, A. Hektor, G. Hutsi, M. Kadastik, P. Panci, M. Raidal, F. Sala, and A. Strumia. PPPC 4 DM ID: A Poor Particle Physicist Cookbook for Dark Matter Indirect Detection. *JCAP*, 1103:051, 2011. doi: 10.1088/1475-7516/2012/10/E01, 10.1088/1475-7516/2011/03/051. [Erratum: *JCAP*1210,E01(2012)].
- [36] P. Ciafaloni, D. Comelli, A. Riotto, F. Sala, A. Strumia, and A. Urbano. Weak Corrections are Relevant for Dark Matter Indirect Detection. *JCAP*, 1103:019, 2011. doi: 10.1088/1475-7516/2011/03/019.
- [37] S. Kazantzidis, L. Mayer, C. Mastropietro, J. Diemand, J. Stadel, and B. Moore. Density profiles of cold dark matter substructure: implications for the missing-satellites problem. *The Astrophysical Journal*, 608(2):663, 2004.
- [38] M. A. Sanchez-Conde, F. Prada, E. L. Lokas, M. E. Gómez, R. Wojtak, and M. Moles. Dark matter annihilation in draco: New considerations of the expected gamma flux. *Physical Review D*, 76(12):123509, 2007.
- [39] M. A. Sánchez-Conde et al. Dark matter searches with cherenkov telescopes: nearby dwarf galaxies or local galaxy clusters? *JCAP*, 12(11), 2011.
- [40] E. A. Baltz and J. Edsjo. Positron propagation and fluxes from neutralino annihilation in the halo. *Phys. Rev.*, D59:023511, 1998. doi: 10.1103/PhysRevD.59.023511.
- [41] C. L. Sarazin. The Energy spectrum of primary cosmic ray electrons in clusters of galaxies and inverse Compton emission. *Astrophys. J.*, 520:529–547, 1999. doi: 10.1086/307501.
- [42] G. B. Rybicki and A. P. Lightman. *Radiative processes in astrophysics*. John Wiley & Sons, 2008.
- [43] T. Delahaye, J. Lavalle, R. Lineros, F. Donato, and N. Fornengo. Galactic electrons and positrons at the earth: new estimate of the primary and secondary fluxes. *Astronomy & Astrophysics*, 524:A51, 2010.
- [44] K. T. Chyży, M. Weżgowiec, R. Beck, and D. J. Bomans. Magnetic fields in local group dwarf irregulars. *Astronomy & Astrophysics*, 529:A94, 2011.
- [45] A. Richard Thompson, J. M. Moran, and G. W. Swenson. Van cittert–zernike theorem, spatial coherence, and scattering. In *Interferometry and Synthesis in Radio Astronomy*, pages 767–786. Springer, 2017.
- [46] David W. Radio astronomy and interferometry fundamentals. In *Radio Astronomy and Interferometry Fundamentals*. 2015. URL <http://www-public.slac.stanford.edu/sciDoc/docMeta.aspx?slacPubNumber=SLAC-PUB-10933>.
- [47] David W. Imaging and deconvolution in radio interferometry, 2015. URL <http://www-public.slac.stanford.edu/sciDoc/docMeta.aspx?slacPubNumber=SLAC-PUB-10933>.
- [48] R. Braun, A. Bonaldi, T. Bourke, E. F. Keane, and J. Wagg. Anticipated skali science performance. *SKA-TEL-SKO-0000818*, 2017.
- [49] S. Colafrancesco, M. Regis, P. Marchegiani, G. Beck, R. Beck, H. Zechlin, A. Lobanov, and D. Horns. Probing the nature of Dark Matter with the SKA. *PoS, AASKA14*:100, 2015. doi: 10.22323/1.215.0100.
- [50] EB Fomalont and BJ Geldzahler. Limits to 6-cm continuum radio emission from compact components in nearby dwarf galaxies. *The Astronomical Journal*, 84:12–14, 1979.
- [51] A. Cuoco, J. Heisig, M. Korsmeier, and M. Krämer. Constraining heavy dark matter with cosmic-ray antiprotons. *Journal of Cosmology and Astroparticle Physics*, 2018(04):004, 2018.
- [52] G. Beck and S. Colafrancesco. A Multi-frequency analysis of dark matter annihilation interpretations of recent antiparticle and γ -ray excesses in cosmic structures. *JCAP*, 1605(05):013, 2016. doi: 10.1088/1475-7516/2016/05/013.
- [53] A. X. Gonzalez-Morales, S. Profumo, and F. S. Queiroz. Effect of Black Holes in Local Dwarf Spheroidal Galaxies on Gamma-Ray Constraints on Dark Matter Annihilation. *Phys. Rev.*, D90(10):103508, 2014. doi: 10.1103/PhysRevD.90.103508.
- [54] Arnold Sommerfeld. Über die beugung und bremsung der elektronen. *Annalen der Physik*, 403(3):257–330, 1931.
- [55] Jonathan L. Feng, Manoj Kaplinghat, and Hai-Bo Yu. Sommerfeld enhancements for thermal relic dark matter. *Physical Review D*, 82(8):083525, 2010.
- [56] A. Moliné, M. A. Sánchez-Conde, S. Palomares-Ruiz, and F. Prada. Characterization of subhalo structural properties and implications for dark matter annihilation signals. *Mon. Not. Roy. Astron. Soc.*, 466(4):4974–4990, 2017. doi: 10.1093/mnras/stx026.
- [57] M. Wanders. Dark matter self-annihilation signals from Galactic dwarf spheroidals; intermediate mass black holes and mini-spikes. Ph.D. thesis, 2014.
- [58] A. E. Reines, J. E. Greene, and M. Geha. Dwarf Galaxies with Optical Signatures of Active Massive Black Holes. *Astrophys. J.*, 775:116, 2013. doi: 10.1088/0004-637X/775/2/116.

- [59] E. C. Moran, K. Shahinyan, H. R. Sugarman, D. O. Velez, and M. Eracleous. Black Holes at the Centers of Nearby Dwarf Galaxies. *Astron. J.*, 148:136, 2014. doi: 10.1088/0004-6256/148/6/136.
- [60] R. Sundrum. Effective field theory for a three-brane universe. *Phys. Rev.*, D59:085009, 1999. doi: 10.1103/PhysRevD.59.085009.
- [61] M. Bando, T. Kugo, T. Noguchi, and K. Yoshioka. Brane fluctuation and suppression of Kaluza-Klein mode couplings. *Phys. Rev. Lett.*, 83:3601–3604, 1999. doi: 10.1103/PhysRevLett.83.3601.
- [62] A. Dobado and A. L. Maroto. The Dynamics of the Goldstone bosons on the brane. *Nucl. Phys.*, B592:203–218, 2001. doi: 10.1016/S0550-3213(00)00574-5.
- [63] J. A. R. Cembranos, A. Dobado, and A. L. Maroto. Brane skyrmions and wrapped states. *Physical Review D*, 65(2):026005, 2001.
- [64] J. Alcaraz, J. A. R. Cembranos, A. Dobado, and A. L. Maroto. Limits on the brane fluctuations mass and on the brane tension scale from electron-positron colliders. *Phys. Rev.*, D67:075010, 2003. doi: 10.1103/PhysRevD.67.075010.
- [65] J. A. R. Cembranos, A. Dobado, and A. L. Maroto. Branon search in hadronic colliders. *Phys. Rev.*, D70:096001, 2004. doi: 10.1103/PhysRevD.70.096001.
- [66] T. Kugo and K. Yoshioka. Probing extra dimensions using nambu-goldstone bosons. *Nuclear physics B*, 594(1-2):301–328, 2001.
- [67] J. A. R. Cembranos, A. Dobado, and A. L. Maroto. Dark geometry. *Int. J. Mod. Phys.*, D13:2275–2280, 2004. doi: 10.1142/S0218271804006322.
- [68] A. L. Maroto. The Nature of branon dark matter. *Phys. Rev.*, D69:043509, 2004. doi: 10.1103/PhysRevD.69.043509.
- [69] A. L. Maroto. Brane oscillations and the cosmic coincidence problem. *Phys. Rev.*, D69:101304, 2004. doi: 10.1103/PhysRevD.69.101304.
- [70] J. A. R. Cembranos and A. L. Maroto. Disformal scalars as dark matter candidates—branon phenomenology. *International journal of modern physics A*, 31(14n15):1630015, 2016.
- [71] P. Achard et al. Study of the $e^+e^- \rightarrow Z\gamma$ process at LEP and limits on triple neutral-gauge-boson couplings. *Phys. Lett.*, B597:119–130, 2004. doi: 10.1016/j.physletb.2004.07.002.
- [72] P. Creminelli and A. Strumia. Collider signals of brane fluctuations. *Nucl. Phys.*, B596:125–135, 2001. doi: 10.1016/S0550-3213(00)00711-2.
- [73] J. A. R. Cembranos, A. Dobado, and A. L. Maroto. Branon radiative corrections to collider physics and precision observables. *Phys. Rev.*, D73:035008, 2006. doi: 10.1103/PhysRevD.73.035008.
- [74] Vardan Khachatryan, AM Sirunyan, Armen Tumasyan, W. Adam, T. Bergauer, M. Dragicevic, J. Erö, M. Friedl, R. Frühwirth, VM Ghete, et al. Search for new phenomena in monophoton final states in proton-proton collisions at $\sqrt{s}=8$ tev. *Physics Letters B*, 755:102–124, 2016.
- [75] J. A. R. Cembranos, V. Gammaldi, and A. L. Maroto. Cosmic rays from heavy dark matter from the galactic center. *arXiv preprint arXiv:1310.8230*, 2013.
- [76] J. A. R. Cembranos, A. de la Cruz-Dombriz, V. Gammaldi, and A. L. Maroto. Detection of branon dark matter with gamma ray telescopes. *Phys. Rev.*, D85:043505, 2012. doi: 10.1103/PhysRevD.85.043505.
- [77] J. A. R. Cembranos, A. de la Cruz-Dombriz, P. K. S. Dunsby, and M. Mendez-Isla. Analysis of branon dark matter and extra-dimensional models with AMS-02. *Phys. Lett.*, B790:345–353, 2019. doi: 10.1016/j.physletb.2019.01.011.
- [78] V. Gammaldi, J. A. R. Cembranos, A. de la Cruz-Dombriz, and A. L. Maroto. Indirect constraints to branon dark matter. *AIP Conf. Proc.*, 1458:411–414, 2011. doi: 10.1063/1.4734447.
- [79] J. A. R. Cembranos, A. Dobado, and Antonio Lopez-Maroto. Cosmological and astrophysical limits on brane fluctuations. *Phys. Rev.*, D68:103505, 2003. doi: 10.1103/PhysRevD.68.103505.
- [80] J. Bovy. Substructure Boosts to Dark Matter Annihilation from Sommerfeld Enhancement. *Phys. Rev.*, D79:083539, 2009. doi: 10.1103/PhysRevD.79.083539.
- [81] R. J. Selina, E. J. Murphy, M. McKinnon, A. Beasley, B. Butler, C. Carilli, B. Clark, A. Erickson, W. Grammer, J. Jackson, B. Kent, B. Mason, M. Morgan, O. Ojeda, W. Shillue, S. Sturgis, and D. Urbain. The Next-Generation Very-Large-Array: a technical overview. In *Ground-based and Airborne Telescopes VII*, volume 10700 of *Society of Photo-Optical Instrumentation Engineers (SPIE) Conference Series*, page 107001O, Jul 2018. doi: 10.1117/12.2312089.
- [82] A. Krankowski, L. Błaskiewicz, K. Otmianowska-Mazur, M. Soida, H. Rothkaehl, and B. Atamaniuk. Polfar-polish incarnation of the lofar. scientific objectives and system realization. In *2014 20th International Conference on Microwaves, Radar and Wireless Communications (MIKON)*, pages 1–4. IEEE, 2014.
- [83] Space Telescope Science Institute. Historical sensitivity estimates. URL <http://www.stsci.edu/jwst/about-jwst/history/historical-sensitivity-estimates>.
- [84] NASA. Technical faq on a variety of mission issues, aspects and capabilities targeted at the science/technical community. URL https://jwst.nasa.gov/faq_scientists.html.
- [85] J. Dalcanton et al. From Cosmic Birth to Living Earths: The Future of UVOIR Space Astronomy. 2015.
- [86] NASA. About chandra. URL http://cxc.harvard.edu/cdo/about_chandra/.
- [87] A. Kar, S. Mitra, B. Mukhopadhyaya, and T. R. Choudhury. Heavy dark matter particle annihilation in dwarf spheroidal galaxies: radio signals at the ska telescope. *arXiv preprint arXiv:1905.11426*, 2019.