

# Base-Induced Sulfoxide-Sulfenate Rearrangement of 2-Sulfinyl Dienes for the Regio- and Stereoselective Synthesis of Enantioenriched Dienyl Diols

Marina Velado, Manuel Martinović, Inés Alonso, Mariola Tortosa, Roberto Fernández de la Pradilla, and Alma Viso\*



Cite This: *J. Org. Chem.* 2023, 88, 3697–3713



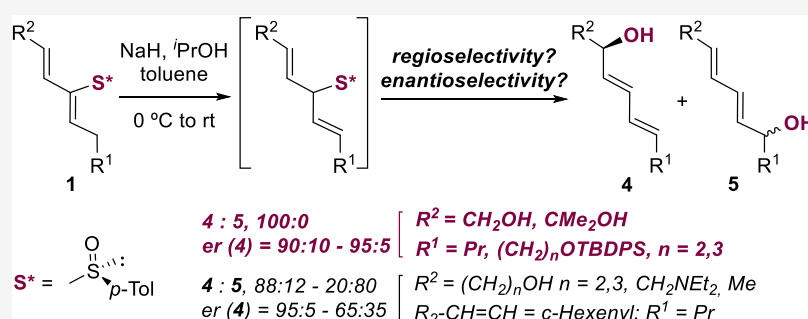
Read Online

ACCESS |

Metrics & More

Article Recommendations

Supporting Information



**ABSTRACT:** The base-induced [2,3]-sigmatropic rearrangement of a series of enantiopure 2-sulfinyl dienes has been examined and optimized using a combination of NaH and <sup>i</sup>PrOH. The reaction takes place by allylic deprotonation of the 2-sulfinyl diene to give a bis-allylic sulfoxide anion intermediate that after protonation undergoes sulfoxide-sulfenate rearrangement. Different substitution at the starting 2-sulfinyl dienes has allowed us to study the rearrangement finding that a terminal allylic alcohol is determinant to achieve complete regioselectivity and high enantioselectivities (90:10–95:5) with the sulfoxide as the only element of stereocontrol. Density functional theory (DFT) calculations provide an interpretation of these results.

## INTRODUCTION

The rich chemistry of allylic sulfoxides along with their presence in natural products places them among the more interesting organosulfur motifs.<sup>1</sup> One of their more versatile reactions is the [2,3]-sigmatropic rearrangement that allows for the transformation of allylic sulfoxides into allylic sulfenates and subsequently into allylic alcohols, in the presence of a suitable thiophile to cleave the sulfenate S–O bond. In this process, the stereochemistry is transferred from the C–S bond of the allylic sulfoxide to the new C–O bond in the final product (Scheme 1a).<sup>2</sup> This reaction commonly referred to as sulfoxide-sulfenate or Mislow–Evans rearrangement has attracted the attention of chemists from a mechanistic<sup>3</sup> and a synthetic standpoint.<sup>4</sup> In particular, the [2,3]-sigmatropic rearrangement of allylic sulfoxides is a versatile tool in the synthesis of numerous target compounds because it can easily be coupled to other reactions such as 1,2-elimination, other sigmatropic rearrangements, Knoevenagel condensation (SPAC) and [4+2] cycloadditions.<sup>2a</sup>

In this context, during the last years, our group has developed the diastereoselective Michael-type addition to 1- and 2-sulfinyl dienes (1 and 2) to generate transient allylic sulfoxides I that evolved through [2,3]-sigmatropic rearrange-

ment (Scheme 1b). We have applied this tandem process intramolecularly for the stereoselective synthesis of enantiopure functionalized dihydropyrans<sup>5</sup> and tetrahydropyridinol<sup>6</sup> as well as intermolecularly for the synthesis of acyclic 2-ene-1,4-diols,<sup>7</sup> 1,4-aminoalcohols,<sup>8</sup> and 1,4-hydroxysulfides<sup>9</sup> with a high degree of stereocontrol.

Within this study and upon examination of the addition of alkoxides (NaOBn) to 2-sulfinyl dienes having alkyl substituents (1a, R = *n*-Bu), we identified the expected product 3 along with dienyl diol 4, presumably formed by allylic deprotonation of the 2-sulfinyl diene to give a bis-allylic sulfoxide anion intermediate (II) that after protonation underwent a completely regioselective sulfoxide-sulfenate rearrangement toward the allylic alcohol double bond. Interestingly, 4 was isolated as a single product by treatment with base in the absence of alkoxide and lowering the reaction

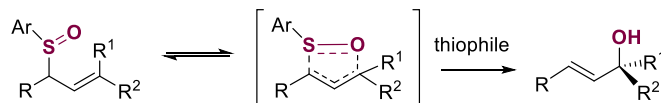
Received: December 7, 2022

Published: March 3, 2023

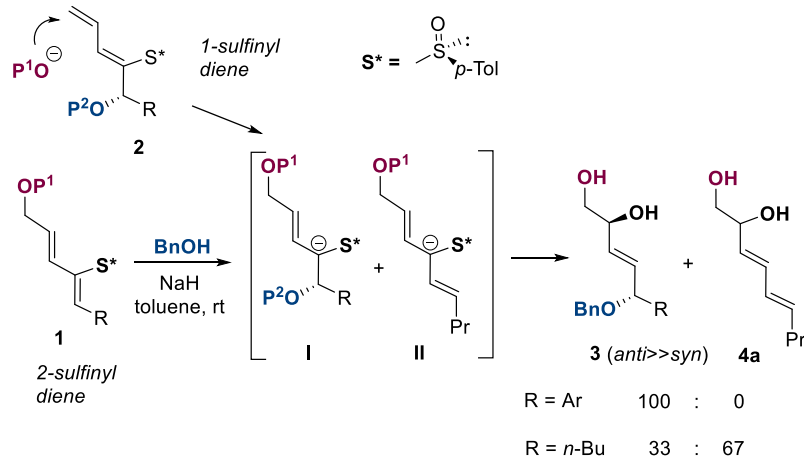


## Scheme 1. Sulfoxide-Sulfenate Rearrangement and Our Work

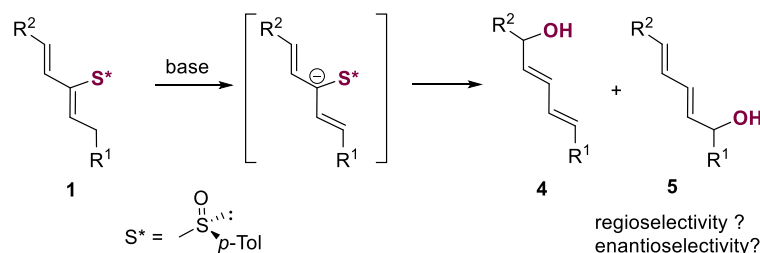
(a) General scheme for the sulfoxide-sulfenate rearrangement



(b) Tandem alkoxide addition / [2,3]-sigmatropic rearrangement in sulfinyl dienes



(c) This work



temperature ( $-40\text{ }^{\circ}\text{C}$  to rt) with moderate yield (57%) and 92:8 enantiomeric ratio,<sup>7</sup> remarkably high for the sulfoxide as the only element of stereocontrol. Encouraged by our previous result, we envisioned that treating with base a group of 2-sulfinyl-dienes **1**, selected by addressing the nature of  $\text{R}^1$  and  $\text{R}^2$ , the stereochemistry of the double bonds, and the degree of substitution (Table 1,  $\text{R}^3$ ,  $\text{R}^4$ ), would give us the opportunity to study the regioselectivity of the [2,3]-sigmatropic rearrangement of bis-allylic sulfoxide intermediates and to explore the synthesis of dienyl diols **4**, valuable compounds in natural products and as synthetic intermediates<sup>10</sup> (Scheme 1c). In spite of the widespread successful use of the sulfoxide-sulfenate rearrangement in synthesis, we could not find studies where both the regio- and enantioselectivities of the process were examined. Herein, we disclose a full account of our findings.

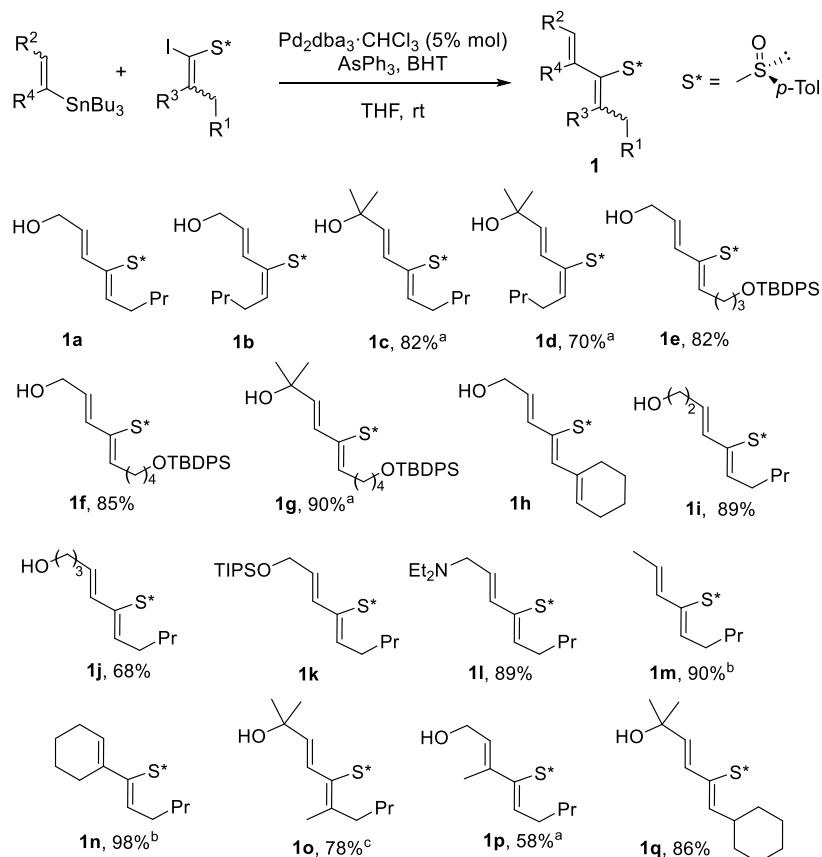
## RESULTS AND DISCUSSION

**Synthetic Studies.** Selected 2-sulfinyl dienes were synthesized by the general and efficient Stille coupling of vinyl stannanes or boronates with (*Z*)- or (*E*)-iodo vinyl sulfoxides previously obtained from (−)-menthyl *p*-toluenesulfinate in three steps (Table 1).<sup>11</sup> We prepared 2-sulfinyl dienes having a hydroxyl group at  $\text{R}^2$  (**1a–1j**, and **1o–q**) with

different degree of substitution (**1c**, **1d**, **1g**, **1o–q**) and distance from sulfoxide to the OH group (**1i**, **1j**). Substrates with a protected hydroxyl group (**1k**), a tertiary amine (**1l**), or lacking the OH (**1m** and **1n**) in  $\text{R}^2$  were also chosen to examine regio- and enantioselectivities of the rearrangement. Finally, we also considered variations at  $\text{R}^1$  by introducing an additional double bond (**1h**), functionalized alkyl chains (**1e–1g**), and also by preparing (*E,E*)- and (*E,Z*)-dienes (**1a** and **1c** vs **1b** and **1d**) to examine the effect of the stereochemistry of the sulfinyl diene on the outcome of the process.

To optimize the conditions of the base-promoted [2,3]-rearrangement of 2-sulfinyl diene **1a**, we examined its reactivity with an excess of NaH in toluene (Table 2, entries 1–3) finding that **4a** was formed with complete regioselectivity and that both isolated yield and reactivity decreased by lowering the reaction temperature while the enantiomeric ratio increased from 86:14 to 92:8. Er dropped to 70:30 using tetrahydrofuran (THF) as solvent (Table 2, entry 4). At this point, we examined the influence of external thiophiles such as  $\text{Et}_2\text{NH}$  using different bases (Table 1, entries 5–8), but we did not observe any improvement in yield or er. In our experience,<sup>7</sup> alkoxides are efficient thiophiles in related sulfoxide-sulfenate rearrangements; therefore, we added 2

Table 1. Preparation of Starting 2-Sulfinyl dienes



<sup>a</sup> $\text{Pd}(\text{CH}_3\text{CN})_2\text{Cl}_2$  (10% mol), *N,N*-dimethylformamide (DMF), rt. <sup>b</sup> $\text{Pd}(\text{PPh}_3)_4$  (10% mol), CsF (4 equiv), vinyl boronic acid (2 equiv). <sup>c</sup>60 °C instead of rt.

Table 2. Optimization of the Base-Promoted Sulfoxide-Sulfenate Rearrangement

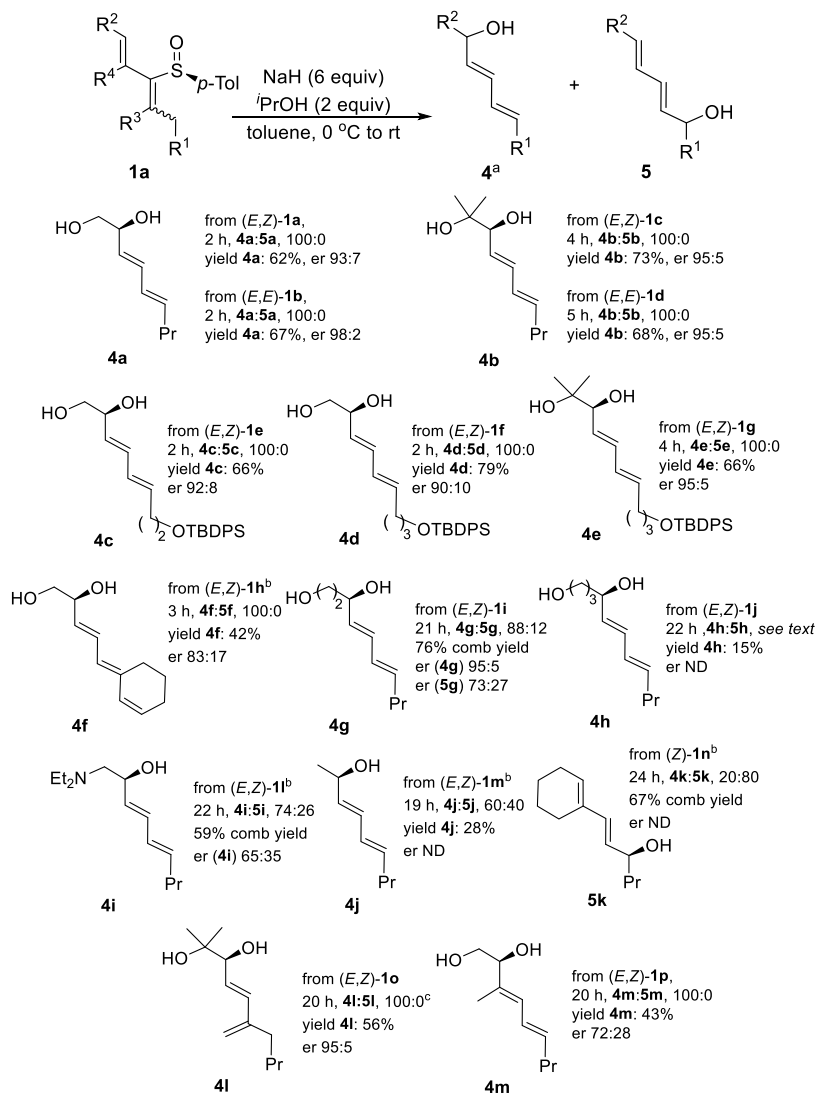
entry	base	T/t	thiophile	4a:5a	yield (4a) <sup>b</sup>	er <sup>c</sup>
1	NaH <sup>d</sup>	rt/1 h		100:0	61%	86:14
2	NaH <sup>d</sup>	0 °C to rt 3 h		100:0	50%	91:9
3	NaH <sup>d</sup>	−40 °C to rt, 21 h		100:0	57%	92:8
4	NaH <sup>d,e</sup>	−40 °C to rt, 21 h		100:0	36%	70:30
5	NaH <sup>d</sup>	0 °C to rt, 20 h	Et <sub>2</sub> NH <sup>f</sup>	100:0	47%	88:12
6	KH <sup>d</sup>	0 °C to rt 4 h	Et <sub>2</sub> NH <sup>f</sup>	<sup>g</sup>	29%	ND
7	K <sup>t</sup> BuO <sup>d</sup>	0 °C to rt 4 h	Et <sub>2</sub> NH <sup>f</sup>	<sup>g</sup>	20%	ND
8	KHMDS <sup>d</sup>	0 °C to rt 4 h	Et <sub>2</sub> NH <sup>f</sup>	100:0	50%	88:12
9	P <sub>2</sub> <sup>t</sup> Bu <sup>d</sup>	0 °C to rt 6 h	<sup>i</sup> PrOH <sup>i</sup>	80:20	25%	60:40
10	DBU <sup>d</sup>	rt to 85 °C, 16 h	<sup>i</sup> PrOH <sup>i</sup>	100:0	40%	64:36
11	NaH <sup>h</sup>	0 °C to rt, 2 h	<sup>i</sup> PrOH <sup>i</sup>	100:0	62%	93:7

<sup>a</sup>Toluene was used as solvent. <sup>b</sup>Isolated yield of pure **4a**. <sup>c</sup>Er and absolute configuration of **4a** were determined by <sup>1</sup>H NMR as (*S*)-MPA esters **6a** and **7a**. <sup>d</sup>4 equiv of base. <sup>e</sup>THF was used as solvent. <sup>f</sup>8 equiv of thiophile. <sup>g</sup>Complex mixture. <sup>h</sup>6 equiv of base. <sup>i</sup>2 equiv of thiophile.

equiv of <sup>i</sup>PrOH to generate hindered NaO<sup>i</sup>Pr that would not undergo Michael addition to **1a** but could improve the yield of the reaction. After some experimentation with different bases (Table 2, entries 9–11), we found that the combination NaH/<sup>i</sup>PrOH produced a notable increase in reactivity with a higher yield (62%) and 93:7 er at rt.

Subsequently, we applied the optimized conditions to the set of 2-sulfinyl dienes previously synthesized (Table 1) and the results are gathered in Table 3. In general, (*E,Z*)-2-sulfinyl dienes with a hydroxymethyl in R<sup>2</sup> and a simple alkyl group in R<sup>1</sup> (**1a**, **1e**, **1f**) reacted in 2 h with complete regioselectivity toward the allylic alcohol fragment affording **4a**, **4c**, and **4d**

Table 3. Scope of the Base-Promoted Sulfoxide-Sulfenate Rearrangement



<sup>a</sup>Er and absolute configuration of **4** were determined by <sup>1</sup>H NMR as (*S*)-MPA esters **6** and **7**. <sup>b</sup>6 equiv of KH instead of NaH, which failed in promoting the reaction. <sup>c</sup>A 16% of sulfinyl triene **4la** (not shown) was also isolated.

with good yields and enantiomeric ratios ranging from 93:7 to 90:10. Interestingly, increasing the steric hindrance at R<sup>2</sup> by installing a tertiary carbinol (**1c**, **1g**) preserves the good results (**4b**, **4e**). A parallel behavior was observed when (*E,E*)-2-sulfinyl dienes were submitted to the reaction conditions, leading to the same dienyl diols with almost identical yield and enantiomeric ratio (**4a** from (*E,E*)-**1b** and **4b** from (*E,E*)-**1d**). We also observed complete regioselectivity when an additional conjugated double bond is present in the starting material (**1h**); however, a decay in yield and enantiomeric ratio was observed (**4f**). Increasing the distance between sulfoxide and OH (**1i**) resulted in a slower reaction (21 h) and a decrease in regioselectivity (**4g:5g**, 88:12) maintaining a good er only for **4g** (95:5). A similar trend was found for **1j** with a sluggish reaction and a higher decay in yield and regioselectivity affording a complex mixture that decomposed under purification giving only a small amount of **4h**. Installation of a TIPS protecting group (**1k**) led to a mixture of products where small amounts of isomeric sulfinyl trienes, resulting from the elimination of the silyloxy moiety, were tentatively identified.

Additionally, we examined the effect of replacing the hydroxymethyl group (in R<sup>2</sup>) by a diethylaminomethyl and a methyl group, detecting a decay in regioselectivity, enantioselectivity, and reactivity (22 h for **1l** and 19 h for **1m**, using KH). Furthermore, **1n**, with a *c*-hexenyl fragment embedded in the diene structure underwent an inversion in regioselectivity (**4k:5k**, 20:80) upon treatment with KH. Also, 2-sulfinyl dienes with additional substitution **1o** (R<sup>3</sup> = Me) and **1p** (R<sup>4</sup> = Me) were submitted to the base-promoted sulfoxide-sulfenate rearrangement. Lower reactivity (20 h) but complete regioselectivity was found for both substrates [**4l** (er 95:5) and **4m** (er 72:28)] with the remarkable formal chemoselective deprotonation at the methyl group (R<sup>3</sup>) for **1o**. Finally, we explored an increase of substitution at the allylic position by attaching a *c*-hexyl group directly to the sulfinyl diene (**1q**) and we observed a decay in reactivity, namely, complete recovery of starting material for NaH and partial recovery (50%) along with a complex mixture of unidentified minor compounds for KH after 24 h at room temperature.

Diols **4** were transformed into methoxyphenyl acetates (MPA) for full stereochemical assignment of pure or enriched

samples (Figure 1).<sup>12</sup> As previously documented,<sup>7,9</sup> diesters of 1,2-diols [(*S*)-MPA] displayed larger differences in  $H_1$

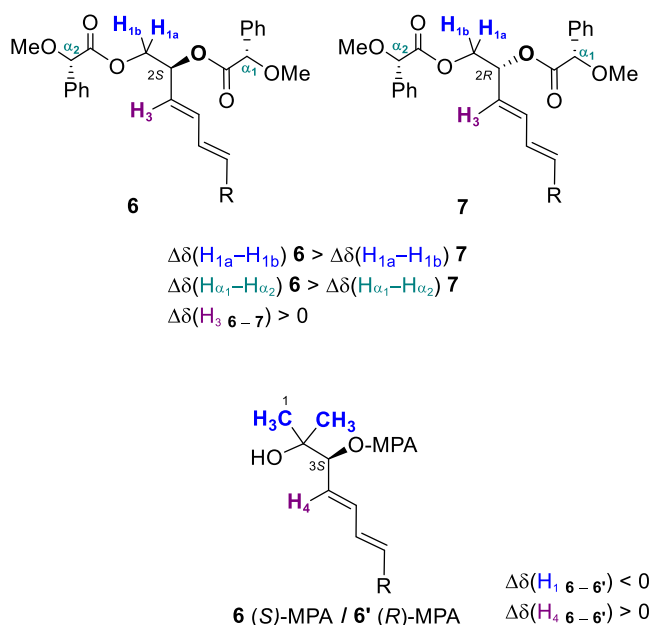


Figure 1. Stereochemical assignment of MPA esters.

chemical shifts for **6** ( $C_2$  (*S*),  $\Delta H_{1a-1b} = 0.34\text{--}0.35$  ppm) than for **7** ( $C_2$  (*R*),  $\Delta H_{1a-1b} = 0.07\text{--}0.10$  ppm), in  $H_\alpha$  [ $\Delta H_{\alpha 1-\alpha 2}$  (**6**) >  $\Delta H_{\alpha 1-\alpha 2}$  (**7**)] and also  $H_3$  in **6** appears downfield relative to **7**. Similarly, differences in chemical shifts for  $H_1$  and  $H_4$  in monoesters of **4b**, **4e**, **4i**, and **4l** [(*S*)-MPA, **6** and [(*R*)-MPA, **6'**] were consistent with the stereochemistry proposed.

Next, we examined the base-induced sulfoxide-sulfenate rearrangement on 2-sulfinyl dienes **1r** and **1s**, with an additional hydroxyl group in  $R^1$ , which can compete by intramolecular Michael addition, smoothly prepared by acidic desilylation of **1e** and **1f** (Scheme 2). Upon treatment with NaH/<sup>*i*</sup>PrOH in toluene, both substrates underwent intramolecular conjugate addition of the distal alkoxide onto the dienyl sulfoxide followed by [2,3]-sigmatropic rearrangement to render tetrahydrofuran **8** and tetrahydropyran **9** with moderate yields and an 80:20 *anti:syn* diastereoselectivity (measured by integration of the  $^1H$  NMR as (*S*)-MPA esters **10** and **11**, not shown). The enantiomeric ratios found (80:20 for the major *anti* diastereomer), lower than in previously studied intermolecular reactions, could be tentatively attributed to partial racemization of the sulfinyl group upon deprotection under acidic conditions with AcCl in MeOH.

Finally, to illustrate the synthetic versatility of dienyl diols **4** accessible by our sequence, we addressed the chemoselective

propargylation of the secondary hydroxyl group in **4b** to afford **12**, which underwent an intramolecular [4+2] cycloaddition upon treatment with a catalytic amount of CuI and Et<sub>3</sub>N,<sup>13</sup> affording tetrahydroisobenzofuran **13** with complete diastereoselectivity and in 80% yield (Scheme 3).

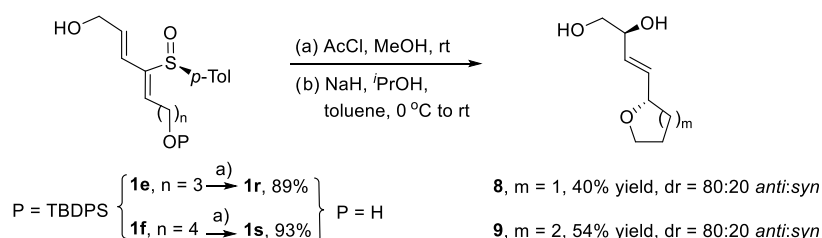
**Theoretical Calculation at the Density Functional Theory (DFT) Level.** To gain further understanding of the origin and influence of substituents on the regio- and stereoselectivities observed, the possible intermediates and transition states derived from selected model structures were studied by DFT calculations.<sup>14</sup> Figure 2a shows the structure of model I, a bis-allyl sulfoxide derived from the deprotonation/protonation of a linear alkyl substituted diene that could be used as a model for **1m**. Considering the excess of base required for the reaction and the high conformational freedom expected for the intermediate anions,<sup>15</sup> the protonation and subsequent transition states for the sigmatropic rearrangement were analyzed to occur through both faces of the diene leading to equally stable bis-allyl sulfoxides (structures a and b). Under the reaction conditions, the source of protons is uncertain. Quenching the reaction with MeOH-*d*<sub>4</sub> or D<sub>2</sub>O does not lead to any deuteration in the final compounds; therefore, we hypothesized that the sigmatropic rearrangement takes place on allylic sulfoxides rather than on the anionic species and protonation could derive from other molecules of diene since no deuteration of **4a** was observed when the reaction of **1a** was performed in toluene-*d*<sub>8</sub> either in the presence or absence of <sup>*i*</sup>PrOH (Table 2, entries 2 and 11).

Thus, the regioselectivity observed seems to be determined by the relative energy between **TSIa-endo** and **TSIb-endo**<sup>3a</sup> that predicts a ratio of 70:30 in relatively good agreement with experimental result. The higher stability of **TSIa-endo** against **TSIb-endo** could be related to the low steric hindrance exerted by the methyl group close to the bond being formed. This trend could also explain the reverse selectivity observed in the case of diene **1n** (**4k**:**5k**, 20:80).

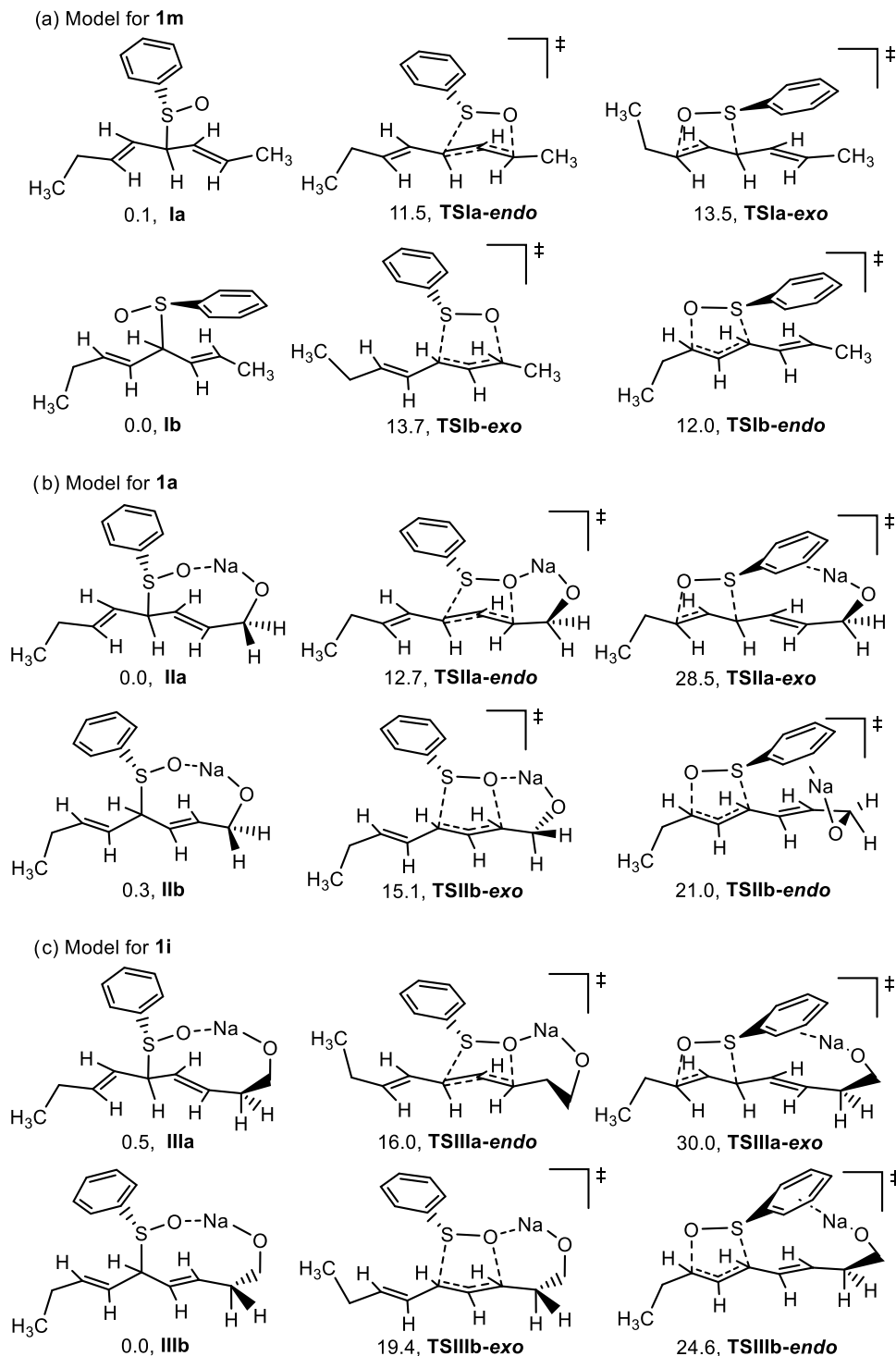
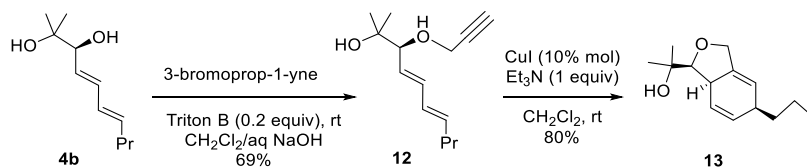
Model **II**, with a hydroxyl group, could be used as a model for **1a** (Figure 2b). Under the reaction conditions, the most important intramolecular stabilizing interactions are the coordination of the sodium alkoxide to the sulfoxide oxygen or to the aromatic ring depending on the conformation around the C–S bond. The difference in energy between **TSIIa-endo** and **TSIIb-exo** (2.4 kcal·mol<sup>−1</sup>) predicts a ratio of 98:2 in good agreement with experimental stereoselectivity observed. On the other hand, the relative energy between **TSIIa-endo** and **TSIIb-endo** would explain the complete regioselectivity observed in the reaction of **1a**.

The introduction of an additional methylene group between the olefinic carbon and the hydroxyl group yields **III** (model for **1i**, Figure 2c). Although the most important intramolecular stabilizing interactions are the same as in model **II**, the increase

Scheme 2. Intramolecular Conjugate Addition of Distal Alkoxides



## Scheme 3. Intramolecular [4+2] Cycloaddition from Diene Diol 4b



**Figure 2.** Spatial representation of the most stable conformation and transition states derived from (a) model I, (b) model II, and (c) model III, (M062X<sub>SMD</sub>(toluene)/6-311++G(d,p)//M062X<sub>SMD</sub>(toluene)/6-31G (d)). Relative *G* values at 298 K (kcal·mol<sup>−1</sup>).



in cycle size results in an increase in possible conformations, of which the most stable for each approach are shown in the figure. According to the data, although the stereoselectivity of the main compound could be justified as in the previous model, the high instability of **TSIIb-endo** does not account for the formation of the minor regioisomer experimentally observed, suggesting a more complex model could be involved in this case. Additionally, according to these calculations, the presence of a hydroxyl group in the molecule does not translate into a decrease of the activation barrier for the sigmatropic rearrangement (compare relative energies for the most stable *endo* TSs in Figure 2a–c). Therefore, the experimental observation of an increase in the reaction speed when a hydroxyl group is present could be related to the formation of the corresponding alkoxide that could work as a directing group favoring the approach of the base to form the carbanion.

In summary, we have designed a series of 2-sulfinyl dienes having different substitutions for the study of the base-induced [2,3]-sigmatropic rearrangement. After allylic deprotonation/protonation, the bis-allylic sulfoxide intermediate undergoes sulfoxide-sulfenate rearrangement to afford dienyl diols **4**. The presence of an allylic alcohol is determinant for the good reactivity of 2-sulfinyl dienes and to achieve complete regioselectivity and high enantioselectivity (90:10–95:5) with the sulfoxide group as the only element of stereocontrol.

## EXPERIMENTAL SECTION

**General Section.** Reagents and solvents were handled using standard syringe techniques. All reactions were carried out under an argon atmosphere. Anhydrous solvents (toluene, CH<sub>3</sub>CN, CH<sub>2</sub>Cl<sub>2</sub>, Et<sub>2</sub>O, THF, and DMF) were purified by filtration on a solvent purification system. So-collected toluene was stored over CaH<sub>2</sub>. Oil-free NaH and KH were obtained from the NaH or KH/mineral oil mixture that was carefully washed with hexane and dried prior to use. Crude products were purified by flash chromatography on 230–400 mesh silica gel with distilled solvents. Analytical thin-layer chromatography (TLC) was carried out on silica gel plates with detection by UV light, iodine, ninhydrin solution in ethanol, and 10% phosphomolybdic acid solution in ethanol. All reagents were commercial products. Through this section, the volume of solvents is reported in mL/mmol of starting material. <sup>1</sup>H and <sup>13</sup>C NMR spectra were recorded at 300, 400, or 500 MHz (<sup>1</sup>H) using CDCl<sub>3</sub> as solvent unless otherwise indicated and with the residual solvent signal as internal reference unless otherwise noted. The following abbreviations are used to describe peak patterns when appropriate: s (singlet), d (doublet), t (triplet), q (quartet), m (multiplet), br (broad), ap (apparent). Optical rotations were measured at 20 °C using a sodium lamp and in CHCl<sub>3</sub> solution unless otherwise stated. High-resolution mass spectra (HRMS) were recorded using Accurate Mass quadrupole time-of-flight (Q-TOF), liquid chromatography/mass spectrometer (LC/MS), Agilent Technologies 6520 spectrometer.

**Synthesis of Starting Materials. Synthesis of (E)-Vinyl Stannanes.** Unless otherwise noted, vinyl stannanes were prepared following this modified procedure: A dry two-neck round-bottom flask fitted with a reflux condenser was charged with commercially available hydroxy alkyne (1 equiv) and AIBN (0.01 equiv) under argon and anhydrous toluene was added (1 mL × mmol). The mixture was heated at 115 °C using an oil bath, and then a solution of Bu<sub>3</sub>SnH (1.5 equiv) and AIBN (0.04 equiv) in toluene (1 mL × mmol) was added dropwise, maintaining a moderate reflux until disappearance of starting material (TLC, 4 h). The solvent was removed, and the crude product was purified by column chromatography on silica gel 5–20% (Et<sub>2</sub>O-hexane) to afford (E)-vinyl stannanes as colorless oils (15–20% of regio- and stereoisomers were identified in the crude mixtures).

(E)-2-Methyl-4-(tributylstannyl)but-3-en-2-ol. 2.95 g, 7.86 mmol, yield: 66%. Spectroscopic data are in agreement with those previously reported.<sup>16</sup>

(E)-4-(Tributylstannyl)but-3-en-1-ol. 4.07 g, 11.27 mmol, yield: 80%. Spectroscopic data are in agreement with those previously reported.<sup>17</sup>

(E)-5-(Tributylstannyl)pent-4-en-1-ol. 3.26 g, 8.68 mmol, yield: 73%. Spectroscopic data are in agreement with those previously reported.<sup>17</sup>

**Synthesis of Iodo Vinyl Sulfoxides.** Iodo vinyl sulfoxides were originally prepared from (1R,2S,5R)-(-)-menthyl (S)-p-toluenesulfinate, checking the optical rotation for each batch prior to use.<sup>11,18</sup>

**General Procedure for the Synthesis of Sulfinyl Vinyl Stannanes.** To a solution of alkynyl sulfoxide (1 equiv) in anhydrous toluene (6 mL/mmol sulfoxide) at rt under argon, Pd(Ph<sub>3</sub>P)<sub>4</sub> (0.02 equiv) was added. The mixture was cooled to –78 °C, and a solution of Bu<sub>3</sub>SnH (1.1 equiv) in toluene (1 mL/mmol sulfoxide) was added. The mixture was stirred and warmed up to room temperature until disappearance of starting material (TLC, 16 h). The solvent was removed, and the crude product was purified by column chromatography.

**General Procedure for the Synthesis of Iodo Vinyl Sulfoxides.** To a solution of I<sub>2</sub> (1.2 equiv) in CH<sub>2</sub>Cl<sub>2</sub> (6 mL/mmol sulfoxide) at rt under argon was added a solution of sulfinyl vinyl stannanes (1.0 equiv) in CH<sub>2</sub>Cl<sub>2</sub> (5 mL/mmol sulfoxide). The mixture was stirred at rt until disappearance of starting material (TLC, 40 min), and then it was quenched with a Na<sub>2</sub>S<sub>2</sub>O<sub>4</sub> solution (2 mL/mmol, 1 M) and diluted with EtOAc. The layers were separated, and the aqueous layer was extracted with EtOAc (2 × 4 mL/mmol sulfoxide). The combined organic layers were washed with brine, dried over MgSO<sub>4</sub>, filtered, and concentrated under reduced pressure, and the crude was purified by column chromatography on silica gel.

**Synthesis of (S,E)-tert-Butyl((6-iodo-6-(p-tolylsulfinyl)hex-5-en-1-yloxy)diphenyl)silane. (S)-tert-Butyldiphenyl((6-(p-tolylsulfinyl)hex-5-yn-1-yl)oxy)silane.** A dry two-neck round-bottom flask fitted with a reflux condenser was charged with dry Mg turnings (454 mg, 18.66 mmol, 1.5 equiv) under argon and anhydrous Et<sub>2</sub>O was added (0.1 mL/mmol Mg) and 5–10 drops of EtBr. The mixture was heated slowly using a heat gun until the formation of the Grignard reagent was initiated. Then, a solution of EtBr (1.49 mL, 19.91 mmol, 1.6 equiv) in Et<sub>2</sub>O (1.0 mL/mmol Mg) was added dropwise, maintaining a moderate reflux using a heat gun if it is necessary, and after the addition was complete, the mixture was heated to reflux until complete disappearance of Mg was observed. To the solution of EtMgBr at rt, tert-butyl(hex-5-yn-1-yloxy)diphenylsilane<sup>19</sup> (6.7 g, 19.91 mmol, 1.6 equiv) was added, and the mixture was heated to reflux using an oil bath for 1.5 h. The alkynyl Grignard was added (via syringe) to a cold solution (–40 °C) of (-)-menthyl (S)-p-toluenesulfinate (3.67 g, 12.44 mmol, 1 equiv) in anhydrous toluene (6 mL/mmol sulfoxide), and the reaction was stirred at low temperature until disappearance of starting material was observed (TLC, 3 h). The mixture was quenched by the addition of a saturated NH<sub>4</sub>Cl solution (4 mL/mmol sulfoxide) and H<sub>2</sub>O (4 mL/mmol sulfoxide) and diluted with EtOAc. The layers were separated, the aqueous layer was extracted with EtOAc (2 × 4 mL/mmol), and the combined organic layers were washed with brine, dried over MgSO<sub>4</sub>, filtered, and concentrated under reduced pressure. The crude product was purified by column chromatography on silica gel (5–30% EtOAc-hexane) to afford the title compound as a colorless oil (4.48 g, 9.44 mmol, yield: 76%). Data: R<sub>f</sub> 0.31 (20% EtOAc-hexane). [ $\alpha$ ]<sub>D</sub><sup>20</sup> +41.8 (c = 0.63). <sup>1</sup>H NMR (400 MHz)  $\delta$  7.70–7.62 (m, 6H), 7.45–7.30 (m, 8H), 3.65 (t, 2H, J = 5.8 Hz), 2.44–2.39 (m, 5H), 1.72–1.59 (m, 4H), 1.04 (s, 9H). <sup>13</sup>C{<sup>1</sup>H} NMR (100 MHz)  $\delta$  142.4, 141.4, 135.7 (4C), 133.9 (2C), 130.3 (2C), 129.8 (2C), 127.8 (4C), 125.3 (2C), 105.8, 78.6, 63.2, 31.6, 27.0 (3C), 24.3, 21.6, 19.7, 19.3. HRMS (ESI) m/z calcd for C<sub>29</sub>H<sub>34</sub>NaO<sub>2</sub>SSi [M + Na]<sup>+</sup> 497.1941; found 497.1941.

**(S,E)-tert-Butyldiphenyl((6-(p-tolylsulfinyl)-6-(tributylstannyl)hex-5-en-1-yloxy)silane.** From (S)-tert-butyldiphenyl((6-(p-tolylsulfinyl)hex-5-yn-1-yl)oxy)silane (3.48 g, 7.33 mmol), Pd(Ph<sub>3</sub>P)<sub>4</sub> (169 mg, 0.147 mmol), and Bu<sub>3</sub>SnH (2.17 mL, 8.06 mmol) in toluene

following the general procedure was obtained the title compound as a colorless oil (3.85 g, 5.03 mmol, yield: 69%) after column chromatography on silica gel (2–10% EtOAc-hexane). Data:  $R_f$  0.52 (20% EtOAc-hexane).  $[\alpha]_D^{20}$  –32.0 ( $c$  = 0.60).  $^1\text{H}$  NMR (400 MHz)  $\delta$  7.69–7.64 (m, 4H), 7.45–7.34 (m, 8H), 7.26–7.21 (m, 2H), 6.16 (dd, 1H,  $J$  = 8.6, 5.7 Hz), 3.69 (t, 2H,  $J$  = 5.7 Hz), 2.75–2.61 (m, 1H), 2.44–2.31 (m, 4H), 1.68–1.54 (m, 4H), 1.46–1.15 (m, 12H), 1.06 (s, 9H), 0.83 (m, 15H).  $^{13}\text{C}\{^1\text{H}\}$  NMR (100 MHz)  $\delta$  156.5, 148.9, 142.7, 140.1, 135.7 (4C), 134.04, 134.02, 129.7 (2C), 129.6 (2C), 127.7 (4C), 124.5 (2C), 63.6, 32.8, 32.1, 28.9 (3C), 27.3 (3C), 27.0 (3C), 25.8, 21.4, 19.3, 13.8 (3C), 11.5 (3C). HRMS (ESI)  $m/z$  calcd for  $\text{C}_{41}\text{H}_{63}\text{O}_2\text{SSiSn}$   $[\text{M} + \text{H}]^+$  767.3336; found 767.3305.

**(*S,E*)-tert-Butyl((6-iodo-6-(*p*-tolylsulfinyl)hex-5-en-1-yl)oxy)-diphenylsilane.** From (*S,E*)-tert-butyl diphenyl((6-(*p*-tolylsulfinyl)-6-(tributylstannyl)hex-5-en-1-yl)oxy)silane (3.85 g, 5.02 mmol) and  $\text{I}_2$  (1.53 g, 6.03 mmol) in  $\text{CH}_2\text{Cl}_2$  following the general procedure was obtained after column chromatography on silica gel (5–20% EtOAc-hexane) the title compound as a colorless oil (2.83 g, 4.70 mmol, yield: 94%). Data:  $R_f$  0.36 (20% EtOAc-hexane).  $[\alpha]_D^{20}$  –49.8 ( $c$  = 0.60).  $^1\text{H}$  NMR (400 MHz)  $\delta$  7.68–7.65 (m, 4H), 7.46–7.37 (m, 8H), 7.29 (d, 2H,  $J$  = 8.2 Hz), 6.83 (dd, 1H,  $J$  = 8.6, 7.2 Hz), 3.71 (m, 2H), 2.83–2.72 (m, 1H), 2.63–2.54 (m, 1H), 2.40 (s, 3H), 1.65 (m, 4H), 1.07 (s, 9H).  $^{13}\text{C}\{^1\text{H}\}$  NMR (100 MHz)  $\delta$  151.9, 141.8, 140.1, 135.7 (4C), 133.9 (2C), 130.0 (2C), 129.8 (2C), 127.8 (4C), 124.5 (2C), 114.7, 63.3, 33.5, 32.0, 27.0 (3C), 25.5, 21.7, 19.4. HRMS (ESI)  $m/z$  calcd for  $\text{C}_{29}\text{H}_{35}\text{I}\text{NaO}_2\text{SSi}$   $[\text{M} + \text{Na}]^+$  625.1064; found 625.1064.

**Synthesis of (*S,E*)-1-((2-Cyclohexyl-1-iodovinyl)sulfinyl)-4-methylbenzene.** (*S,E*)-Tributyl(2-cyclohexyl-1-(*p*-tolylsulfinyl)vinyl)-stannane. From (*S*)-1-((cyclohexylethynyl)sulfinyl)-4-methylbenzene<sup>20</sup> (645 mg, 2.62 mmol),  $\text{Pd}(\text{Ph}_3\text{P})_4$  (60 mg, 0.052 mmol), and  $\text{Bu}_3\text{SnH}$  (0.77 mL, 2.88 mmol) in toluene following the general procedure was obtained the title compound as a colorless oil (994 mg, 1.85 mmol, yield: 70%) after column chromatography on silica gel (5–40%  $\text{Et}_2\text{O}$ -hexane). Data:  $R_f$  0.32 (20% EtOAc-hexane).  $[\alpha]_D^{20}$  –66.5 ( $c$  = 1.55).  $^1\text{H}$  NMR (400 MHz)  $\delta$  7.38 (d, 2H,  $J$  = 7.6 Hz), 7.29 (d, 2H,  $J$  = 7.6 Hz), 6.00 (d, 2H,  $J$  = 10.2 Hz), 2.91–2.82 (m, 1H), 2.38 (s, 3H), 1.87–1.62 (m, 6H), 1.43–1.13 (m, 22H), 0.89–0.74 (m, 9H).  $^{13}\text{C}\{^1\text{H}\}$  NMR (100 MHz)  $\delta$  155.0, 152.8, 142.7, 140.1, 129.7 (2C), 124.7 (2C), 41.6, 33.0, 32.7, 28.9 (3C), 27.3 (3C), 25.9, 25.5, 25.4, 21.4, 13.8 (3C), 11.5 (3C). HRMS (ESI)  $m/z$  calcd for  $\text{C}_{27}\text{H}_{46}\text{OSSn}$   $[\text{M} + \text{H}]^+$  539.2368; found 539.2366.

**(*S,E*)-1-((2-Cyclohexyl-1-iodovinyl)sulfinyl)-4-methylbenzene.** From  $\text{I}_2$  (545 mg, 2.15 mmol) and (*S,E*)-tributyl(2-cyclohexyl-1-(*p*-tolylsulfinyl)vinyl)stannane (962 mg, 1.79 mmol) in  $\text{CH}_2\text{Cl}_2$  following the general procedure was obtained the title compound after chromatography on silica gel (5–20% EtOAc-hexane) as a white solid (549 mg, 1.37 mmol, yield: 77%). Data:  $R_f$  0.30 (10% EtOAc-hexane).  $[\alpha]_D^{20}$  –116.7 ( $c$  = 1.17). Mp: 84–86 °C.  $^1\text{H}$  NMR (400 MHz, acetone- $d_6$ )  $\delta$  7.48 (d, 2H,  $J$  = 8.5 Hz), 7.39 (d, 2H,  $J$  = 8.4 Hz), 6.83 (d, 1H,  $J$  = 10.2 Hz), 3.29–3.17 (m, 1H), 2.39 (s, 3H), 1.88–1.67 (m, 6H), 1.51–1.17 (m, 4H).  $^{13}\text{C}\{^1\text{H}\}$  NMR (100 MHz, acetone- $d_6$ )  $\delta$  157.6, 142.4, 142.0, 130.6 (2C), 125.4 (2C), 114.6, 43.5, 33.1, 32.8, 26.2, 25.91, 25.87, 21.4. HRMS (ESI)  $m/z$  calcd for  $\text{C}_{15}\text{H}_{19}\text{IOS}$   $[\text{M} + \text{H}]^+$  375.0274; found 375.0258.

**General Procedure for the Synthesis of Sulfinyl Dienes, 1.** Dienes (*E,Z*)-1a,<sup>18</sup> (*E,E*)-1b,<sup>21</sup> (*E,Z*)-1h,<sup>18</sup> and (*E,Z*)-1k<sup>9</sup> were already reported.

**Method A.** A degassed solution of iodo vinyl sulfoxide (1.0 equiv), vinylstannane (1.3 equiv), BHT (1.0 equiv),  $\text{Ph}_3\text{As}$  (0.1 equiv), and  $\text{Pd}_2(\text{dba})_3\cdot\text{CHCl}_3$  (0.05 equiv) in THF 10 mL/mmol of iodo vinyl sulfoxide was stirred under Ar and at rt until disappearance of the starting material (TLC). The solvent was removed under vacuum, and the crude residue was purified by chromatography on silica gel.

**Method B.** A degassed solution of iodo vinyl sulfoxide (1.0 equiv), vinylstannane (1.3 equiv), and  $\text{Pd}(\text{CH}_3\text{CN})_2\text{Cl}_2$  (0.1 equiv) in DMF (2.5 mL/mmol of iodo vinyl sulfoxide) was stirred under Ar and at rt until disappearance of the starting material (TLC). Then, it was filtered through celite and the solution was concentrated in vacuo.

The crude material was purified by column chromatography on silica gel.

**Method C.** A solution of iodo vinyl sulfoxide (1.0 equiv), (*E*)-prop-1-en-1-ylboronic acid or 1-cyclohexen-1-yl-boronic acid (2.0 equiv),  $\text{CsF}$  (4.0 equiv), and  $\text{Pd}(\text{PPh}_3)_4$  (0.1 equiv) in THF (15 mL/mmol of iodo vinyl sulfoxide) was stirred under Ar and at rt until disappearance of the starting material (TLC). Then, it was filtered through celite and the solution was concentrated in vacuo. The crude material was purified by column chromatography on silica gel.

**Method D.** To a 0 °C solution of 1.0 equiv of 2-sulfinyl diene **1e** or **1f** in MeOH (6 mL/mmol), acetyl chloride (0.3 equiv) was added. The mixture was stirred under Ar and warmed up to room temperature until disappearance of the starting material (TLC).  $\text{CHCl}_3$  and a saturated solution of  $\text{NaHCO}_3$  (10 mL/mmol sulfinyl diene) were added to the reaction mixture, and then it was stirred for 5 min. The aqueous layer was extracted with  $\text{CHCl}_3$  (4  $\times$  5 mL), and the combined organic layers were washed with saturated NaCl solution, dried over  $\text{MgSO}_4$ , filtered, and concentrated under vacuum to obtain a crude product that was purified by column chromatography on silica gel using EtOAc as eluent.

**(3*E*,5*Z*)-2-Methyl-5-((*R*)-*p*-tolylsulfinyl)deca-3,5-dien-2-ol, (*E,Z*)-1c.** From (*S,E*)-1-((1-iodohex-1-en-1-yl)sulfinyl)-4-methylbenzene<sup>18</sup> (630 mg, 1.810 mmol), (*E*)-2-methyl-4-(tributylstannyl)but-3-en-2-ol (883 mg, 2.350 mmol), and  $\text{Pd}(\text{CH}_3\text{CN})_2\text{Cl}_2$  (47 mg, 0.181 mmol) in DMF (4.5 mL) according to method B (20 h), (*E,Z*)-1c was obtained. Purification by column chromatography (10–40% EtOAc-hexane) afforded (*E,Z*)-1c (536 mg, 1.485 mmol, yield: 82%) as a brown oil. Data for (*E,Z*)-1c:  $R_f$  0.37 (10% EtOAc-hexane).  $[\alpha]_D^{20}$  +72.3 ( $c$  = 1.0).  $^1\text{H}$  NMR (400 MHz), COSY  $\delta$  7.41 (dm, 2H,  $J$  = 8.3 Hz, ArH), 7.27 (dm, 2H,  $J$  = 8.2 Hz, ArH), 6.19 (t, 1H,  $J$  = 7.8 Hz, H-6), 6.13–6.03 (m, 2H, H-3, H-4), 2.71 (m, 1H, H-7), 2.52 (m, 1H, H-7), 2.39 (s, 3H,  $\text{CH}_3$  *p*-Tol), 1.71 (brs, 1H, OH), 1.54–1.39 (m, 4H), 1.21 (s, 3H,  $\text{CH}_3$ ), 1.19 (s, 3H,  $\text{CH}_3$ ), 0.95 (t, 3H,  $J$  = 7.2 Hz,  $\text{CH}_3$ ).  $^{13}\text{C}\{^1\text{H}\}$  NMR (100 MHz), HSQC, HMBC  $\delta$  142.6, 142.4, 140.7, 140.0, 138.4, 129.8 (2C), 124.4 (2C), 118.0, 71.0, 31.7, 29.7, 29.5, 28.7, 22.5, 21.5, 14.0. IR (film): 3401, 2962, 2928, 2872, 1631, 1597, 1492, 1464, 1376, 1232, 1157, 1082, 1038, 966, 808, 623, 573, 503  $\text{cm}^{-1}$ . HRMS (ESI)  $m/z$  calcd for  $\text{C}_{18}\text{H}_{26}\text{NaO}_2\text{S}$   $[\text{M} + \text{Na}]^+$  329.1546; found 329.1543.

**(3*E*,5*E*)-2-Methyl-5-((*R*)-*p*-tolylsulfinyl)deca-3,5-dien-2-ol, (*E,E*)-1d.** From (*S,Z*)-1-((1-iodohex-1-en-1-yl)sulfinyl)-4-methylbenzene<sup>11</sup> (623 mg, 1.789 mmol), (*E*)-2-methyl-4-(tributylstannyl)but-3-en-2-ol (872 mg, 2.326 mmol), and  $\text{Pd}(\text{CH}_3\text{CN})_2\text{Cl}_2$  (46 mg, 0.179 mmol) in DMF (4.5 mL) according to method B (24 h), (*E,E*)-1d was obtained. Purification by column chromatography (20–60% EtOAc-hexane) afforded (*E,E*)-1d (384 mg, 1.252 mmol, yield: 70%) as a brown oil. Data for (*E,E*)-1d:  $R_f$  0.40 (20% EtOAc-hexane).  $[\alpha]_D^{20}$  +81.1 ( $c$  = 0.84).  $^1\text{H}$  NMR (400 MHz)  $\delta$  7.45 (d, 2H,  $J$  = 8.0 Hz), 7.21 (d, 2H,  $J$  = 8.0 Hz), 6.46 (t, 1H,  $J$  = 7.6 Hz), 6.12 (d, 1H,  $J$  = 16.2 Hz), 6.00 (d, 1H,  $J$  = 16.2 Hz), 2.35 (s, 3H), 2.33–2.26 (m, 2H), 1.92 (brs, 1H), 1.51–1.42 (m, 2H), 1.39–1.30 (m, 2H), 1.20 (s, 3H), 1.19 (s, 3H), 0.90 (t, 3H,  $J$  = 7.3 Hz).  $^{13}\text{C}\{^1\text{H}\}$  NMR (100 MHz)  $\delta$  143.7, 141.4, 140.8, 140.7, 135.0, 129.7 (2C), 125.6 (2C), 115.9, 71.0, 31.2, 29.8, 29.7, 28.1, 22.4, 21.5, 14.0. HRMS (ESI)  $m/z$  calcd for  $\text{C}_{18}\text{H}_{26}\text{NaO}_2\text{S}$   $[\text{M} + \text{Na}]^+$  329.1546; found 329.1557.

**(2*E*,4*Z*)-8-((tert-Butyldiphenylsilyl)oxy)-4-((*R*)-*p*-tolylsulfinyl)octa-2,4-dien-1-ol, (*E,Z*)-1e.** From (*S,E*)-tert-butyl((5-iodo-5-(*p*-tolylsulfinyl)pent-4-en-1-yl)oxy)diphenylsilane<sup>18</sup> (182 mg, 0.309 mmol), (*E*)-3-(tributylstannyl)prop-2-en-1-ol (140 mg, 0.402 mmol),<sup>22</sup> BHT (68 mg, 0.309 mmol),  $\text{Ph}_3\text{As}$  (10 mg, 0.031 mmol), and  $\text{Pd}_2(\text{dba})_3\cdot\text{CHCl}_3$  (16 mg, 0.015 mmol) in THF (10 mL) according to method A (20 h), (*E,Z*)-1e was obtained. Purification by column chromatography (40–50%  $\text{Et}_2\text{O}$ - $\text{CH}_2\text{Cl}_2$ ) afforded (*E,Z*)-1e (132 mg, 0.254 mmol, yield: 82%) as a brown oil. Data for (*E,Z*)-1e:  $R_f$  0.38 (80%  $\text{Et}_2\text{O}$ - $\text{CH}_2\text{Cl}_2$ ).  $[\alpha]_D^{20}$  –74.2 ( $c$  = 1.02).  $^1\text{H}$  NMR (400 MHz)  $\delta$  7.67 (dm, 4H,  $J$  = 7.8 Hz), 7.46–7.35 (m, 8H), 7.25 (dm, 2H,  $J$  = 7.5 Hz), 6.23 (t, 1H,  $J$  = 7.9 Hz), 6.17–6.04 (m, 2H), 4.09 (m, 2H), 3.75 (m, 2H), 2.84–2.63 (m, 2H), 2.39 (s, 3H), 1.79–1.70 (m, 3H), 1.06 (s, 9H).  $^{13}\text{C}\{^1\text{H}\}$  NMR (100 MHz)  $\delta$  142.7, 140.8, 139.8, 138.0, 135.70 (2C), 135.68 (2C), 133.9, 133.8 (2C), 130.0



(2C), 129.83, 129.82, 127.8 (4C), 124.4 (2C), 121.7, 63.3, 63.2, 32.4, 27.0 (3C), 25.8, 21.5, 19.4. HRMS (ESI)  $m/z$  calcd for  $C_{31}H_{39}O_3SSi$   $[M + H]^+$  519.2384; found 519.2375.

**(2E,4Z)-9-((tert-Butyldiphenylsilyl)oxy)-4-((R)-p-tolylsulfinyl)-nona-2,4-dien-1-ol, (E,Z)-1f.** From (S,E)-tert-butyl((6-iodo-6-(p-tolylsulfinyl)hex-5-en-1-yl)oxy)diphenylsilane (378 mg, 0.629 mmol), (E)-3-(tributylstannyl)prop-2-en-1-ol<sup>21</sup> (290 mg, 0.834 mmol), BHT (142 mg, 0.642 mmol),  $Ph_3As$  (20 mg, 0.064 mmol), and  $Pd_2(dba)_3 \cdot CHCl_3$  (17 mg, 0.016 mmol) in THF (7 mL) according to method A (20 h), (E,Z)-1f was obtained. Purification by column chromatography (40–50% EtOAc-hexane) afforded (E,Z)-1f (285 mg, 0.530 mmol, yield: 85%) as a brown oil. Data for (E,Z)-1f:  $R_f$  0.30 (40% EtOAc-hexane).  $[\alpha]_D^{20} -75.1$  ( $c = 0.76$ ).  $^1H$  NMR (400 MHz)  $\delta$  7.67 (dm, 4H,  $J = 7.7$  Hz), 7.45–7.35 (m, 8H), 7.26 (d, 2H,  $J = 8.2$  Hz), 6.23 (t, 1H,  $J = 7.8$  Hz), 6.19–6.05 (m, 2H), 4.09 (brs, 2H), 3.71 (m, 2H), 2.74–2.64 (m, 1H), 2.58–2.49 (m, 1H), 2.38 (s, 3H), 2.00 (brs, 1H), 1.64 (m, 4H), 1.06 (s, 9H).  $^{13}C\{^1H\}$  NMR (100 MHz)  $\delta$  142.5, 140.8, 139.7, 138.4, 135.7 (4C), 134.0, 133.9 (2C), 130.0 (2C), 129.7 (2C), 127.8 (4C), 124.3 (2C), 121.6, 63.5, 63.2, 32.2, 28.8, 27.0 (3C), 26.0, 21.5, 19.3. HRMS (ESI)  $m/z$  calcd for  $C_{32}H_{41}O_3SSi$   $[M + H]^+$  533.2540; found 533.2528.

**(3E,5Z)-10-((tert-Butyldiphenylsilyl)oxy)-2-methyl-5-((R)-p-tolylsulfinyl)deca-3,5-dien-2-ol, (E,Z)-1g.** From (S,E)-tert-butyl((6-iodo-6-(p-tolylsulfinyl)hex-5-en-1-yl)oxy)diphenylsilane (360 mg, 0.597 mmol), (E)-2-methyl-4-(tributylstannyl)but-3-en-2-ol (291 mg, 0.776 mmol), and  $Pd(CH_3CN)_2Cl_2$  (16 mg, 0.060 mmol) in DMF (1.8 mL) according to method B (18 h), (E,Z)-1g was obtained. Purification by column chromatography (20–40% EtOAc-hexane) afforded (E,Z)-1g (303 mg, 0.540 mmol, yield: 90%) as a brown oil. Data for (E,Z)-1g:  $R_f$  0.47 (60% EtOAc-hexane).  $[\alpha]_D^{20} +96.7$  ( $c = 0.89$ ).  $^1H$  NMR (400 MHz)  $\delta$  7.67 (dm, 4H,  $J = 7.5$  Hz), 7.44–7.36 (m, 8H), 7.25 (d, 2H,  $J = 7.5$  Hz), 6.17 (t, 1H,  $J = 7.7$  Hz), 6.14–6.05 (m, 2H), 3.70 (m, 2H), 2.74–2.64 (m, 1H), 2.58–2.50 (m, 1H), 2.38 (s, 3H), 1.64 (m, 5H), 1.21 (s, 3H), 1.20 (s, 3H), 1.06 (s, 9H).  $^{13}C\{^1H\}$  NMR (100 MHz)  $\delta$  142.8, 142.4, 140.7, 140.0, 138.1, 135.7 (4C), 134.0 (2C), 129.81 (2C), 129.75 (2C), 127.8 (4C), 124.4 (2C), 118.0, 71.1, 63.5, 32.2, 29.7, 29.6, 28.8, 27.0 (3C), 26.0, 21.5, 19.4. HRMS (ESI)  $m/z$  calcd for  $C_{34}H_{45}O_3SSi$   $[M + H]^+$  561.2853; found 561.2858.

**(3E,5Z)-5-((R)-p-Tolylsulfinyl)deca-3,5-dien-1-ol, (E,Z)-1i.** From (S,E)-1-((1-iodohex-1-en-1-yl)sulfinyl)-4-methylbenzene<sup>18</sup> (3.01 g, 8.66 mmol), (E)-4-(tributylstannyl)but-3-en-1-ol (3.90 g, 10.39 mmol), BHT (1.91 g, 8.66 mmol),  $Ph_3As$  (520 mg, 1.73 mmol), and  $Pd_2(dba)_3 \cdot CHCl_3$  (448 mg, 0.43 mmol) in THF (87 mL) according to method A (18 h), (E,Z)-1i was obtained. Purification by column chromatography (30–80% EtOAc-hexane) afforded (E,Z)-1i (2.26 g, 7.73 mmol, yield: 89%) as a brown oil. Data for (E,Z)-1i:  $R_f$  0.27 (80% EtOAc-hexane).  $[\alpha]_D^{20} -155.0$  ( $c = 0.66$ ).  $^1H$  NMR (300 MHz)  $\delta$  7.42 (d, 2H,  $J = 8.3$  Hz), 7.28 (d, 2H,  $J = 8.3$  Hz), 6.19 (t, 1H,  $J = 7.9$  Hz), 5.95–5.89 (m, 2H), 3.58–3.46 (m, 2H), 2.80–2.64 (m, 1H), 2.58–2.45 (m, 1H), 2.39 (s, 3H), 2.29–2.21 (m, 2H), 1.59–1.36 (m, 5H), 0.95 (t, 3H,  $J = 7.1$  Hz).  $^{13}C\{^1H\}$  NMR (75 MHz)  $\delta$  142.5, 140.6, 139.5, 137.9, 132.5, 129.7 (2C), 124.1 (2C), 123.0, 61.2, 36.4, 31.5, 28.5, 22.3, 21.2, 13.8. HRMS (ESI)  $m/z$  calcd for  $C_{17}H_{24}NaO_2S$   $[M + Na]^+$  315.1395; found 315.1389.

**(4E,6Z)-6-((R)-p-Tolylsulfinyl)undeca-4,6-dien-1-ol, (E,Z)-1j.** From (S,Z)-1-((1-iodohex-1-en-1-yl)sulfinyl)-4-methylbenzene<sup>18</sup> (350 mg, 1.01 mmol), (E)-5-(tributylstannyl)pent-4-en-1-ol (490 mg, 1.31 mmol), BHT (222 mg, 1.01 mmol),  $Ph_3As$  (31 mg, 0.101 mmol), and  $Pd_2(dba)_3 \cdot CHCl_3$  (52 mg, 0.05 mmol) in THF (15 mL) according to method A (24 h), (E,Z)-1j was obtained. Purification by column chromatography (20–80% EtOAc-hexane) afforded (E,Z)-1j (210 mg, 0.685 mmol, yield: 68%) as a brown oil. Data for (E,Z)-1j:  $R_f$  0.36 (80% EtOAc-hexane).  $[\alpha]_D^{20} -159.3$  ( $c = 1.00$ ).  $^1H$  NMR (400 MHz)  $\delta$  7.40 (dm, 2H,  $J = 8.3$  Hz), 7.27 (d, 2H,  $J = 8.2$  Hz), 6.15 (t, 1H,  $J = 7.8$  Hz), 5.99–5.82 (m, 2H), 3.47 (t, 2H,  $J = 6.4$  Hz), 2.74–2.64 (m, 1H), 2.54–2.44 (m, 1H), 2.38 (s, 3H), 2.07 (ap q, 2H,  $J = 7.1$  Hz), 1.85 (brs, 1H), 1.57–1.38 (m, 6H), 0.94 (t, 3H,  $J = 7.2$  Hz).  $^{13}C\{^1H\}$  NMR (100 MHz)  $\delta$  143.0, 140.6, 140.0, 137.4, 135.4, 129.8 (2C), 124.4 (2C), 121.4, 62.0, 31.82, 31.76, 29.5, 28.6, 22.5, 21.4, 14.0.

HRMS (ESI)  $m/z$  calcd for  $C_{18}H_{27}O_2S$   $[M + H]^+$  307.1726, found 307.1717.

**(2E,4Z)-N,N-Diethyl-4-((R)-p-tolylsulfinyl)nona-2,4-dien-1-amine, (E,Z)-1l.** From (S,Z)-1-((1-iodohex-1-en-1-yl)sulfinyl)-4-methylbenzene<sup>18</sup> (300 mg, 0.861 mmol), (E)-N,N-diethyl-3-(tributylstannyl)prop-2-en-1-amine<sup>23</sup> (450 mg, 1.12 mmol), BHT (190 mg, 0.861 mmol),  $Ph_3As$  (26 mg, 0.086 mmol), and  $Pd_2(dba)_3 \cdot CHCl_3$  (45 mg, 0.043 mmol) in THF (15 mL) according to method A (20 h), (E,Z)-1l was obtained. Purification by column chromatography (0.5–4% MeOH- $CHCl_3$ ) afforded (E,Z)-1l (257 mg, 0.771 mmol, yield: 89%) as a brown oil. Data for (E,Z)-1l:  $R_f$  0.33 (10% MeOH- $CHCl_3$ ).  $[\alpha]_D^{20} +141.7$  ( $c = 1.00$ ).  $^1H$  NMR (400 MHz)  $\delta$  7.40 (dm, 2H,  $J = 8.2$  Hz), 7.26 (d, 2H,  $J = 8.2$  Hz), 6.22 (t, 1H,  $J = 7.8$  Hz), 6.07–5.89 (m, 2H), 3.05 (dd, 1H,  $J = 14.2$ , 6.1 Hz), 2.96 (dd, 1H,  $J = 14.2$ , 7.2 Hz), 2.76–2.67 (m, 1H), 2.56–2.47 (m, 1H), 2.37 (s, 3H), 2.35–2.23 (m, 4H), 1.55–1.39 (m, 4H), 0.95 (t, 3H,  $J = 7.2$  Hz), 0.89 (t, 6H,  $J = 7.2$  Hz).  $^{13}C\{^1H\}$  NMR (100 MHz)  $\delta$  142.8, 140.5, 140.2, 138.0, 132.4, 129.8 (2C), 124.4 (2C), 123.4, 55.3, 46.6 (2C), 31.8, 28.7, 22.5, 21.4, 14.0, 11.8 (2C). HRMS (ESI)  $m/z$  calcd for  $C_{20}H_{32}NOS$   $[M + H]^+$  334.2199; found 334.2204.

**1-Methyl-4-((R)-((2E,4Z)-nona-2,4-dien-4-yl)sulfinyl)benzene, (E,Z)-1m.** From (S,Z)-1-((1-iodohex-1-en-1-yl)sulfinyl)-4-methylbenzene<sup>18</sup> (65 mg, 0.186 mmol), (E)-prop-1-en-1-ylboronic acid (32 mg, 0.373 mmol) [previously obtained by treatment of *trans*-1-propenylboronic acid MIDA ester with an aqueous solution of NaOH],<sup>24</sup> CsF (113 mg, 0.744 mmol), and  $Pd(PPh_3)_4$  (22 mg, 0.019 mmol) in THF (3 mL) according to method C (17 h), (E,Z)-1m was obtained. Purification by column chromatography (5–20% EtOAc-hexane) afforded (E,Z)-1m (44 mg, 0.168 mmol, yield: 90%) as an orange oil. Data for (E,Z)-1m:  $R_f$  0.37 (20% EtOAc-hexane).  $[\alpha]_D^{20} -159.6$  ( $c = 1.10$ ).  $^1H$  NMR (400 MHz), COSY  $\delta$  7.42 (d, 2H,  $J = 8.3$  Hz), 7.27 (d, 2H,  $J = 8.3$  Hz), 6.14 (t, 1H,  $J = 7.9$  Hz), 6.03–5.95 (m, 1H), 5.84 (brd, 1H,  $J = 15.6$  Hz), 2.74–2.65 (m, 1H), 2.54–2.44 (m, 1H), 2.39 (s, 3H), 1.66 (dd, 3H,  $J = 6.6$ , 1.4 Hz), 1.54–1.36 (m, 4H), 0.94 (t, 3H,  $J = 7.2$  Hz).  $^{13}C\{^1H\}$  NMR (100 MHz), HSQC, HMBC  $\delta$  143.2, 140.5, 140.2, 136.9, 130.8, 129.8 (2C), 124.4 (2C), 122.0, 31.8, 28.6, 22.5, 21.5, 18.7, 14.0. IR (film): 2962, 2923, 2868, 1643, 1490, 1449, 1081, 1048, 960, 807, 752, 623, 554, 499  $cm^{-1}$ . HRMS (ESI)  $m/z$  calcd for  $C_{16}H_{23}OS$   $[M + H]^+$  263.1464; found 263.1461.

**(S,Z)-1-((1-(Cyclohex-1-en-1-yl)hex-1-en-1-yl)sulfinyl)-4-methylbenzene, (Z)-1n.** From (S,Z)-1-((1-iodohex-1-en-1-yl)sulfinyl)-4-methylbenzene<sup>18</sup> (250 mg, 0.718 mmol), commercially available cyclohex-1-en-1-ylboronic acid (181 mg, 1.436 mmol), CsF (436 mg, 2.872 mmol), and  $Pd(PPh_3)_4$  (166 mg, 0.144 mmol) in THF (10 mL) according to method C (18 h), (Z)-1n was obtained. Purification by column chromatography (10–40% EtOAc-hexane) afforded (Z)-1n (212 mg, 0.701 mmol, yield: 98%) as a brown oil. Data for (Z)-1n:  $R_f$  0.22 (2% EtOAc- $CH_2Cl_2$ ).  $[\alpha]_D^{20} -44.9$  ( $c = 1.00$ ).  $^1H$  NMR (400 MHz), COSY  $\delta$  7.39 (d, 2H,  $J = 8.4$  Hz), 7.24 (d, 2H,  $J = 8.2$  Hz), 6.03 (dd, 1H,  $J = 8.4$ , 7.1 Hz), 5.76–5.73 (m, 1H), 2.74–2.64 (m, 1H), 2.58–2.49 (m, 1H), 2.38 (s, 3H), 1.98–1.88 (m, 3H), 1.67–1.57 (m, 1H), 1.52–1.36 (m, 8H), 0.93 (t, 3H,  $J = 7.4$  Hz).  $^{13}C\{^1H\}$  NMR (100 MHz), HSQC  $\delta$  146.8, 140.5, 140.2, 138.9, 131.6, 129.8, 129.5 (2C), 124.5 (2C), 31.9, 29.4, 28.3, 25.6, 22.7, 22.4, 21.7, 21.5, 14.0. IR (film): 2929, 2852, 1624, 1594, 1492, 1446, 1084, 1045, 919, 840, 807, 705, 623, 535, 502  $cm^{-1}$ . HRMS (ESI)  $m/z$  calcd for  $C_{19}H_{27}OS$   $[M + H]^+$  303.1777; found 303.1778.

**(3E,5Z)-2,6-Dimethyl-5-((S)-p-tolylsulfinyl)deca-3,5-dien-2-ol, (E,Z)-1o.** From (S,E)-((1-iodo-2-methylhex-1-en-1-yl)sulfinyl)-benzene<sup>11</sup> (103 mg, 0.284 mmol), (E)-2-methyl-4-(tributylstannyl)-but-3-en-2-ol (139 mg, 0.370 mmol), BHT (63 mg, 0.284 mmol),  $Ph_3As$  (9 mg, 0.028 mmol), and  $Pd_2(dba)_3 \cdot CHCl_3$  (15 mg, 0.014 mmol) in THF (7 mL) according to method A (60 °C, 20 h), (E,Z)-1o was obtained. Purification by column chromatography (5–40% EtOAc-hexane) afforded (E,Z)-1o (71 mg, 0.222 mmol, yield: 78%) as a brown oil. Data for (E,Z)-1o:  $R_f$  0.25 (60% EtOAc-hexane).  $[\alpha]_D^{20} -66.9$  ( $c = 0.25$ ).  $^1H$  NMR (500 MHz)  $\delta$  7.36 (d, 2H,  $J = 7.9$  Hz), 7.24 (d, 2H,  $J = 7.8$  Hz), 5.89 (s, 2H), 2.79–2.62 (m, 2H), 2.38 (s, 3H), 1.92 (s, 3H), 1.68–1.33 (m, 5H), 1.18 (s, 3H), 1.14 (s, 3H), 0.97 (t, 3H,  $J = 7.2$  Hz).  $^{13}C\{^1H\}$  NMR (125 MHz)  $\delta$  149.1, 145.7,

140.4, 140.3, 137.1, 129.5 (2C), 124.7 (2C), 116.2, 71.1, 34.9, 31.3, 29.7, 29.6, 22.9, 21.4, 20.9, 14.1. HRMS (ESI)  $m/z$  calcd for  $C_{19}H_{28}NaO_2S$  [ $M + Na$ ]<sup>+</sup> 343.1702, found 343.1704.

**(2*E*,4*Z*)-3-Methyl-4-((*S*)-*p*-tolylsulfinyl)nona-2,4-dien-1-ol, (*E*,*Z*)-1p.** From (*S*,*Z*)-1-((1-iodohex-1-en-1-yl)sulfinyl)-4-methylbenzene (163 mg, 0.50 mmol), (*E*)-3-(tributylstannyl)but-2-en-1-ol<sup>25</sup> (235 mg, 0.65 mmol), and  $Pd(CH_3CN)_2Cl_2$  (26 mg, 0.10 mmol) in DMF (1.3 mL) according to method B (48 h), (*E*,*Z*)-1p was obtained. Purification by column chromatography (5–60% EtOAc-hexane) afforded (*E*,*Z*)-1p (84 mg, 0.287 mmol, yield: 58%) as a brown oil. Data for (*E*,*Z*)-1p:  $R_f$  0.30 (60% EtOAc-hexane).  $[\alpha]_D^{20}$  –134.2 ( $c$  = 0.83).  $^1H$  NMR (400 MHz)  $\delta$  7.39 (d, 2H,  $J$  = 8.7 Hz), 7.26 (d, 2H,  $J$  = 8.6 Hz), 6.11 (dd, 1H,  $J$  = 8.5, 7.1 Hz), 5.55 (td, 1H,  $J$  = 6.7, 1.3 Hz), 4.06 (m, 2H), 2.76–2.67 (m, 1H), 2.58–2.49 (m, 1H), 2.38 (s, 3H), 1.88 (brs, 1H), 1.55 (s, 3H), 1.53–1.38 (m, 4H), 0.95 (t, 3H,  $J$  = 7.2 Hz).  $^{13}C\{^1H\}$  NMR (100 MHz)  $\delta$  147.4, 140.6, 140.3, 140.0, 132.6, 131.7, 129.7 (2C), 124.4 (2C), 59.2, 31.7, 28.5, 22.5, 21.5, 17.8, 14.0. HRMS (ESI)  $m/z$  calcd for  $C_{17}H_{25}O_2S$  [ $M + H$ ]<sup>+</sup> 293.1570; found 293.1555.

**(3*E*,5*Z*)-6-Cyclohexyl-2-methyl-5-((*R*)-*p*-tolylsulfinyl)hexa-3,5-dien-2-ol, (*E*,*Z*)-1q.** From (*S*,*E*)-1-((2-cyclohexyl-1-iodovinyl)sulfinyl)-4-methylbenzene (240 mg, 0.600 mmol), (*E*)-2-methyl-4-(tributylstannyl)but-3-en-2-ol (313 mg, 0.833 mmol), BHT (141 mg, 0.641 mmol),  $Ph_3As$  (20 mg, 0.064 mmol), and  $Pd_2(dba)_3 \cdot CHCl_3$  (33 mg, 0.032 mmol) in THF (20 mL) according to method A (20 h), (*E*,*Z*)-1q was obtained. Purification by column chromatography (40–80% Et<sub>2</sub>O-hexane) afforded (*E*,*Z*)-1q (171 mg, 0.510 mmol, yield: 86%) as a white solid. Data for (*E*,*Z*)-1q:  $R_f$  0.30 (40% EtOAc-hexane).  $[\alpha]_D^{20}$  –71.6 ( $c$  = 0.76). Mp: 97–97 °C.  $^1H$  NMR (400 MHz)  $\delta$  7.40 (d, 2H,  $J$  = 8.2 Hz), 7.26 (d, 2H,  $J$  = 8.1 Hz), 6.11–5.99 (m, 3H), 3.08–2.98 (m, 1H), 2.38 (s, 3H), 1.88–1.66 (m, 6H), 1.42–1.30 (m, 2H), 1.27–1.20 (m, 2H), 1.19 (s, 3H), 1.17 (s, 3H).  $^{13}C\{^1H\}$  NMR (100 MHz)  $\delta$  143.8, 142.4, 140.7, 140.6, 139.9, 129.8 (2C), 124.6 (2C), 118.0, 71.0, 37.8, 33.12, 33.05, 29.6, 29.5, 25.8, 25.6, 25.4, 21.4. HRMS (ESI)  $m/z$  calcd for  $C_{20}H_{28}O_2S$  [ $M + H$ ]<sup>+</sup> 333.1883; found 333.1878.

**(2*E*,4*Z*)-4-((*R*)-*p*-Tolylsulfinyl)octa-2,4-diene-1,8-diol, (*E*,*Z*)-1r.** From (*E*,*Z*)-1e (208 mg, 0.4 mmol) in MeOH (2 mL) and acetyl chloride (9  $\mu$ L, 0.120 mmol) according to method D (20 h), (*E*,*Z*)-1r was obtained. Purification by column chromatography (100% EtOAc) afforded (*E*,*Z*)-1r (100 mg, 0.357 mmol, yield: 89%) as a colorless oil. Data for 1r:  $R_f$  0.12 (100% Et<sub>2</sub>OAc).  $[\alpha]_D^{20}$  –92.3 ( $c$  = 1.17).  $^1H$  NMR (400 MHz)  $\delta$  7.43 (brd, 2H,  $J$  = 7.3 Hz), 7.27 (brd, 2H,  $J$  = 7.3 Hz), 6.30–6.02 (m, 3H), 4.08 (brd, 2H,  $J$  = 4.3 Hz), 3.70 (brt, 2H,  $J$  = 5.8 Hz), 2.87–2.74 (m, 1H), 2.71–2.56 (m, 2H), 2.38 (s, 3H), 1.83–1.71 (m, 2H).  $^{13}C\{^1H\}$  NMR (100 MHz)  $\delta$  142.8, 141.0, 139.2, 138.3, 134.2, 130.0 (2C), 124.4 (2C), 121.9, 63.0, 61.4, 32.1, 25.4, 21.5. HRMS (ESI)  $m/z$  calcd for  $C_{15}H_{21}O_3S$  [ $M + H$ ]<sup>+</sup> 281.1206; found 281.1222.

**(2*E*,4*Z*)-4-((*R*)-*p*-Tolylsulfinyl)nona-2,4-diene-1,9-diol, (*E*,*Z*)-1s.** From (*E*,*Z*)-1f (207 mg, 0.388 mmol) in MeOH (2.4 mL) and acetyl chloride (8  $\mu$ L, 0.117 mmol) according to method D (20 h), (*E*,*Z*)-1s was obtained. Purification by column chromatography (100% EtOAc) afforded (*E*,*Z*)-1s (106 mg, 0.360 mmol, yield: 93%) as a colorless oil. Data for (*E*,*Z*)-1s:  $R_f$  0.10 (100% Et<sub>2</sub>OAc).  $[\alpha]_D^{20}$  –84.0 ( $c$  = 0.83).  $^1H$  NMR (400 MHz)  $\delta$  7.42 (brd, 2H,  $J$  = 8.2 Hz), 7.28 (brd, 2H,  $J$  = 8.1 Hz), 6.27–6.03 (m, 3H), 4.08 (brd, 2H,  $J$  = 5.1 Hz), 3.69 (m, 2H), 2.82–2.71 (m, 1H), 2.60–2.50 (m, 1H), 2.39 (s, 3H), 1.84 (brs, 2H), 1.72–1.57 (m, 4H).  $^{13}C\{^1H\}$  NMR (100 MHz)  $\delta$  142.7, 140.9, 139.6, 138.3, 134.1, 130.2 (2C), 124.4 (2C), 121.8, 63.3, 62.5, 32.2, 28.7, 25.8, 21.5. HRMS (ESI)  $m/z$  calcd for  $C_{16}H_{23}O_3S$  [ $M + H$ ]<sup>+</sup> 295.1362; found 295.1364.

**General Procedures for the Base-Promoted Sulfoxide-Sulfenate Rearrangement and for the Synthesis of 2-Methoxy-2-phenylacetates. Method E.** To a suspension of 6 equiv of NaH or KH (washed with hexanes) in toluene (10 mL/mmol of diene) under Ar and at rt was added <sup>1</sup>PrOH (2 equiv). After 10 min, the mixture was cooled to 0 °C and then a solution of the starting sulfinyl diene in toluene (15 mL/mmol) was added dropwise and the mixture was stirred to reach rt. When the starting material disappears (TLC), a

saturated solution of  $NH_4Cl$  was added (2 mL/mmol) and the aqueous layer was extracted with  $CH_2Cl_2$ , dried with  $Na_2SO_4$ , and evaporated under vacuum. The crude mixture was purified by column chromatography on silica gel using as eluent the mixtures of solvents indicated.

**Method F.** To a solution of 1.0 equiv of alcohol in  $CH_2Cl_2$  (20 mL/mmol of alcohol) were added (*R*)- or (*S*)-2-methoxy-2-phenylacetic acid (1.5–4.0 equiv), EDC·HCl [1-ethyl-3-(3-dimethylaminopropyl)carbodiimide hydrochloride, 1.5–4.0 equiv], and 0.1–0.2 equiv of dimethylaminopyridine (DMAP). The reaction was stirred at room temperature until disappearance of starting material (TLC) adding increasing amounts of reagents (up to 4.0 equiv) when necessary to reach completion. The mixture was then washed with  $H_2O$  (50 mL/mmol of alcohol), saturated  $NaHCO_3$  solution (50 mL/mmol of alcohol), and  $H_2O$  (50 mL/mmol of alcohol). The aqueous layers were extracted with  $CH_2Cl_2$  (1  $\times$  4 mL), and the combined organic layers were dried over  $Na_2SO_4$ , filtered, and concentrated under vacuum to obtain a crude product that was purified by column chromatography on silica gel. Integration of  $^1H$  NMR of the crude mixtures indicated the diastereomeric and enantiomeric ratios.

**(2*S*,3*E*,5*E*)-Nona-3,5-diene-1,2-diol, 4a.** From (*E*,*Z*)-1a (100 mg, 0.359 mmol) in toluene (3.6 mL), NaH (52 mg, 2.154 mmol), and <sup>1</sup>PrOH (55  $\mu$ L, 0.718 mmol) according to method E (2 h), 4a was obtained. Purification by column chromatography (20–80% Et<sub>2</sub>O- $CH_2Cl_2$ ) afforded 4a (35 mg, 0.224 mmol, yield: 62%) as a colorless oil. Alternatively from (*E*,*E*)-1b (29 mg, 0.104 mmol), following the same procedure (2 h), 4a was obtained (11 mg, 0.070 mmol, yield: 67%). Data for 4a:  $R_f$  0.21 (50% EtOAc-hexane).  $[\alpha]_D^{20}$  +9.5 ( $c$  = 0.51).  $^1H$  NMR (500 MHz) COSY  $\delta$  6.29 (dd, 1H,  $J$  = 15.4, 10.5 Hz, H-4), 6.02 (dd, 1H,  $J$  = 15.3, 10.5 Hz, H-5), 5.73 (apdt, 1H,  $J$  = 14.2, 7.1 Hz, H-6), 5.54 (dd, 1H,  $J$  = 15.3, 6.5 Hz, H-3), 4.28–4.25 (m, 1H, H-2), 3.65 (dd, 1H,  $J$  = 11.2, 3.6 Hz, H-1), 3.51 (dd, 1H,  $J$  = 11.7, 7.4 Hz, H-1), 2.15 (brs, 1H, OH), 2.07–2.04 (m, 2H, H-7), 1.63 (brs, 1H, OH), 1.43–1.39 (m, 2H, H-8), 0.90 (t, 3H,  $J$  = 7.4 Hz, H-9).  $^{13}C\{^1H\}$  NMR (125 MHz)  $\delta$  136.5, 133.1, 129.5, 128.7, 73.1, 66.6, 34.8, 22.5, 13.8. IR (film): 3367, 2925, 1660, 1450, 1379, 1338, 1263, 1075, 988, 872, 809, 741, 586  $cm^{-1}$ . HRMS (ESI)  $m/z$  calcd for  $C_9H_{16}NaO_2$  [ $M + Na$ ]<sup>+</sup> 179.1043; found 179.1041.

**(2*S*,3*E*,5*E*)-Nona-3,5-diene-1,2-diyl (2*S*,2'*S*)-bis(2-Methoxy-2-phenylacetate), 6a and (2*R*,3*E*,5*E*)-Nona-3,5-diene-1,2-diyl (2*S*,2'*S*)-bis(2-Methoxy-2-phenylacetate), 7a.** From 4a (4 mg, 0.026 mmol), generated from (*E*,*Z*)-1a, in  $CH_2Cl_2$  (1.0 mL), (*S*)-(+)-2-methoxy-2-phenylacetic acid (18 mg, 0.104 mmol), EDC·HCl (20 mg, 0.104 mmol), and DMAP (0.4 mg, 0.0026 mmol) according to method F (20 h), a 93:7 mixture 6a:7a was obtained. Purification by column chromatography (5–10% EtOAc-hexane) afforded 6a (6 mg, 0.013 mmol, 51%), a mixture 6a:7a (1 mg, 0.002 mmol, 8%), and 7a (1 mg, 0.002 mmol, 8%) as colorless oils (67% combined yield). From 4a (10 mg, 0.058 mmol), generated from (*E*,*E*)-1b, in  $CH_2Cl_2$  (3 mL), (*S*)-(+)-2-methoxy-2-phenylacetic acid (29 mg, 0.173 mmol), EDC·HCl (33 mg, 0.173 mmol), and DMAP (0.7 mg, 0.006 mmol) according to method F (20 h), a 98:2 mixture 6a:7a was obtained (22 mg, 0.049 mmol, yield: 85%). Data for major 6a:  $R_f$  0.27 (20% EtOAc-hexane).  $[\alpha]_D^{20}$  +66.5 ( $c$  = 0.71).  $^1H$  NMR (400 MHz), COSY  $\delta$  7.48–7.42 (m, 2H, ArH), 7.41–7.35 (m, 2H, ArH), 7.34–7.27 (m, 6H, ArH), 6.19 (dd, 1H,  $J$  = 15.3, 10.4 Hz, H-4), 5.90 (dd, 1H,  $J$  = 15.3, 10.4 Hz, H-5), 5.69 (dt, 1H,  $J$  = 14.0, 6.8 Hz, H-6), 5.59–5.52 (m, 1H, H-2), 5.32 (dd, 1H,  $J$  = 15.3, 7.3 Hz, H-3), 4.74 (s, 1H, H- $\alpha$ ), 4.49 (s, 1H, H- $\alpha$ ), 4.28 (dd, 1H,  $J$  = 11.8, 3.8 Hz, H-1), 3.93 (dd, 1H,  $J$  = 11.8, 7.5 Hz, H-1), 3.36 (s, 3H, OMe), 3.33 (s, 3H, OMe), 2.05 (m, 2H, H-7), 1.40 (m, 2H, H-8), 0.90 (t, 3H,  $J$  = 7.3 Hz, H-9).  $^{13}C\{^1H\}$  NMR (100 MHz), HSQC  $\delta$  170.3, 170.0, 138.0 (C-6), 136.4 (C-4), 136.2, 135.8, 129.0, 128.9, 128.84, 128.77 (2C), 128.7 (2C), 127.4 (2C), 127.3 (2C), 122.7 (C-3), 82.7, 82.2, 72.8 (C-2), 65.2 (C-1), 57.6, 57.5, 34.8, 22.3, 13.8. IR (film): 3064, 2959, 2931, 1753, 1659, 1495, 1455, 1352, 1266, 1199, 1174, 1115, 993, 852, 736, 698, 606  $cm^{-1}$ . HRMS (ESI)  $m/z$  calcd for  $C_{27}H_{36}NO_6$  [ $M + NH_4$ ]<sup>+</sup> 470.2537; found 470.2537.  $\Delta H_1$  = 4.28 – 3.93 = +0.35 ppm;  $\Delta H_\alpha$  = 4.74 – 4.49 = +0.25 ppm. Data for minor 7a:  $R_f$  0.19 (20% EtOAc-hexane).  $[\alpha]_D^{20}$  +39.0 ( $c$  = 0.10).  $^1H$  NMR (500 MHz)  $\delta$  7.38–7.34



(m, 10 H, ArH), 5.83–5.74 (m, 2H, H-4, H-5), 5.50–5.44 (m, 2H, H-2, H-6), 5.21 (dd, 1H,  $J = 14.7$ , 6.4 Hz, H-3), 4.69 (s, 1H, H- $\alpha$ ), 4.65 (s, 1H, H- $\alpha$ ), 4.24 (dd, 1H,  $J = 11.9$ , 3.7 Hz, H-1), 4.16 (dd, 1H,  $J = 11.9$ , 7.2 Hz, H-1), 3.38 (s, 6H, OMe), 2.01–1.97 (m, 2H, H-7), 1.39–1.35 (m, 2H, H-8), 0.88 (t, 3H,  $J = 7.1$  Hz, H-9).  $^{13}\text{C}\{^1\text{H}\}$  NMR (125 MHz)  $\delta$  170.4, 169.7, 137.6, 136.3, 136.1, 134.8, 129.0 (2C), 128.9, 128.84 (2C), 128.82 (2C), 127.6 (2C), 127.4 (2C), 122.5, 82.6, 82.5, 72.4, 65.3, 57.6, 57.5, 34.8, 22.4, 13.9. IR (film): 3032, 2958, 2930, 1754, 1659, 1495, 1455, 1258, 1198, 1173, 1116, 993, 851, 735, 698, 603  $\text{cm}^{-1}$ . HRMS (ESI)  $m/z$  calcd for  $\text{C}_{27}\text{H}_{36}\text{NO}_6$  [ $\text{M} + \text{NH}_4$ ] $^+$  470.2537, found 470.2544.  $\Delta H_1 = 4.24 - 4.16 = +0.08$  ppm;  $\Delta H_\alpha = 4.69 - 4.65 = +0.04$  ppm;  $\Delta H_3(6\text{SS}-7\text{RS}) = 5.32 - 5.21 = +0.11$  ppm.

(3*S*,4*E*,6*E*)-2-Methyldeca-4,6-diene-2,3-diol, **4b**. From (*E*,*Z*)-**1c** (500 mg, 1.63 mmol) in toluene (24 mL), NaH (235 mg, 9.80 mmol), and  $^i\text{PrOH}$  (0.249 mL, 3.26 mmol) according to method E (4 h), **4b** was obtained. Purification by column chromatography (20–70% EtOAc-hexane) afforded **4b** (218 mg, 1.18 mmol, yield: 73%). Alternatively from (*E*,*E*)-**1d** (100 mg, 0.46 mmol) following the same procedure **4b** (5 h) was obtained (57.6 mg, 0.32 mmol, yield: 68%). Data for **4b**:  $R_f$  0.38 (40% EtOAc-hexane).  $[\alpha]_D^{20} -27.2$  ( $c = 1.08$ ).  $^1\text{H}$  NMR (500 MHz), COSY  $\delta$  6.25 (dd, 1H,  $J = 15.3$ , 10.4 Hz), 6.03 (dd, 1H,  $J = 15.2$ , 10.4 Hz), 5.72 (m, 1H), 5.58 (dd, 1H,  $J = 15.4$ , 7.4 Hz), 3.91 (d, 1H,  $J = 7.4$  Hz), 2.18 (brs, 1H), 2.09–2.04 (m, 2H), 1.45–1.38 (m, 2H), 1.21 (s, 3H), 1.15 (s, 3H), 0.90 (t, 3H,  $J = 7.4$  Hz).  $^{13}\text{C}\{^1\text{H}\}$  NMR (125 MHz), HSQC  $\delta$  136.1, 133.9, 129.6, 128.8, 79.7, 73.1, 34.8, 26.5, 24.0, 22.5, 13.9. IR (film): 3401, 2963, 2873, 1659, 1464, 1379, 1166, 1093, 1028, 989, 896, 854, 809, 739, 606, 572  $\text{cm}^{-1}$ . HRMS (ESI)  $m/z$  calcd for  $\text{C}_{11}\text{H}_{20}\text{NaO}_2$  [ $\text{M} + \text{Na}$ ] $^+$  207.1355; found 207.1363.

(3*S*,4*E*,6*E*)-2-Hydroxy-2-methyldeca-4,6-dien-3-yl (*S*)-2-Methoxy-2-phenylacetate, **6b** and (3*S*,4*E*,6*E*)-2-Hydroxy-2-methyldeca-4,6-dien-3-yl (*R*)-2-Methoxy-2-phenylacetate, **6b'**. From **4b** (5 mg, 0.027 mmol), generated from (*E*,*Z*)-**1c**, in  $\text{CH}_2\text{Cl}_2$  (1.0 mL), (*S*)-(-)-2-methoxy-2-phenylacetic acid (9 mg, 0.054 mmol), EDC·HCl (10 mg, 0.054 mmol), and DMAP (0.7 mg, 0.0054 mmol) according to method F (24 h), a 95:5 mixture **6b**:**7b** was obtained. Purification by column chromatography (20–40% EtOAc-hexane) afforded **6b** (4.5 mg, 0.014 mmol, 52%) and mixture **6b**:**7b** (1 mg, 0.002 mmol, 11%) as colorless oils (63% combined yield). Also from **4b** (7 mg, 0.038 mmol), generated from (*E*,*Z*)-**1c**, in  $\text{CH}_2\text{Cl}_2$  (1.5 mL), (*R*)-(+)-2-methoxy-2-phenylacetic acid (13 mg, 0.076 mmol), EDC·HCl (15 mg, 0.076 mmol), and DMAP (0.9 mg, 0.0076 mmol) according to method F (7 h), a 95:5 mixture **6b'**:**7b'** was obtained. Purification by column chromatography (20–40% EtOAc-hexane) afforded **6b'** (6 mg, 0.018 mmol, 48%) and mixture **6b'**:**7b'** (2 mg, 0.006 mmol, 16%) as colorless oils (64% combined yield). Alternatively from **4b**, generated from (*E*,*E*)-**1d**, (*S*)-(+)-2-methoxy-2-phenylacetic acid a 95:5 mixture of the diastereomeric esters **6b**:**7b** was obtained as colorless oils. Data for major **6b**:  $R_f$  0.52 (40% EtOAc-hexane).  $[\alpha]_D^{20} +38.3$  ( $c = 0.38$ ).  $^1\text{H}$  NMR (400 MHz), COSY  $\delta$  7.47–7.43 (m, 2H, ArH), 7.40–7.31 (m, 3H, ArH), 6.26 (dd, 1H,  $J = 15.5$ , 10.5 Hz, H-4), 5.99 (dd, 1H,  $J = 14.9$ , 10.5 Hz, H-5), 5.73 (dt, 1H,  $J = 15.3$ , 6.4 Hz, H-6), 5.50 (dd, 1H,  $J = 15.3$ , 8.2 Hz, H-4), 5.11 (d, 1H,  $J = 8.3$  Hz), 4.78 (s, 1H, H- $\alpha$ ), 3.42 (s, 3H, OMe), 2.08–2.03 (m, 2H), 1.57 (br s, 1H), 1.46–1.40 (m, 2H), 0.98 (s, 3H), 0.92 (s, 3H), 0.90 (t, 3H,  $J = 7.3$  Hz).  $^{13}\text{C}\{^1\text{H}\}$  NMR (100 MHz), HSQC  $\delta$  169.8, 137.4, 136.7, 136.4, 129.3, 129.1, 129.0 (2C), 127.4 (2C), 124.0, 82.7, 81.7, 72.3, 57.5, 34.9, 25.8, 24.8, 22.4, 13.9. IR (film): 3474, 2962, 2932, 1746, 1658, 1495, 1456, 1377, 1260, 1177, 1116, 992, 735, 699  $\text{cm}^{-1}$ . HRMS (ESI)  $m/z$  calcd for  $\text{C}_{20}\text{H}_{28}\text{NaO}_4$  [ $\text{M} + \text{Na}$ ] $^+$  355.1880; found 355.1877. Data for major **6b'**:  $R_f$  0.50 (40% EtOAc-hexane).  $[\alpha]_D^{20} -62.5$  ( $c = 0.42$ ).  $^1\text{H}$  NMR (400 MHz), COSY  $\delta$  7.47–7.43 (dm, 2H,  $J = 7.4$  Hz), 7.39–7.33 (m, 3H), 5.93–5.84 (m, 2H), 5.53 (m, 1H), 5.39 (m, 1H, H-4), 5.15 (d, 1H,  $J = 7.1$  Hz), 4.82 (s, 1H, H- $\alpha$ ), 3.43 (s, 3H, OMe), 2.03–1.98 (m, 2H), 1.62 (br s, 1H), 1.42–1.33 (m, 2H), 1.15 (s, 3H), 1.14 (s, 3H), 0.89 (t, 3H,  $J = 7.1$  Hz).  $^{13}\text{C}\{^1\text{H}\}$  NMR (100 MHz), HSQC  $\delta$  169.9, 137.0, 136.4, 135.5, 129.2, 128.9, 128.8 (2C), 127.3 (2C), 123.6 (C-4), 82.9, 81.3, 72.3, 57.6, 34.8, 26.2, 25.1, 22.4, 13.8. IR (film): 3474, 2962, 2932, 1746, 1658, 1495,

1456, 1377, 1260, 1177, 1116, 992, 735, 699  $\text{cm}^{-1}$ . HRMS (ESI)  $m/z$  calcd for  $\text{C}_{20}\text{H}_{28}\text{NaO}_4$  [ $\text{M} + \text{Na}$ ] $^+$  355.1880; found 355.1884.  $\Delta H_1(6\text{SS}-6'\text{SR}) = 0.92 - 1.14 = -0.22$  ppm;  $\Delta H_1(6\text{SS}-6'\text{SR}) = 0.98 - 1.15 = -0.17$  ppm;  $\Delta H_4(6\text{SS}-6'\text{SR}) = 5.50 - 5.39 = +0.11$  ppm.

(2*S*,3*E*,5*E*)-8-((*tert*-Butyldiphenylsilyl)oxy)octa-3,5-diene-1,2-diol, **4c**. From (*E*,*Z*)-**1e** (100 mg, 0.193 mmol) in toluene (2.9 mL), NaH (28 mg, 1.157 mmol), and  $^i\text{PrOH}$  (30  $\mu\text{L}$ , 0.386 mmol) according to method E (3 h), **4c** was obtained. Purification by column chromatography (20–60%  $\text{Et}_2\text{O}-\text{CH}_2\text{Cl}_2$ ) afforded **4c** (50 mg, 0.126 mmol, yield: 66%) as a colorless oil. Data for **4c**:  $R_f$  0.40 (20% EtOAc-hexane).  $[\alpha]_D^{20} +9.9$  ( $c = 0.92$ ).  $^1\text{H}$  NMR (400 MHz)  $\delta$  7.67–7.65 (m, 4H), 7.44–7.35 (m, 6H), 6.28 (dd, 1H,  $J = 15.3$ , 10.3 Hz), 6.06 (dd, 1H,  $J = 15.1$ , 10.3 Hz), 5.73 (dd, 1H,  $J = 15.3$ , 6.7 Hz), 5.55 (dd, 1H,  $J = 15.1$ , 6.5 Hz), 4.27 (m, 1H), 3.70 (t, 2H,  $J = 6.7$  Hz), 3.66 (dd, 1H,  $J = 11.2$ , 3.5 Hz), 3.50 (dd, 1H,  $J = 11.2$ , 7.3 Hz), 2.37–2.31 (m, 2H), 2.09 (brs, 1H), 1.96 (brs, 1H), 1.05 (s, 9H).  $^{13}\text{C}\{^1\text{H}\}$  NMR (100 MHz)  $\delta$  135.7 (4C), 134.0, 132.8, 132.6, 131.2, 129.7 (2C), 129.3, 127.8 (4C), 73.1, 66.6, 63.6, 36.1, 27.0 (3C), 19.4. HRMS (ESI)  $m/z$  calcd for  $\text{C}_{24}\text{H}_{32}\text{NaO}_3\text{Si}$  [ $\text{M} + \text{Na}$ ] $^+$  419.2013; found 419.2012.

(2*S*,3*E*,5*E*)-8-((*tert*-Butyldiphenylsilyl)oxy)octa-3,5-diene-1,2-diol (2*S*,2'*S*)-bis(2-Methoxy-2-phenylacetate), **6c** and (2*R*,3*E*,5*E*)-8-((*tert*-Butyldiphenylsilyl)oxy)octa-3,5-diene-1,2-diol (2*S*,2'*S*)-bis(2-Methoxy-2-phenylacetate), **7c**. From **4c** (6.4 mg, 0.016 mmol), generated from (*E*,*Z*)-**1e**, in  $\text{CH}_2\text{Cl}_2$  (1.7 mL), (*S*)-(+)-2-methoxy-2-phenylacetic acid (8 mg, 0.048 mmol), EDC·HCl (9 mg, 0.048 mmol) and DMAP (1 mg, 0.009 mmol) according to method F (23 h), a 92:8 mixture **6c**:**7c** was obtained. Purification by column chromatography (10–40%  $\text{Et}_2\text{O}$ -hexane) afforded **6c** (6 mg, 0.009 mmol, 55%), mixture **6c**:**7c** (1 mg, 0.001 mmol, 9%), and **7c** (1 mg, 0.001 mmol, 9%) as colorless oils (73% combined yield). Data for major **6c**:  $R_f$  0.34 (40%  $\text{Et}_2\text{O}$ -hexane).  $[\alpha]_D^{20} +59.2$  ( $c = 0.84$ ).  $^1\text{H}$  NMR (400 MHz)  $\delta$  7.62–7.60 (m, 6H), 7.39–7.22 (m, 14H), 6.13 (dd, 1H,  $J = 15.3$ , 10.3 Hz), 5.88 (dd, 1H,  $J = 15.3$ , 10.8 Hz), 5.64 (dt, 1H,  $J = 15.3$ , 7.0 Hz), 5.51 (m, 1H), 5.31 (dd, 1H,  $J = 15.3$ , 7.2 Hz), 4.70 (s, 1H, H- $\alpha$ ), 4.45 (s, 1H, H- $\alpha$ ), 4.23 (dd, 1H,  $J = 11.6$ , 3.9 Hz, H-1), 3.89 (dd, 1H,  $J = 11.6$ , 7.7 Hz, H-1), 3.65 (t, 2H,  $J = 6.6$  Hz), 3.32 (s, 3H), 3.29 (s, 3H), 2.27 (m, 2H), 1.01 (s, 9H).  $^{13}\text{C}\{^1\text{H}\}$  NMR (100 MHz)  $\delta$  170.3, 170.0, 136.3, 136.1, 135.7 (4C), 135.6, 134.2, 134.0, 130.7, 129.8 (2C), 128.89, 128.85, 128.78 (2C), 128.72 (2C), 127.8 (4C), 127.34 (2C), 127.30 (2C), 123.3, 82.7, 82.2, 72.7, 65.2, 63.4, 57.59, 57.55, 36.1, 27.0 (3C), 19.3. HRMS (ESI)  $m/z$  calcd for  $\text{C}_{42}\text{H}_{52}\text{NO}_7\text{Si}$  [ $\text{M} + \text{NH}_4$ ] $^+$  710.3508; found 710.3526.  $\Delta H_1 = 4.23 - 3.89 = +0.34$  ppm;  $\Delta H_\alpha = 4.70 - 4.45 = +0.25$  ppm. Partial data for minor **7c**:  $R_f$  0.22 (40%  $\text{Et}_2\text{O}$ -hexane).  $^1\text{H}$  NMR (400 MHz)  $\delta$  7.66–7.63 (m, 4H), 7.40–7.30 (m, 16H), 5.79 (m, 2H), 5.48 (m, 2H), 5.20 (dd, 1H,  $J = 14.5$ , 6.4 Hz), 4.68 (s, 1H, H- $\alpha$ ), 4.64 (s, 1H, H- $\alpha$ ), 4.24 (dd, 1H,  $J = 12.6$ , 3.6 Hz, H-1), 4.14 (dd, 1H,  $J = 12.0$ , 7.1 Hz, H-1), 3.67–3.61 (m, 2H), 3.37 (s, 6H, OMe), 2.36–2.17 (m, 2H), 1.04 (s, 9H). HRMS (ESI)  $m/z$  calcd for  $\text{C}_{42}\text{H}_{52}\text{NO}_7\text{Si}$  [ $\text{M} + \text{NH}_4$ ] $^+$  710.3508; found 710.3476.  $\Delta H_1 = 4.24 - 4.14 = +0.1$  ppm;  $\Delta H_\alpha = 4.68 - 4.64 = +0.04$  ppm;  $\Delta H_3(6\text{SS}-7\text{RS}) = 5.28 - 5.20 = +0.08$  ppm.

(2*S*,3*E*,5*E*)-9-((*tert*-Butyldiphenylsilyl)oxy)nona-3,5-diene-1,2-diol, **4d**. From (*E*,*Z*)-**1f** (500 mg, 0.938 mmol) in toluene (14 mL), NaH (135 mg, 5.63 mmol), and  $^i\text{PrOH}$  (0.143 mL, 1.876 mmol) according to method E (2 h), **4d** was obtained. Purification by column chromatography (10–50%  $\text{Et}_2\text{O}-\text{CH}_2\text{Cl}_2$ ) afforded **4d** (304 mg, 0.740 mmol, yield: 79%) as a colorless oil. Data for **4d**:  $R_f = 0.29$  (40%  $\text{Et}_2\text{O}-\text{CH}_2\text{Cl}_2$ ).  $[\alpha]_D^{20} +25.5$  ( $c = 0.33$ ).  $^1\text{H}$  NMR (400 MHz)  $\delta$  7.66 (dm, 4H,  $J = 7.9$  Hz), 7.44–7.36 (m, 6H), 6.27 (dd, 1H,  $J = 15.6$ , 10.3 Hz), 6.02 (dd, 1H,  $J = 14.6$ , 10.1 Hz), 5.71 (dt, 1H,  $J = 15.3$ , 7.0 Hz), 5.54 (dd, 1H,  $J = 15.6$ , 7.0 Hz), 4.28 (m, 1H), 3.67 (m, 3H), 3.51 (dd, 1H,  $J = 11.1$ , 7.0 Hz), 2.19 (m, 2H), 2.06 (brs, 1H), 1.92 (brs, 1H), 1.65 (m, 2H), 1.05 (s, 9H).  $^{13}\text{C}\{^1\text{H}\}$  NMR (100 MHz)  $\delta$  136.0, 135.7 (4C), 134.1, 133.0, 129.7 (2C), 129.6, 128.9, 127.8 (4C), 73.1, 66.6, 63.3, 32.1, 29.1, 27.0 (3C), 19.4. HRMS (ESI)  $m/z$  calcd for  $\text{C}_{25}\text{H}_{34}\text{NaO}_3\text{Si}$  [ $\text{M} + \text{Na}$ ] $^+$  433.2169; found 433.2156.

(2*S*,3*E*,5*E*)-9-((*tert*-Butyldiphenylsilyl)oxy)nona-3,5-diene-1,2-diol (2*S*,2'*S*)-bis(2-Methoxy-2-phenylacetate), **6d** and (2*R*,3*E*,5*E*)-9-

((*tert*-Butyldiphenylsilyloxy)nona-3,5-diene-1,2-diyl (2*S*,2'*S*)-bis(2-Methoxy-2-phenylacetate), **7d**). From **4d** (4.0 mg, 0.01 mmol), generated from (*E,Z*)-**1f**, in CH<sub>2</sub>Cl<sub>2</sub> (1.7 mL), (*S*)-(+)-2-methoxy-2-phenylacetic acid (5 mg, 0.03 mmol), EDC·HCl (5.6 mg, 0.03 mmol), and DMAP (0.25 mg, 0.002 mmol) according to method F (23 h), a 90:10 mixture **6d**:**7d** was obtained. Purification by column chromatography (20–50% Et<sub>2</sub>O-hexane) afforded **6d** (5 mg, 0.007 mmol, 71%), mixture **6d**:**7d** (0.5 mg), and **7d** (0.5 mg) as colorless oils (85% combined yield). Data for major **6d**: *R*<sub>f</sub> 0.30 (40% Et<sub>2</sub>O-hexane). [ $\alpha$ ]<sub>D</sub><sup>20</sup> +42.5 (*c* = 0.42). <sup>1</sup>H NMR (500 MHz)  $\delta$  7.65 (m, 4H), 7.46–7.30 (m, 16H), 6.16 (dd, 1H, *J* = 15.3, 10.2 Hz), 5.90 (dd, 1H, *J* = 14.9, 10.4 Hz), 5.67 (dt, 1H, *J* = 14.2, 6.2 Hz), 5.55 (m, 1H), 5.31 (dd, 1H, *J* = 15.7, 7.8 Hz), 4.74 (s, 1H, *H*- $\alpha$ ), 4.49 (s, 1H, *H*- $\alpha$ ), 4.27 (dd, 1H, *J* = 12.7, 3.5 Hz, *H*-1), 3.93 (dd, 1H, *J* = 12.7, 8.1 Hz, *H*-1), 3.66 (t, 2H, *J* = 8.1 Hz), 3.36 (s, 3H), 3.33 (s, 3H), 2.18 (m, 2H), 1.64 (m, 2H), 1.05 (s, 9H). <sup>13</sup>C{<sup>1</sup>H} NMR (125 MHz)  $\delta$  170.3, 170.0, 137.3, 136.3, 136.2, 135.73, 135.71 (4C), 134.1, 129.7 (2C), 129.1, 128.89, 128.85, 128.79 (2C), 128.7 (2C), 127.8 (4C), 127.4 (2C), 127.3 (2C), 122.8, 82.7, 82.2, 72.8, 65.2, 63.2, 57.60, 57.55, 32.0, 29.0, 27.0 (3C), 19.4. HRMS (ESI) *m/z* calcd for C<sub>43</sub>H<sub>54</sub>NO<sub>7</sub>Si [M + NH<sub>4</sub>]<sup>+</sup> 724.3664; found 724.3647.  $\Delta H_1$  = 4.27 – 3.93 = +0.34 ppm;  $\Delta H_\alpha$  = 4.74 – 4.49 = +0.25 ppm. Partial data for minor **7d**: *R*<sub>f</sub> 0.27 (20% Et<sub>2</sub>O-hexane). <sup>1</sup>H NMR (400 MHz)  $\delta$  7.66–7.63 (m, 4H), 7.40–7.30 (m, 16H), 5.80–5.74 (m, 2H), 5.49–5.44 (m, 2H), 5.19 (dd, 1H, *J* = 14.9, 6.3 Hz), 4.69 (s, 1H, *H*- $\alpha$ ), 4.65 (s, 1H, *H*- $\alpha$ ), 4.24 (dd, 1H, *J* = 11.7, 3.5 Hz, *H*-1), 4.17 (dd, 1H, *J* = 11.7, 7.1 Hz, *H*-1), 3.63 (t, 2H, *J* = 6.6 Hz), 3.38 (s, 6H, OMe), 2.17–2.08 (m, 2H), 1.62–1.58 (m, 2H), 1.04 (s, 9H).  $\Delta H_1$  = 4.24 – 4.17 = +0.07 ppm;  $\Delta H_\alpha$  = 4.69 – 4.65 = +0.04 ppm;  $\Delta H_3$ (6*SS*-7*RS*) = 5.31 – 5.19 = +0.12 ppm.

(3*S*,4*E*,6*E*)-10-((*tert*-Butyldiphenylsilyloxy)-2-methyldeca-4,6-diene-2,3-diol, **4e**). From (*E,Z*)-**1g** (110 mg, 0.196 mmol) in toluene (2.9 mL), NaH (28 mg, 1.177 mmol), and <sup>1</sup>PrOH (30  $\mu$ L, 0.392 mmol) according to method E (4 h), **4e** was obtained. Purification by column chromatography (10–30% Et<sub>2</sub>O-CH<sub>2</sub>Cl<sub>2</sub>) afforded **4e** (57 mg, 0.130 mmol, yield: 66%) as a colorless oil. Data for **4e**: *R*<sub>f</sub> 0.36 (40% Et<sub>2</sub>O-CH<sub>2</sub>Cl<sub>2</sub>). [ $\alpha$ ]<sub>D</sub><sup>20</sup> +22.7 (*c* = 0.42). <sup>1</sup>H NMR (500 MHz)  $\delta$  7.70–7.61 (m, 4H), 7.46–7.34 (m, 6H), 6.31–6.18 (m, 1H), 6.10–5.97 (m, 1H), 5.70 (dt, 1H, *J* = 14.6, 6.9 Hz), 5.58 (dd, 1H, *J* = 15.3, 7.4 Hz), 3.92 (d, 1H, *J* = 7.4 Hz), 3.67 (t, 2H, *J* = 6.3 Hz), 2.23–2.15 (m, 2H), 2.06 (s, 1H), 1.71–1.56 (m, 3H), 1.22 (s, 3H), 1.16 (s, 3H), 1.05 (s, 9H). <sup>13</sup>C{<sup>1</sup>H} NMR (125 MHz)  $\delta$  135.71 (4C), 135.69, 134.1, 133.78, 129.77, 129.7 (2C), 128.9, 127.8 (4C), 79.7, 73.1, 63.3, 32.2, 29.1, 27.0 (3C), 26.5, 24.0, 19.4. HRMS (ESI) *m/z* calcd for C<sub>27</sub>H<sub>38</sub>NaO<sub>3</sub>Si [M + Na]<sup>+</sup> 461.2482; found 461.2480.

(3*S*,4*E*,6*E*)-10-((*tert*-Butyldiphenylsilyloxy)-2-hydroxy-2-methyldeca-4,6-dien-3-yl (*S*)-2-methoxy-2-phenylacetate, **6e** and (3*S*,4*E*,6*E*)-10-((*tert*-Butyldiphenylsilyloxy)-2-hydroxy-2-methyldeca-4,6-dien-3-yl (*R*)-2-Methoxy-2-phenylacetate, **6e'**). From **4e** (5.0 mg, 0.011 mmol), generated from (*E,Z*)-**1g**, in CH<sub>2</sub>Cl<sub>2</sub> (1.5 mL), (*S*)-(+)-2-methoxy-2-phenylacetic acid (3.8 mg, 0.023 mmol), EDC·HCl (4.4 mg, 0.023 mmol), and DMAP (1 mg, 0.002 mmol) according to method F (23 h), a 95:5 mixture **6e**:**7e** was obtained. Purification by column chromatography (20–40% Et<sub>2</sub>O-hexane) afforded **6e** (5.5 mg, 0.009 mmol, 82%) and **7e** (0.5 mg) as colorless oils (89% combined yield). Similarly, from **4e** (5.0 mg, 0.011 mmol) and (*R*)-(-)-2-methoxy-2-phenylacetic acid (3.8 mg, 0.023 mmol), a 95:5 mixture **6e'**:**7e'** was obtained. Purification by column chromatography (10–60% Et<sub>2</sub>O-hexane) afforded **6e'** (4.7 mg, 0.008 mmol, 73%) and **7e'** (0.5 mg) as colorless oils (78% combined yield). Data for major **6e**: *R*<sub>f</sub> 0.40 (70% Et<sub>2</sub>O-hexane). [ $\alpha$ ]<sub>D</sub><sup>20</sup> +33.4 (*c* = 0.42). <sup>1</sup>H NMR (500 MHz)  $\delta$  7.66 (dd, 4H, *J* = 8.1, 1.5 Hz), 7.49–7.31 (m, 11H), 6.23 (dd, 1H, *J* = 15.3, 10.4 Hz), 5.99 (dd, 1H, *J* = 15.2, 10.4 Hz), 5.70 (dt, 1H, *J* = 14.6, 6.9 Hz), 5.50 (dd, 1H, *J* = 15.3, 8.0 Hz), 5.11 (d, 1H, *J* = 8.0 Hz), 4.78 (s, 1H), 3.66 (t, 2H, *J* = 6.2 Hz), 3.42 (s, 3H), 2.24–2.13 (m, 2H), 1.65 (dq, 2H, *J* = 7.7, 6.3 Hz), 1.31 (s, 1H), 1.05 (s, 9H), 0.98 (s, 3H), 0.93 (s, 3H). <sup>13</sup>C{<sup>1</sup>H} NMR (125 MHz)  $\delta$  169.8, 136.9, 136.7, 136.3, 135.7 (4C), 134.1, 129.7 (2C), 129.4, 129.1, 128.9 (2C), 127.8 (4C), 127.4 (2C), 124.1, 82.7, 81.6, 72.3, 63.3, 57.5, 32.1, 29.1, 27.0 (3C), 25.8, 24.8, 19.4. HRMS (ESI)

*m/z* calcd for C<sub>36</sub>H<sub>46</sub>NaO<sub>5</sub>Si [M + Na]<sup>+</sup> 609.3007, found 609.2983. Data for major **6e'**: *R*<sub>f</sub> 0.39 (80% Et<sub>2</sub>O-hexane). [ $\alpha$ ]<sub>D</sub><sup>20</sup> –13.3 (*c* = 0.33). <sup>1</sup>H NMR (300 MHz)  $\delta$  7.66 (dm, 4H, *J* = 7.7 Hz), 7.45–7.30 (m, 11H), 5.93–5.83 (m, 2H), 5.49 (m, 1H), 5.38 (m, 1H), 5.15 (d, 1H, *J* = 7.1 Hz), 4.82 (s, 1H), 3.64 (t, 2H, *J* = 6.3 Hz), 3.42 (s, 3H), 2.14 (q, 2H, *J* = 7.2 Hz), 1.66–1.57 (m, 3H), 1.14 (s, 6H), 1.06 (s, 9H). <sup>13</sup>C{<sup>1</sup>H} NMR (125 MHz)  $\delta$  169.9, 136.5, 136.4, 135.71 (4C), 135.69, 135.4, 134.1, 129.7 (2C), 129.4, 128.9, 128.8 (2C), 127.7 (4C), 127.3 (2C), 123.8, 82.9, 81.3, 72.3, 63.3, 57.6, 32.1, 29.0, 27.0 (3C), 26.2, 25.1, 19.4. HRMS (ESI) *m/z* calcd for C<sub>36</sub>H<sub>46</sub>NaO<sub>5</sub>Si [M + Na]<sup>+</sup> 609.3007, found 609.2979.  $\Delta H_1$ (6*SS*-6'*SR*) = 0.93 – 1.14 = –0.21 ppm;  $\Delta H_1$ (6*SS*-6'*SR*) = 0.98 – 1.14 = –0.16 ppm;  $\Delta H_4$ (6*SS*-6') = 5.50 – 5.38 = +0.12 ppm.

(2*S*,3*E*,5*E*)-5-(Cyclohex-2-en-1-ylidene)pent-3-ene-1,2-diol, **4f**. From (*E,Z*)-**1h** (40 mg, 0.132 mmol) in toluene (2.4 mL), KH (32 mg, 0.794 mmol), and <sup>1</sup>PrOH (20  $\mu$ L, 0.264 mmol) at 0 °C, according to method E (3 h), **4f** was obtained. Purification by column chromatography (40–100% Et<sub>2</sub>O-CH<sub>2</sub>Cl<sub>2</sub>) afforded **4f** (10 mg, 0.055 mmol, yield: 42%). Data for **4f**: *R*<sub>f</sub> 0.34 (80% Et<sub>2</sub>O-CH<sub>2</sub>Cl<sub>2</sub>). <sup>1</sup>H NMR (400 MHz), COSY  $\delta$  6.64 (dd, 1H, *J* = 15.3, 11.2 Hz, *H*-4), 6.08 (dt, 1H, *J* = 9.8, 1.7 Hz, *H*-2'), 5.90–5.82 (m, 2H, *H*-5, *H*-3'), 5.63 (dd, 1H, *J* = 15.3, 6.6 Hz, *H*-3), 4.33 (m, 1H, *H*-2), 3.68 (dd, 1H, *J* = 11.2, 3.3 Hz, *H*-1), 3.53 (dd, 1H, *J* = 11.2, 7.3 Hz, *H*-1), 2.47 (m, 2H, *H*-6'), 2.19–2.12 (m, 3H, OH, 2 *H*-4'), 1.96 (brs, 1H, OH), 1.72 (m, 2H). NOESY-2D: *H*-2/*H*-4, *H*-2/*H*-3, *H*-4/*H*-3, *H*-4/*H*-6'. <sup>13</sup>C{<sup>1</sup>H} NMR (100 MHz), HSQC  $\delta$  138.2, 131.00, 130.98, 130.3, 128.6, 124.7, 73.4, 66.7, 25.9, 25.6, 22.4. HRMS (ESI) *m/z* calcd for C<sub>11</sub>H<sub>16</sub>NaO<sub>2</sub> [M + Na]<sup>+</sup> 203.1043; found 203.1045.

(2*S*,3*E*,5*E*)-5-(Cyclohex-2-en-1-ylidene)pent-3-ene-1,2-diyl (2*S*,2'*S*)-bis(2-Methoxy-2-phenylacetate), **6f** and (2*R*,3*E*,5*E*)-5-(Cyclohex-2-en-1-ylidene)pent-3-ene-1,2-diyl (2*S*,2'*S*)-bis(2-Methoxy-2-phenylacetate), **7f**. From **4f** (5 mg, 0.028 mmol), generated from (*E,Z*)-**1h**, in CH<sub>2</sub>Cl<sub>2</sub> (1.2 mL), (*S*)-(+)-2-methoxy-2-phenylacetic acid (14 mg, 0.083 mmol), EDC·HCl (16 mg, 0.083 mmol), and DMAP (0.6 mg, 0.0056 mmol) according to method F (4 h), an 83:17 mixture **6f**:**7f** was obtained. Purification by column chromatography (10–40% Et<sub>2</sub>O-hexane) afforded **6f** (3 mg, 0.006 mmol, 23%), mixture **6f**:**7f** (1 mg, 0.002 mmol, 8%), and **7f** (1.5 mg, 0.003 mmol, 11%) as colorless oils (42% combined yield). Data for major **6f**: *R*<sub>f</sub> 0.34 (40% Et<sub>2</sub>O-CH<sub>2</sub>Cl<sub>2</sub>). <sup>1</sup>H NMR (400 MHz), COSY  $\delta$  7.47–7.28 (m, 10H), 6.54 (ddd, 1H, *J* = 15.1, 11.4, 0.9 Hz), 6.05 (dd, 1H, *J* = 9.9, 1.7 Hz), 5.89 (m, 1H), 5.71 (dd, 1H, *J* = 11.4, 10.8 Hz), 5.61 (m, 1H), 5.39 (dd, 1H, *J* = 15.1, 7.5 Hz), 4.75 (s, 1H, *H*- $\alpha$ ), 4.50 (s, 1H, *H*- $\alpha$ ), 4.30 (dd, 1H, *J* = 11.8, 3.7 Hz, *H*-1), 3.96 (dd, 1H, *J* = 11.8, 7.5 Hz, *H*-1), 3.36 (s, 3H), 3.33 (s, 3H), 2.40–2.33 (m, 2H), 2.19–2.12 (m, 2H), 1.70 (m, 2H). <sup>13</sup>C{<sup>1</sup>H} NMR (100 MHz), HSQC  $\delta$  170.4, 170.0, 139.5, 136.4, 136.2, 131.8, 131.4, 130.8, 128.87, 128.86, 128.79 (2C), 128.72 (2C), 127.34 (2C), 127.30 (2C), 124.2, 124.0, 82.7, 82.3, 73.1, 65.3, 57.60, 57.56, 25.9, 25.6, 22.4. HRMS (ESI) *m/z* calcd for C<sub>29</sub>H<sub>32</sub>NaO<sub>6</sub> [M + Na]<sup>+</sup> 499.2091; found 499.2081.  $\Delta H_1$  = 4.30 – 3.96 = +0.34 ppm;  $\Delta H_\alpha$  = 4.75 – 4.50 = +0.25 ppm. Data for minor **7f**: *R*<sub>f</sub> 0.24 (40% Et<sub>2</sub>O-CH<sub>2</sub>Cl<sub>2</sub>). <sup>1</sup>H NMR (400 MHz), COSY  $\delta$  7.40–7.34 (m, 10H), 6.22 (dd, 1H, *J* = 15.2, 11.4 Hz), 6.00 (d, 1H, *J* = 9.8 Hz), 5.86 (m, 1H), 5.63 (d, 1H, *J* = 11.5 Hz), 5.54 (m, 1H), 5.30 (dd, 1H, *J* = 15.2, 6.6 Hz), 4.70 (s, 1H, *H*- $\alpha$ ), 4.65 (s, 1H, *H*- $\alpha$ ), 4.28 (dd, 1H, *J* = 11.8, 3.6 Hz, *H*-1), 4.18 (dd, 1H, *J* = 11.8, 7.1 Hz, *H*-1), 3.38 (s, 6H), 2.19–2.11 (m, 4H), 1.65 (m, 2H). <sup>13</sup>C NMR{<sup>1</sup>H} (100 MHz), HSQC  $\delta$  170.4, 169.7, 139.0, 136.2, 136.1, 131.5, 130.8, 130.2, 128.93, 128.79 (4C), 127.5 (2C), 127.4 (2C), 124.3, 124.0, 82.5, 82.4, 72.6, 65.3, 57.51, 57.48, 25.8, 25.5, 22.3. HRMS (ESI) *m/z* calcd for C<sub>29</sub>H<sub>32</sub>NaO<sub>6</sub> [M + Na]<sup>+</sup> 499.2091; found 499.2085.  $\Delta H_1$  = 4.28 – 4.18 = +0.1 ppm;  $\Delta H_\alpha$  = 4.70 – 4.65 = +0.05 ppm;  $\Delta H_3$ (6*SS*-7*RS*) = 5.39 – 5.30 = +0.09 ppm.

(3*R*,4*E*,6*E*)-Deca-4,6-diene-1,3-diol, **4g** and (7*S*,3*E*,5*E*)-Deca-3,5-diene-1,7-diol, **5g**. From (*E,Z*)-**1i** (25 mg, 0.085 mmol) in toluene (1.5 mL), NaH (12 mg, 0.510 mmol), and <sup>1</sup>PrOH (13  $\mu$ L, 0.170 mmol), according to method E (21 h), an 88:12 mixture of **4g** and **5g** was obtained. Purification by column chromatography (20–60% EtOAc-hexane) afforded **4g** (9.5 mg, 0.056 mmol, 66%) and **5g** (1.5



mg, 0.009 mmol, 10%) as colorless oils (76% combined yield). Data for **4g**:  $R_f$  0.31 (20% EtOAc-hexane).  $[\alpha]_D^{20}$  -18.6 ( $c$  = 0.58).  $^1\text{H}$  NMR (400 MHz), COSY  $\delta$  6.22 (dd, 1H,  $J$  = 15.5, 10.3 Hz), 6.03 (dd, 1H,  $J$  = 14.9, 10.3 Hz), 5.72 (dt, 1H,  $J$  = 14.9, 6.6 Hz), 5.62 (dd, 1H,  $J$  = 15.8, 6.9 Hz), 4.41 (m, 1H), 3.90–3.79 (m, 2H), 2.25 (br s, 2H, OH), 2.06 (m, 2H), 1.80 (m, 2H), 1.41 (m, 2H), 0.90 (t, 3H,  $J$  = 7.6 Hz).  $^{13}\text{C}\{^1\text{H}\}$  NMR (100 MHz), HSQC  $\delta$  136.0, 132.8, 131.1, 129.5, 72.7, 61.4, 38.7, 34.9, 22.5, 13.8. IR (film): 3352, 2958, 1660, 1435, 1379, 1338, 1053, 988, 666  $\text{cm}^{-1}$ . HRMS (ESI)  $m/z$  calcd for  $\text{C}_{10}\text{H}_{19}\text{O}_2$   $[\text{M} + \text{H}]^+$  171.1380; found 171.1373. Data for **5g**:  $R_f$  0.42 (20% EtOAc-hexane).  $^1\text{H}$  NMR (400 MHz), COSY  $\delta$  6.23–6.10 (m, 2H), 5.71–5.61 (m, 2H), 4.14 (m, 1H, H-7), 3.69 (t, 2H,  $J$  = 6.3 Hz, H-1), 2.36 (m, 2H), 1.58–1.30 (m, 6H), 0.93 (t, 3H,  $J$  = 7.5 Hz).  $^{13}\text{C}\{^1\text{H}\}$  NMR (125 MHz), HSQC  $\delta$  135.2, 132.6, 130.5, 130.3, 72.6, 62.1, 39.6, 36.2, 18.8, 14.1. HRMS (ESI)  $m/z$  calcd for  $\text{C}_{10}\text{H}_{22}\text{NO}_2$   $[\text{M} + \text{NH}_4]^+$  188.1645; found 188.1652.

(3*R*,4*E*,6*E*)-Deca-4,6-diene-1,3-diyl (2*S*,2'*S*)-bis(2-Methoxy-2-phenylacetate), **6g** and (3*R*,4*E*,6*E*)-Deca-4,6-diene-1,3-diyl (2*R*,2'*R*)-bis(2-Methoxy-2-phenylacetate), **6g'**. From **4g** (3 mg, 0.018 mmol), generated from (*E,Z*)-**1i**, in  $\text{CH}_2\text{Cl}_2$  (1 mL), (*S*)-(+)-2-methoxy-2-phenylacetic acid (9 mg, 0.054 mmol), EDC·HCl (10 mg, 0.054 mmol), and DMAP (0.2 mg, 0.0018 mmol) according to method F (3 h), a 95:5 mixture **6g**:**6g'** was obtained. Purification by column chromatography (10–20% EtOAc-hexane) afforded mixture **6g**:**6g'** (5 mg, 0.011 mmol, 63% combined yield) as a colorless oil. Also from **4g** (3 mg, 0.018 mmol), generated from (*E,Z*)-**1i**, in  $\text{CH}_2\text{Cl}_2$  (1.2 mL), (*R*)-(-)-2-methoxy-2-phenylacetic acid (9 mg, 0.054 mmol), EDC·HCl (10 mg, 0.054 mmol), and DMAP (0.2 mg, 0.0018 mmol) according to method F (3 h), a 95:5 mixture **6g**:**6g'** was obtained. Purification by column chromatography (5–20% EtOAc-hexane) afforded **6g**' (4 mg, 0.009 mmol, 48%), mixture **6g**:**6g'** (2 mg, 0.004 mmol, 23%), and **7g**' (1 mg, 0.002 mmol, 12%) as colorless oils (83% combined yield). Data for major **6g**:  $R_f$  0.27 (20% EtOAc-hexane).  $^1\text{H}$  NMR (400 MHz), COSY  $\delta$  7.44–7.28 (m, 10H), 6.12 (dd, 1H,  $J$  = 14.7, 10.6 Hz), 5.93 (dd, 1H,  $J$  = 15.4, 10.6 Hz), 5.69 (dt, 1H,  $J$  = 14.7, 5.0 Hz), 5.40 (dd, 1H,  $J$  = 15.4, 7.6 Hz, H-4), 5.28 (m, 1H), 4.70 (s, 1H), 4.69 (s, 1H), 3.98–3.92 (m, 1H), 3.70–3.64 (m, 1H), 3.38 (s, 3H), 3.37 (s, 3H), 2.05 (m, 2H), 1.81 (m, 2H, H-2), 1.36–1.45 (m, 2H), 0.90 (t, 3H,  $J$  = 7.6 Hz). Partial data of  $^{13}\text{C}\{^1\text{H}\}$  NMR (100 MHz) from HSQC  $\delta$  137.3, 134.4, 128.9, 126.5, 82.5 (2C), 72.1, 60.7, 57.1 (2C), 34.6, 32.9, 22.1, 13.6. HRMS (ESI)  $m/z$  calcd for  $\text{C}_{28}\text{H}_{34}\text{NaO}_6$   $[\text{M} + \text{Na}]^+$  489.2248; found 489.2240. Data for major **6g**:  $R_f$  0.23 (20% EtOAc-hexane).  $[\alpha]_D^{20}$  +57.8 ( $c$  = 0.21).  $^1\text{H}$  NMR (400 MHz), COSY  $\delta$  7.45–7.31 (m, 10H), 5.80 (dd, 1H,  $J$  = 15.1, 10.4 Hz), 5.67 (dd, 1H,  $J$  = 15.1, 10.4 Hz), 5.46 (dt, 1H,  $J$  = 15.1, 6.9 Hz), 5.26 (m, 1H), 5.19 (dd, 1H,  $J$  = 15.1, 7.0 Hz, H-4), 4.74 (s, 2H, H- $\alpha$ ), 4.13–4.04 (m, 2H), 3.40 (s, 6H), 1.98 (m, 2H), 1.95–1.88 (m, 1H, H-2), 1.86–1.79 (m, 1H, H-2), 1.40–1.33 (m, 2H), 0.87 (t, 3H,  $J$  = 7.2 Hz).  $^{13}\text{C}\{^1\text{H}\}$  NMR (100 MHz), HSQC  $\delta$  170.6, 169.9, 137.0, 136.33, 136.30, 133.7, 129.0, 128.93, 128.87 (2C), 128.78 (2C), 127.43 (2C), 127.36 (2C), 126.4, 82.8, 82.5, 72.0, 61.2, 57.48, 55.51, 34.8, 33.4, 22.4, 13.8. HRMS (ESI)  $m/z$  calcd for  $\text{C}_{28}\text{H}_{38}\text{NO}_6$   $[\text{M} + \text{NH}_4]^+$  484.2694; found 484.2706.  $\Delta H_4$ (6*RS*-6'*RR*) = 5.40 – 5.19 = +0.21 ppm;  $\Delta H_4$ (6*RS*-6'*RR*) = 5.40 – 5.19 = +0.21 ppm.

(7*RS*,3*E*,5*E*)-Deca-3,5-diene-1,7-diyl (2*R*,2'*R*)-bis(2-Methoxy-2-phenylacetate), **5g**' and **5g''**. From **5g** (1.5 mg, 0.009 mmol), generated from (*E,Z*)-**1i**, and (*R*)-(-)-2-methoxy-2-phenylacetic acid (4.5 mg, 0.027 mmol), EDC·HCl (5.2 mg, 0.027 mmol) and DMAP (0.11 mg, 0.0009 mmol) according to method F (4 h), a 73:27 mixture of the diastereomeric esters **5g**:**5g''** was obtained as colorless oils (2.39 mg, 0.005 mmol, 57%). A parallel result was obtained using (*S*)-(+)-2-methoxy-2-phenylacetic acid. Partial data for **5g**' and **5g''** from the mixture:  $R_f$  0.28 (20% EtOAc-hexane).  $^1\text{H}$  NMR (500 MHz)  $\delta$  7.44–7.31 (m, 10H), 6.08 (dd, 1H,  $J$  = 15.2, 10.1 Hz, minor), 5.91 (dd, 1H,  $J$  = 15.2, 11.0 Hz, minor), 5.83–5.73 (m, 2H), 5.52–5.44 (2H, major), 4.75 (s, 1H, H- $\alpha$ , minor), 4.74 (s, 1H, H- $\alpha$ , major), 4.16 (t, 2H,  $J$  = 6.9 Hz, H-1 minor), 4.13 (t, 2H,  $J$  = 6.9 Hz, H-1 major), 2.39–2.28 (m, 2H).

(*R*,5*E*,7*E*)-Undeca-5,7-diene-1,4-diol, **4h** and (*S*,4*E*,6*E*)-Undeca-4,6-diene-1,8-diol, **5h**. From (*E,Z*)-**1j** (30 mg, 0.098 mmol) in

toluene (1.8 mL), NaH (14 mg, 0.587 mmol), and  $i$ PrOH (15  $\mu\text{L}$ , 0.196 mmol), according to method E (22 h), a complex mixture (75:25) of regioisomers was obtained that partially decomposed under manipulation. Purification by column chromatography (5–20% EtOAc-hexane) afforded slightly impure **4h** (2.7 mg, 0.015 mmol, 15%). Data for **4h**:  $R_f$  0.27 (20% EtOAc-Et<sub>2</sub>O).  $^1\text{H}$  NMR (300 MHz)  $\delta$  6.19 (dd, 1H,  $J$  = 15.3, 10.6 Hz), 6.02 (dd, 1H,  $J$  = 14.8, 10.5 Hz), 5.70 (dt, 1H,  $J$  = 14.5, 7.0 Hz), 5.59 (dd, 1H,  $J$  = 15.1, 6.9 Hz), 4.18 (m, 1H), 3.68 (m, 2H), 2.10–1.89 (m, 4H), 1.67 (m, 4H), 1.41 (m, 2H), 0.91 (t, 3H,  $J$  = 7.2 Hz). HRMS (ESI)  $m/z$  calcd for  $\text{C}_{11}\text{H}_{20}\text{NaO}_2$   $[\text{M} + \text{Na}]^+$  207.1356, found 207.1347.

(2*S*,3*E*,5*E*)-1-(Diethylamino)nona-3,5-dien-2-ol, **4i** and (4*S*,5*E*,7*E*)-9-(Diethylamino)nona-5,7-dien-4-ol, **5i**. From (*E,Z*)-**1l** (25 mg, 0.075 mmol) in toluene (1.6 mL), KH (18 mg, 0.450 mmol), and  $i$ PrOH (11  $\mu\text{L}$ , 0.150 mmol), according to method E (22 h), a 74:26 mixture of **4i** and **5i** was obtained. Purification by column chromatography using silica gel deactivated by washing with a 5% solution of  $\text{NaHCO}_3$  in MeOH (1–6% MeOH- $\text{CHCl}_3$ ) afforded **4i** (5.5 mg, 0.026 mmol, 34%) and **5i** (4 mg, 0.019 mmol, 25%) as colorless oils (combined yield: 59%). Data for **4i**:  $R_f$  0.44 (3% MeOH- $\text{CHCl}_3$ ).  $^1\text{H}$  NMR (400 MHz), COSY  $\delta$  6.26 (dd, 1H,  $J$  = 15.2, 10.4 Hz), 6.03 (dd, 1H,  $J$  = 15.2, 10.4 Hz), 5.68 (dt, 1H,  $J$  = 14.4, 7.0 Hz), 5.48 (dd, 1H,  $J$  = 15.2, 6.6 Hz), 4.07 (m, 1H), 2.70–2.60 (m, 2H), 2.56–2.42 (m, 3H), 2.36–2.26 (m, 2H), 2.05 (m, 2H), 1.40 (m, 2H), 1.02 (t, 6H,  $J$  = 7.1 Hz), 0.89 (t, 3H,  $J$  = 7.3 Hz).  $^{13}\text{C}\{^1\text{H}\}$  NMR (100 MHz), HSQC  $\delta$  135.2, 132.7, 131.1, 129.9, 67.9, 59.5, 47.0 (2C), 34.8, 22.6, 13.8, 12.1 (2C). HRMS (ESI)  $m/z$  calcd for  $\text{C}_{13}\text{H}_{26}\text{NO}$   $[\text{M} + \text{H}]^+$  212.2009; found 212.2008. Data for **5i**:  $R_f$  0.18 (3% MeOH- $\text{CHCl}_3$ ).  $^1\text{H}$  NMR (400 MHz), COSY  $\delta$  6.25–6.11 (m, 2H), 5.74 (dt, 1H,  $J$  = 14.6, 6.2 Hz), 5.64 (dd, 1H,  $J$  = 14.5, 6.9 Hz), 4.14 (q, 1H,  $J$  = 6.5 Hz), 3.13 (d, 2H,  $J$  = 6.9 Hz), 2.52 (q, 4H,  $J$  = 7.2 Hz), 1.70–1.30 (m, 5H), 1.03 (t, 6H,  $J$  = 7.2 Hz), 0.93 (t, 3H,  $J$  = 7.2 Hz).  $^{13}\text{C}\{^1\text{H}\}$  NMR (100 MHz), HSQC  $\delta$  135.4, 132.1, 131.7, 130.3, 72.6, 55.2, 46.8 (2C), 39.6, 18.8, 14.1, 11.8 (2C). HRMS (ESI)  $m/z$  calcd for  $\text{C}_{13}\text{H}_{26}\text{NO}$   $[\text{M} + \text{H}]^+$  212.2009; found 212.2008.

(2*S*,3*E*,5*E*)-1-(Diethylamino)nona-3,5-dien-2-yl (*S*)-2-methoxy-2-phenylacetate, **6i** and (2*R*,3*E*,5*E*)-1-(Diethylamino)nona-3,5-dien-2-yl (*S*)-2-methoxy-2-phenylacetate, **6i'**. From **4i** (2.5 mg, 0.012 mmol), generated from (*E,Z*)-**1l**, in  $\text{CH}_2\text{Cl}_2$  (1.3 mL), (*S*)-(+)-2-methoxy-2-phenylacetic acid (3 mg, 0.018 mmol), EDC·HCl (3.5 mg, 0.018 mmol), and DMAP (0.2 mg, 0.0012 mmol) according to method F (7 h), a 65:35 mixture **6i**:**6i'** was obtained. Purification by column chromatography (0.5–1% MeOH- $\text{CH}_2\text{Cl}_2$ ) afforded **6i** (1 mg, 0.003 mmol, 25%) and **6i'** (1 mg, 0.003 mmol, 25%) as colorless oils (50% combined yield). Data for major **6i**:  $R_f$  0.51 (5% MeOH- $\text{CH}_2\text{Cl}_2$ ).  $^1\text{H}$  NMR (500 MHz), COSY  $\delta$  7.46–7.44 (m, 2H), 7.36–7.31 (m, 3H), 6.18 (dd, 1H,  $J$  = 14.9, 10.4 Hz), 5.98 (dd, 1H,  $J$  = 15.4, 10.9 Hz), 5.68 (dt, 1H,  $J$  = 15.4, 6.8 Hz), 5.50 (dd, 1H,  $J$  = 14.7, 6.7 Hz, H-3), 5.45 (m, 1H), 4.75 (s, 1H), 3.43 (s, 3H), 2.54 (dd, 1H,  $J$  = 13.3, 4.3 Hz, H-1), 2.46 (dd, 1H,  $J$  = 13.3, 4.3 Hz, H-1), 2.34 (m, 4H), 2.05 (m, 2H), 1.40 (m, 2H), 0.91 (t, 3H,  $J$  = 7.6 Hz), 0.84 (t, 6H,  $J$  = 6.9 Hz). HRMS (ESI)  $m/z$  calcd for  $\text{C}_{22}\text{H}_{34}\text{NO}_3$   $[\text{M} + \text{H}]^+$  360.2533; found 360.2535. Partial data for minor **6i'**:  $R_f$  0.73 (5% MeOH- $\text{CH}_2\text{Cl}_2$ ).  $^1\text{H}$  NMR (400 MHz), COSY  $\delta$  7.46–7.44 (m, 2H), 7.38–7.33 (m, 3H), 5.87 (ddm, 1H,  $J$  = 14.5, 10.3 Hz), 5.80 (dd, 1H,  $J$  = 14.5, 10.6 Hz), 5.49–5.44 (m, 2H), 5.39 (dd, 1H,  $J$  = 14.8, 6.3 Hz, H-3), 4.77 (s, 1H, H- $\alpha$ ), 3.43 (s, 3H), 2.63 (m, 1H, H-1), 2.51 (m, 1H, H-1), 2.57–2.47 (m, 4H), 1.99 (m, 2H), 1.36 (m, 2H), 0.97 (t, 6H,  $J$  = 7.2 Hz), 0.88 (t, 3H,  $J$  = 7.6 Hz). HRMS (ESI)  $m/z$  calcd for  $\text{C}_{22}\text{H}_{34}\text{NO}_3$   $[\text{M} + \text{H}]^+$  360.2533; found 360.2530.  $\Delta H_1$ (6*SS*-6'*RS*) = 2.50 – 2.57 = -0.07 ppm;  $\Delta H_3$ (6*SS*-6'*RS*) = 5.50 – 5.39 = +0.11 ppm.

(*R*,3*E*,5*E*)-Nona-3,5-dien-2-ol, **4j** and (*S*,5*E*,7*E*)-Nona-5,7-dien-4-ol, **5j**. From (*E,Z*)-**1m** (20 mg, 0.076 mmol) in toluene (1.8 mL), KH (18 mg, 0.456 mmol), and  $i$ PrOH (12  $\mu\text{L}$ , 0.152 mmol), according to method E (19 h), a 60:40 mixture of **4j** and **5j** was obtained. This mixture mostly decomposed under purification by column chromatography (5–10% EtOAc-hexane) affording a sample of slightly impure **4j** (3 mg, 0.021 mmol, 28%). Data for major **4j**:  $R_f$  0.32 (40% Et<sub>2</sub>O-hexane).  $^1\text{H}$  NMR (500 MHz) COSY  $\delta$  6.18 (dd, 1H,  $J$  = 15.3,

10.3 Hz), 6.05–5.99 (m, 1H), 5.70 (dt, 1H,  $J = 15.1, 7.0$  Hz), 5.62 (dd, 1H,  $J = 15.3, 6.6$  Hz), 4.33 (m, 1H), 2.06 (m, 2H), 1.43–1.38 (m, 3H), 1.28 (d, 3H,  $J = 6.4$  Hz), 0.90 (t, 3H,  $J = 7.2$  Hz).  $^{13}\text{C}\{^1\text{H}\}$  NMR (125 MHz)  $\delta$  135.6, 134.7, 130.3, 129.7, 68.9, 34.9, 23.5, 22.6, 13.8. HRMS (ESI)  $m/z$  calcd for  $\text{C}_9\text{H}_{15}[\text{M} + \text{H} - \text{H}_2\text{O}]^+$  123.1168, found 123.1174.

(*S,E*)-1-(Cyclohex-1-en-1-yl)hex-1-en-3-ol, **5k** and (*R,E*)-2-((*E*-Hex-2-en-1-ylidene)cyclohexan-1-yl)-1-ol, **4k**. From (*E,Z*)-**1n** (45 mg, 0.149 mmol) in toluene (1.5 mL), KH (36 mg, 0.894 mmol), and  $^i\text{PrOH}$  (23  $\mu\text{L}$ , 0.298 mmol) according to method E (24 h), an inseparable 20:80 mixture of **4k** and **5k** was obtained. Purification by column chromatography (1–2%  $\text{Et}_2\text{O}-\text{CH}_2\text{Cl}_2$ ) afforded an inseparable 20:80 mixture **4k**:**5k** (18 mg, 0.1 mmol, combined yield: 67%) as a colorless oil. Data for **5k** from the mixture:  $R_f$  0.27 (2%  $\text{Et}_2\text{O}-\text{CH}_2\text{Cl}_2$ ).  $^1\text{H}$  NMR (500 MHz), COSY, ROESY  $\delta$  6.19 (d, 1H,  $J = 15.6$  Hz, H-1), 5.75 (m, 1H, H-2'), 5.53 (ddd, 1H,  $J = 15.7, 7.3, 0.6$  Hz, H-2), 4.14 (m, 1H, H-3), 2.12 (m, 5H), 1.66–1.41 (m, 8H), 0.93 (t, 3H,  $J = 7.2$  Hz). ROESY cross point between H-2'/H-3' (2.12 ppm); H-3/H-1; H-3/H-2; H-3/H-4 (1.58).  $^{13}\text{C}\{^1\text{H}\}$  NMR (125 MHz), HSQC, HMBC  $\delta$  135.2, 134.4, 130.1, 128.6, 73.3, 39.8, 26.0, 24.7, 22.64, 22.58, 18.9, 14.2. Partial data for **4k** from the mixture:  $R_f$  0.27 (2%  $\text{Et}_2\text{O}-\text{CH}_2\text{Cl}_2$ ).  $^1\text{H}$  NMR (500 MHz), COSY, ROESY  $\delta$  6.29 (ddt, 1H,  $J = 14.8, 10.8, 1.0$  Hz, H-2'), 6.01 (d, 1H,  $J = 10.9$  Hz, H-1') 5.70 (dd, 1H,  $J = 14.4, 7.0$  Hz, H-3'), 4.14 (m, 1H, H-1), 2.58 (m, 1H), 1.84 (m, 2H), 0.91 (t, 3H,  $J = 7.2$  Hz). ROESY cross point between H-1'/H-1.  $^{13}\text{C}\{^1\text{H}\}$  NMR (125 MHz), HSQC, HMBC  $\delta$  134.9, 134.6, 125.6, 121.0, 73.7, 22.77, 22.54, 13.9. HRMS (ESI)  $m/z$  calcd for  $\text{C}_{12}\text{H}_{19}\text{O}[\text{M} - \text{H}]^-$  179.1441; found 179.1436.

(*3S,E*)-2-Methyl-6-methylenedec-4-ene-2,3-diol, **4l** and (*S,Z*)-1-Methyl-4-((2-methyl-6-methylene dec-2,4-dien-5-yl)sulfinyl)-benzene, **4la**. From (*E,Z*)-**1o** (52 mg, 0.162 mmol) in toluene (3.6 mL), NaH (23 mg, 0.972 mmol), and  $^i\text{PrOH}$  (25  $\mu\text{L}$ , 0.324 mmol), according to method E (20 h), an 80:20 mixture of **4l** and **4la** was obtained. Purification by column chromatography (10–60% EtOAc-hexane) afforded **4l** (18 mg, 0.091 mmol, 56%) and **4la** (8 mg, 0.026 mmol, 16%) as colorless oils (combined yield: 72%). Data for **4l**:  $R_f$  0.30 (40% EtOAc-hexane).  $[\alpha]_{\text{D}}^{20} -10.5$  ( $c = 0.40$ ).  $^1\text{H}$  NMR (400 MHz)  $\delta$  6.30 (dt, 1H,  $J = 15.9, 0.9$  Hz), 5.71 (ddd, 1H,  $J = 15.9, 7.5, 0.6$  Hz), 5.07–4.93 (m, 2H), 3.96 (d, 1H,  $J = 7.7$  Hz), 2.32–2.07 (m, 4H), 1.51–1.40 (m, 2H), 1.40–1.31 (m, 2H), 1.23 (s, 3H), 1.16 (s, 3H), 0.92 (t, 3H,  $J = 7.2$  Hz).  $^{13}\text{C}\{^1\text{H}\}$  NMR (100 MHz), HSQC  $\delta$  145.7, 135.5, 127.1, 116.2, 80.0, 73.1, 31.9, 30.5, 26.6, 24.0, 22.7, 14.1. HRMS (ESI)  $m/z$  calcd for  $\text{C}_{12}\text{H}_{22}\text{NaO}_2[\text{M} + \text{Na}]^+$  221.1512; found 221.1506. Data for **4la**:  $R_f$  0.60 (40% EtOAc-hexane).  $^1\text{H}$  NMR (400 MHz)  $\delta$  7.46 (d, 2H,  $J = 8.5$  Hz), 7.23 (d, 2H,  $J = 8.5$  Hz), 7.14 (d, 1H,  $J = 11.2$  Hz), 6.01 (dm, 1H,  $J = 11.5$  Hz), 5.07 (s, 1H), 4.64 (s, 1H), 2.38 (s, 3H), 1.96 (m, 1H), 1.94 (s, 3H), 1.89–1.81 (m, 1H), 1.85 (s, 3H), 1.24–1.17 (m, 4H), 0.80 (d, 3H,  $J = 7.1$  Hz).  $^{13}\text{C}\{^1\text{H}\}$  NMR (100 MHz), HSQC  $\delta$  144.3, 143.1, 141.5, 141.4, 140.5, 129.6 (2C), 126.3, 125.9 (2C), 120.3, 118.4, 36.4, 29.5, 26.8, 22.4, 21.6, 19.1, 14.0. HRMS (ESI)  $m/z$  calcd for  $\text{C}_{19}\text{H}_{27}\text{OS}[\text{M} + \text{H}]^+$  303.1777; found 303.1776.

(*3S,E*)-2-Hydroxy-2-methyl-6-methylenedec-4-en-3-yl (*S*)-2-Methoxy-2-phenylacetate, **6l** and (*3S,E*)-2-Hydroxy-2-methyl-6-methylenedec-4-en-3-yl (*R*)-2-Methoxy-2-phenylacetate, **6l'**. From **4l** (5.0 mg, 0.025 mmol), generated from (*E,Z*)-**1o**, in  $\text{CH}_2\text{Cl}_2$  (1.5 mL), (*S*)-(+)-2-methoxy-2-phenylacetic acid (8.0 mg, 0.050 mmol), EDC·HCl (4.4 mg, 0.050 mmol), and DMAP (1 mg, 0.005 mmol) according to method F (20 h), a 95:5 mixture **6l**:**7l** was obtained. Purification by column chromatography (5–20%  $\text{Et}_2\text{O}$ -hexane) afforded **6l** (5.4 mg, 0.016 mmol, 64%) and **7l** (0.5 mg) as colorless oils (68% combined yield). Similarly from **4l** (5.0 mg, 0.025 mmol) and (*R*)-(–)-2-methoxy-2-phenylacetic acid (8.0 mg, 0.050 mmol), a 95:5 mixture **6l'**:**7l'** was obtained. Purification by column chromatography (10–40%  $\text{Et}_2\text{O}$ -hexane) afforded **6l'** (6.0 mg, 0.017 mmol, 68%) and **7l'** (0.5 mg) as colorless oils (75% combined yield). Data for major **6l**:  $R_f$  0.30 (30% EtOAc-hexane).  $[\alpha]_{\text{D}}^{20} +60.5$  ( $c = 0.42$ ).  $^1\text{H}$  NMR (500 MHz)  $\delta$  7.49–7.43 (m, 2H), 7.42–7.31 (m, 3H), 6.29 (d, 1H,  $J = 15.9$  Hz), 5.63 (dd, 1H,  $J = 15.9, 7.9$  Hz), 5.15 (d, 1H,  $J = 7.5$  Hz), 5.01 (s, 2H), 4.80 (s, 1H), 3.42 (s, 3H), 2.16 (t,

2H,  $J = 7.6$  Hz), 1.48–1.28 (m, 5H), 1.00 (s, 3H), 0.94 (s, 3H), 0.91 (t, 3H,  $J = 7.2$  Hz).  $^{13}\text{C}\{^1\text{H}\}$  NMR (125 MHz)  $\delta$  169.8, 145.3, 137.9, 136.7, 129.1, 129.0 (2C), 127.4 (2C), 122.5, 117.2, 82.8, 81.8, 72.3, 57.5, 31.7, 30.4, 26.0, 25.0, 22.7, 14.1. HRMS (ESI)  $m/z$  calcd for  $\text{C}_{21}\text{H}_{30}\text{NaO}_4[\text{M} + \text{Na}]^+$  369.2036; found 369.2042. Data for major **6l'**:  $R_f$  0.30 (30% EtOAc-hexane).  $[\alpha]_{\text{D}}^{20} -31.2$  ( $c = 0.58$ ).  $^1\text{H}$  NMR (300 MHz)  $\delta$  7.46–7.32 (m, 5H), 5.97 (d, 1H,  $J = 16.0$  Hz), 5.49 (dd, 1H,  $J = 16.0, 7.3$  Hz), 5.19 (d, 1H,  $J = 7.1$  Hz), 4.92 (s, 1H), 4.83 (s, 1H), 4.81 (s, 1H), 3.43 (s, 3H), 2.08–2.01 (m, 2H), 1.64 (s, 1H), 1.39–1.22 (m, 4H), 1.16 (s, 3H), 1.15 (s, 3H), 0.88 (t, 3H,  $J = 7.1$  Hz).  $^{13}\text{C}\{^1\text{H}\}$  NMR (125 MHz)  $\delta$  169.9, 145.2, 137.1, 136.3, 129.00, 128.8 (2C), 127.3 (2C), 122.1, 117.0, 82.9, 81.49, 72.3, 57.5, 31.6, 30.3, 26.3, 25.2, 22.7, 14.1. HRMS (ESI)  $m/z$  calcd for  $\text{C}_{21}\text{H}_{30}\text{NaO}_4[\text{M} + \text{Na}]^+$  369.2036; found 369.2029.  $\Delta H_1(6\text{SS}-6'\text{SR}) = 0.94 - 1.15 = -0.21$  ppm;  $\Delta H_1(6\text{SS}-6'\text{SR}) = 1.00 - 1.16 = -0.16$  ppm;  $\Delta H_4(6\text{SS}-6'\text{SR}) = 5.63 - 5.49 = +0.14$  ppm.

(*S,3E,5E*)-3-Methylnona-3,5-diene-1,2-diol, **4m**. From (*E,Z*)-**1p** (30 mg, 0.094 mmol) in toluene (2.1 mL), NaH (14 mg, 0.564 mmol), and  $^i\text{PrOH}$  (14  $\mu\text{L}$ , 0.188 mmol), according to method E (20 h), **4m** was obtained. Purification by column chromatography (5–50% EtOAc- $\text{CH}_2\text{Cl}_2$ ) afforded **4m** (7.0 mg, 0.041 mmol, 43%) as a colorless oil. Data for **4m**:  $R_f$  0.35 (20% EtOAc- $\text{CH}_2\text{Cl}_2$ ).  $^1\text{H}$  NMR (500 MHz)  $\delta$  6.29–6.20 (m, 1H), 6.11 (d, 1H,  $J = 10.6$  Hz), 5.73 (dt, 1H,  $J = 14.6, 7.0$  Hz), 4.18 (dd, 1H,  $J = 7.7, 3.7$  Hz), 3.66 (dd, 1H,  $J = 11.1, 3.7$  Hz), 3.56 (dd, 1H,  $J = 11.1, 7.6$  Hz), 2.09 (q, 2H,  $J = 7.2$  Hz), 1.75 (s, 3H), 1.42 (hex, 2H,  $J = 7.3$  Hz), 0.91 (t, 3H,  $J = 7.3$  Hz).  $^{13}\text{C}\{^1\text{H}\}$  NMR (125 MHz)  $\delta$  136.0, 133.6, 126.6, 125.8, 77.2, 65.4, 35.2, 22.7, 13.9, 13.3. HRMS (ESI)  $m/z$  calcd for  $\text{C}_{10}\text{H}_{18}\text{NaO}_2[\text{M} + \text{Na}]^+$  193.1199; found 193.1208.

(*2S,3E,5E*)-3-Methylnona-3,5-diene-1,2-diyl (*2S,2'S*)-bis(2-Methoxy-2-phenylacetate), **6m** and (*2R,3E,5E*)-3-Methylnona-3,5-diene-1,2-diyl (*2S,2'S*)-bis(2-Methoxy-2-phenylacetate), **7m**. From **4m** (6 mg, 0.035 mmol), generated from (*E,Z*)-**1p**, in  $\text{CH}_2\text{Cl}_2$  (1.5 mL), (*S*)-(+)-2-methoxy-2-phenylacetic acid (18 mg, 0.105 mmol), EDC·HCl (20 mg, 0.105 mmol), and DMAP (0.9 mg, 0.007 mmol) according to method F (20 h), a 72:28 mixture **6m**:**7m** was obtained. Purification by column chromatography (5–50% EtOAc-hexane) afforded **6m** (3.3 mg, 0.007 mmol, 20%) and a mixture **6m**:**7m** (2.7 mg, 0.006 mmol, 17%) as colorless oils (37% combined yield). Data for major **6m**:  $R_f$  0.30 (10% EtOAc-hexane).  $^1\text{H}$  NMR (300 MHz)  $\delta$  7.48–7.28 (m, 10H), 6.21–6.07 (m, 1H), 5.95 (d, 1H,  $J = 10.9$  Hz), 5.65 (dt, 1H,  $J = 14.5, 7.0$  Hz), 5.42 (dd, 1H,  $J = 8.0, 3.9$  Hz), 4.76 (s, 1H), 4.49 (s, 1H), 4.32 (dd, 1H,  $J = 11.7, 4.0$  Hz), 3.95 (dd, 1H,  $J = 11.7, 8.0$  Hz), 3.36 (s, 3H), 3.32 (s, 3H), 2.12–2.01 (m, 2H), 1.66 (s, 3H), 1.48–1.38 (m, 2H), 0.91 (t, 3H,  $J = 7.4$  Hz).  $^{13}\text{C}\{^1\text{H}\}$  NMR (100 MHz)  $\delta$  170.4, 137.3, 131.8, 129.3, 128.80 (2C), 128.76 (2C), 127.3 (2C), 127.2 (2C), 125.4, 82.8, 82.3, 64.5, 57.7 (2C), 54.3, 35.2, 24.7, 22.6, 13.9. HRMS (ESI)  $m/z$  calcd for  $\text{C}_{28}\text{H}_{38}\text{NO}_6[\text{M} + \text{NH}_4]^+$  484.2694; found 484.2684.  $\Delta H_1 = 4.32 - 3.95 = +0.37$  ppm.  $\Delta H_\alpha = 4.76 - 4.49 = +0.27$  ppm. Partial data for minor **7m**:  $R_f$  0.28 (10% EtOAc-hexane).  $^1\text{H}$  NMR (300 MHz)  $\delta$  7.48–7.31 (m, 10H), 6.00 (dd, 1H,  $J = 15.0, 10.8$  Hz), 5.57 (d, 1H,  $J = 11.0$  Hz), 5.48–5.26 (m, 2H), 4.69 (s, 1H), 4.64 (s, 1H), 4.26–4.16 (m, 2H), 3.38 (s, 6H), 2.10–1.97 (m, 2H), 1.46 (s, 3H), 1.45–1.32 (m, 2H), 1.26 (s, 3H), 0.89 (t, 3H,  $J = 7.4$  Hz).  $\Delta H_1 = 4.26 - 4.16 = +0.10$  ppm;  $\Delta H_\alpha = 4.49 - 4.64 = +0.05$  ppm.

(*2SR,E*)-4-((*S*)-Tetrahydrofuran-2-yl)but-3-ene-1,2-diol, **8**. From (*E,Z*)-**1r** (89 mg, 0.317 mmol, 1 equiv) in toluene (2.7 mL) and THF (0.25 mL), NaH (102 mg, 4.237 mmol, 12 equiv) and  $^i\text{PrOH}$  (162  $\mu\text{L}$ , 2.118 mmol, 6 equiv) according to method E (2 h), *anti*-**8** and *syn*-**8** were obtained as an inseparable 80:20 mixture. Purification by column chromatography (1–6% MeOH- $\text{CH}_2\text{Cl}_2$ ) afforded the mixture of **8** (20 mg, 0.126 mmol, yield: 40%) as a colorless oil. Data for the mixture of **8**:  $R_f$  0.33 (5%  $\text{CH}_3\text{OH}-\text{CH}_2\text{Cl}_2$ ).  $[\alpha]_{\text{D}}^{20} +2.8$  ( $c = 0.71$ ).  $^1\text{H}$  NMR (500 MHz), COSY  $\delta$  5.80 (ddd, 1H,  $J = 15.5, 6.5, 1.2$  Hz, minor), 5.79 (ddd, 1H,  $J = 15.5, 6.5, 1.2$  Hz, major), 5.69 (ddd, 1H,  $J = 15.5, 5.6, 1.0$  Hz, major), 5.68 (ddd, 1H,  $J = 15.5, 5.6, 1.0$  Hz, minor), 4.30 (apq, 1H), 4.25–4.20 (m, 1H), 3.89 (m, 1H), 3.77 (m, 1H), 3.64 (dd, 1H,  $J = 11.3, 3.5$  Hz, minor), 3.63 (dd, 1H,  $J = 11.3, 3.5$  Hz, major), 3.49 (dd, 1H,  $J = 11.3, 7.5$  Hz, major), 3.48



(m, 1H, minor), 2.86 (brs, 1H), 2.72 (brs, 1H), 2.09–2.01 (m, 1H), 1.99–1.84 (m, 2H), 1.65–1.57 (m, 1H).  $^{13}\text{C}\{^1\text{H}\}$  NMR (125 MHz), HSQC  $\delta$  133.4 (minor), 133.3 (major), 130.3 (major), 130.1 (minor), 79.21 (major), 79.15 (minor), 72.53 (minor), 72.46 (major), 68.2, 66.44 (minor), 66.37 (major), 32.2, 26.0 (major), 25.9 (minor). HRMS (ESI)  $m/z$  calcd for  $\text{C}_8\text{H}_{13}\text{O}_3$   $[\text{M} - \text{H}]^-$  157.0870; found 157.0880.

(*S,E*)-4-((*S*)-Tetrahydrofuran-2-yl)but-3-ene-1,2-diyl (*2S,2'S*)-bis(2-Methoxy-2-phenylacetate), **10a** and (*R,E*)-4-((*S*)-Tetrahydrofuran-2-yl)but-3-ene-1,2-diyl (*2S,2'S*)-bis(2-Methoxy-2-phenylacetate), **11a**. From an 80:20 mixture of *anti*-8 and *syn*-8 (5 mg, 0.032 mmol), generated from (*E,Z*)-1r, in  $\text{CH}_2\text{Cl}_2$  (1.5 mL), (*S*)-(+)-2-methoxy-2-phenylacetic acid (16 mg), EDC·HCl (18 mg, 0.095 mmol), and DMAP (0.4 mg, 0.003 mmol) according to method F (4 h), an 80:20 *anti:syn* mixture of **10a:11a** was obtained. After purification by column chromatography (20–60%  $\text{Et}_2\text{O}$ -hexane) **10a** was isolated along with a 20% of **10a'**, minor diastereomer from *anti ent*-8 (3 mg, 0.007 mmol), and a mixture **10a:11a** (8 mg, 0.018 mmol) as colorless oils (76% combined yield).

Data for major **10a** and **10a'**:  $R_f$  0.28 (80%  $\text{Et}_2\text{O}$ -hexane).  $^1\text{H}$  NMR (500 MHz), COSY  $\delta$  7.46–7.42 (m, 2H), 7.40–7.27 (m, 8H), 5.76 (dd, 1H,  $J = 14.4$ , 5.6 Hz, minor), 5.72 (dd, 1H,  $J = 14.4$ , 5.7 Hz, major), 5.58–5.49 (m, 2H), 4.75 (s, 1H, H- $\alpha$ , major), 4.74 (s, 1H, H- $\alpha$ , minor), 4.47 (s, 1H, H- $\alpha$ ), 4.30 (dd, 1H,  $J = 11.8$ , 3.3 Hz, H-1, minor), 4.28 (dd, 1H,  $J = 11.8$ , 3.4 Hz, H-1, major), 4.26–4.19 (m, 1H), 3.91 (dd, 1H,  $J = 11.9$ , 7.4 Hz, H-1, major), 3.90 (dd, 1H,  $J = 11.8$ , 7.4 Hz, H-1, minor), 3.86–3.81 (m, 1H), 3.78–3.73 (m, 1H), 3.36 (s, 3H), 3.33 (s, 3H, major), 3.32 (s, 3H, minor), 2.00–1.93 (m, 1H), 1.89–1.81 (m, 2H), 1.51–1.43 (m, 1H).  $^{13}\text{C}\{^1\text{H}\}$  NMR (125 MHz), HSQC  $\delta$  170.3, 170.0, 137.1 (minor), 136.8 (major), 136.3, 136.1, 128.89 (2C, minor), 128.86 (2C, minor), 128.8 (2C, major), 128.7 (2C, major), 127.34 (2C), 127.29 (2C), 123.4 (major), 123.3 (minor), 82.7, 82.2, 78.34 (major), 78.28 (minor), 72.2 (minor), 72.1 (major), 68.3, 65.3, 57.6, 57.5, 32.0, 25.7. HRMS (ESI)  $m/z$  calcd for  $\text{C}_{26}\text{H}_{34}\text{NO}_7$   $[\text{M} + \text{NH}_4]^+$  472.2330, found 472.2306.  $\Delta H_1 = 4.28 - 3.91 = +0.37$  ppm (for major *anti*-10a);  $\Delta H_\alpha = 4.75 - 4.47 = +0.28$  ppm (for major *anti*-10a). Partial data for minor *syn*-11a from the 80:20 mixture: 4.69 (s, 1H, H- $\alpha$ ), 4.63 (s, 1H, H- $\alpha$ ).  $\Delta H_\alpha = 4.69 - 4.63 = +0.06$  ppm.

(*2R,S,E*)-4-((*S*)-Tetrahydro-2H-pyran-2-yl)but-3-ene-1,2-diol, **9**. From (*E,Z*)-1s (105 mg, 0.357 mmol, 1 equiv) in toluene (2.9 mL) and THF (0.25 mL), NaH (108 mg, 4.484 mmol, 12 equiv) and  $i$ PrOH (171  $\mu\text{L}$ , 2.238 mmol, 6 equiv) according to method E (1 h), *anti*-9 and *syn*-9 were obtained as an inseparable 80:20 mixture. Purification by column chromatography (1–6% MeOH- $\text{CH}_2\text{Cl}_2$ ) afforded the mixture of **9** (33 mg, 0.192 mmol, yield: 54%) as a colorless oil. Data for the mixture **9**:  $R_f$  0.30 (100% EtOAc).  $^1\text{H}$  NMR (500 MHz)  $\delta$  5.82 (dd, 1H,  $J = 15.8$ , 5.2 Hz), 5.70 (dd, 1H,  $J = 15.8$ , 5.9 Hz), 4.25 (brs, 1H), 4.04–3.99 (m, 1H), 3.84–3.79 (m, 1H), 3.69–3.63 (m, 1H), 3.54–3.44 (m, 2H), 2.09 (brs, 1H), 1.95 (brs, 1H), 1.89–1.82 (m, 1H), 1.70–1.63 (m, 1H), 1.60–1.48 (m, 3H), 1.40–1.32 (m, 1H).  $^{13}\text{C}\{^1\text{H}\}$  NMR (125 MHz), HSQC  $\delta$  134.3, 128.8, 77.4, 72.8, 68.6, 66.5, 32.2, 25.9, 23.5. HRMS (ESI)  $m/z$  calcd for  $\text{C}_9\text{H}_{16}\text{NaO}_3$   $[\text{M} + \text{Na}]^+$  195.0992; found 195.0999.

(*S,E*)-4-((*S*)-Tetrahydro-2H-pyran-2-yl)but-3-ene-1,2-diyl (*2S,2'S*)-bis(2-Methoxy-2-phenylacetate), **10b** and (*R,E*)-4-((*S*)-Tetrahydro-2H-pyran-2-yl)but-3-ene-1,2-diyl (*2S,2'S*)-bis(2-Methoxy-2-phenylacetate), **11b**. From an 80:20 mixture of *anti*-9 and *syn*-9 (6 mg, 0.035 mmol), generated from (*E,Z*)-1s, in  $\text{CH}_2\text{Cl}_2$  (1.5 mL), (*S*)-(+)-2-methoxy-2-phenylacetic acid (17 mg, 0.105 mmol), EDC·HCl (20 mg, 0.105 mmol), and DMAP (0.5 mg, 0.004 mmol) according to method F (17 h), an 80:20 *anti:syn* mixture **10b:11b** was obtained. After purification by column chromatography (10–30% EtOAc-hexane), **10b** was isolated along with 20% of **10b'**, minor diastereomer from *anti ent*-9 (3 mg, 0.006 mmol), and a mixture **10b:11b** (10 mg, 0.021 mmol) as colorless oils (79% combined yield). Data for major *anti*-10b and **10b'**:  $R_f$  0.33 (60%  $\text{Et}_2\text{O}$ -hexane).  $^1\text{H}$  NMR (500 MHz), COSY  $\delta$  7.46–7.43 (m, 2H), 7.40–7.34 (m, 3H), 7.33–7.30 (m, 3H), 7.29–7.27 (m, 2H), 5.76 (dd, 1H,  $J = 14.8$ , 4.9 Hz, minor), 5.73 (dd, 1H,  $J = 14.8$ , 4.9 Hz, major), 5.59–5.50 (m,

2H), 4.75 (s, 1H, H- $\alpha$ , major), 4.74 (s, 1H, H- $\alpha$ , minor), 4.45 (s, 1H, H- $\alpha$ ), 4.29 (dd, 1H,  $J = 11.8$ , 7.5 Hz, H-1, minor), 4.27 (dd, 1H,  $J = 11.8$ , 7.5 Hz, H-1, major), 4.01–3.97 (m, 1H), 3.88 (dd, 1H,  $J = 11.8$ , 7.5 Hz, H-1, minor), 3.87 (dd, 1H,  $J = 11.8$ , 7.5 Hz, H-1, major), 3.75–3.67 (m, 1H), 3.47–3.41 (m, 1H), 3.36 (s, 3H), 3.33 (s, 3H, major), 3.32 (s, 3H, minor), 1.83 (m, 1H), 1.55–1.44 (m, 4H), 1.28–1.20 (m, 1H).  $^{13}\text{C}\{^1\text{H}\}$  NMR (125 MHz)  $\delta$  170.3, 169.9, 137.2 (minor), 136.9 (major), 136.4, 136.2, 128.9 (2C, minor), 128.82 (2C, minor), 128.78 (2C, major), 128.7 (2C, major), 127.3 (4C), 122.84 (major), 122.76 (minor), 82.6, 82.16 (minor), 82.14 (major), 76.8 (major), 76.7 (minor), 72.3 (minor), 72.2 (major), 68.48 (major), 68.46 (minor), 65.28 (major), 65.25 (minor), 57.6, 57.5, 31.9, 25.9, 23.4. HRMS (ESI)  $m/z$  calcd for  $\text{C}_{27}\text{H}_{36}\text{NO}_7$   $[\text{M} + \text{NH}_4]^+$  486.2486, found 486.2494.  $\Delta H_1 = 4.27 - 3.87 = +0.4$  ppm (for major *anti*-10b);  $\Delta H_\alpha = 4.75 - 4.45 = +0.3$  ppm (for major *anti*-10b). Data for minor *syn*-11b from the mixture 80:20 *anti:syn*: 4.69 (s, 1H, H- $\alpha$ ), 4.63 (s, 1H, H- $\alpha$ );  $\Delta H_\alpha = 4.69 - 4.63 = +0.06$  ppm.

(*S,4E,6E*)-2-Methyl-3-(prop-2-yn-1-yloxy)deca-4,6-dien-2-ol, **12** and 2-((1*S,5S,7aR*)-5-Propyl-1,3,5,7a-tetrahydroisobenzofuran-1-yl)propan-2-ol, **13**. To a solution of **4b** (45 mg, 0.244 mmol, 1 equiv) in  $\text{CH}_2\text{Cl}_2$  (10 mL/mmol), propargyl bromide (105  $\mu\text{L}$ , 0.977 mmol, 4.0 equiv), benzyltrimethylammonium hydroxide, 40% solution in methanol (22  $\mu\text{L}$ , 0.049 mmol, 0.2 equiv), and 60% NaOH solution (10 mL/mmol) were added. The mixture was stirred at room temperature and under Ar until disappearance of the starting material (TLC, 24 h). Then, it was filtered through celite and a saturated NaCl solution was added. The aqueous layer was extracted with  $\text{CH}_2\text{Cl}_2$  (3  $\times$  5 mL), and the combined organic layers were dried over  $\text{MgSO}_4$ , filtered, and concentrated under vacuum. The crude product was purified by column chromatography on silica gel (5–15% EtOAc-hexane) to afford **12** (37 mg, 0.166 mmol, yield: 69%) as a colorless oil. Data for **12**:  $R_f$  0.32 (20% EtOAc-hexane).  $[\alpha]_D^{20} +125.1$  ( $c = 0.71$ ).  $^1\text{H}$  NMR (400 MHz)  $\delta$  6.23 (dd, 1H,  $J = 15.3$ , 10.4 Hz), 6.05 (dd, 1H,  $J = 15.3$ , 10.5 Hz), 5.79–5.72 (m, 1H), 5.38 (dd, 1H,  $J = 15.3$ , 8.9 Hz), 4.21 (dd, 1H,  $J = 15.7$ , 2.4 Hz), 4.01 (dd, 1H,  $J = 15.7$ , 2.4 Hz), 3.71 (d, 1H,  $J = 9.2$  Hz), 2.46 (brs, 1H), 2.40 (m, 1H), 2.10–2.03 (m, 2H), 1.47–1.36 (m, 2H), 1.17 (s, 3H), 1.15 (s, 3H), 0.91 (t, 3H,  $J = 7.4$  Hz).  $^{13}\text{C}\{^1\text{H}\}$  NMR (100 MHz)  $\delta$  136.8, 136.6, 129.4, 125.9, 86.4, 80.1, 74.3, 72.3, 55.6, 34.8, 26.3, 24.6, 22.4, 13.9. HRMS (ESI)  $m/z$  calcd for  $\text{C}_{14}\text{H}_{22}\text{NaO}_2$   $[\text{M} + \text{Na}]^+$  245.1512; found 245.1509.

To a solution of **12** (30 mg, 0.135 mmol, 1 equiv) in  $\text{CH}_2\text{Cl}_2$  (4 mL/mmol),  $\text{Et}_3\text{N}$  (19  $\mu\text{L}$ , 0.135 mmol, 1 equiv) and CuI (3 mg, 0.014 mmol, 0.1 equiv) were added. The mixture was stirred at room temperature and under Ar until disappearance of the starting material (TLC, 28 h). The solvent was removed under vacuum, and the crude residue was purified by chromatography on silica gel (1–4%  $\text{Et}_2\text{O}$ - $\text{CH}_2\text{Cl}_2$ ) to afford **13** (24 mg, 0.108 mmol, yield: 80%) as a colorless oil. Data for **13**:  $R_f$  0.30 (2%  $\text{Et}_2\text{O}$ - $\text{CH}_2\text{Cl}_2$ ).  $[\alpha]_D^{20} -5.2$  ( $c = 1.47$ ).  $^1\text{H}$  NMR (400 MHz), COSY  $\delta$  5.83–5.77 (m, 1H), 5.74–5.69 (m, 1H), 5.47 (m, 1H), 4.44–4.38 (m, 1H), 4.33–4.27 (m, 1H), 3.37 (d, 1H,  $J = 10.2$  Hz), 3.03–2.96 (m, 1H), 2.76–2.68 (m, 1H), 2.26 (brs, 1H), 1.49–1.33 (m, 4H), 1.29 (s, 3H), 1.26 (s, 3H), 0.92 (t, 3H,  $J = 7.1$  Hz).  $^{13}\text{C}\{^1\text{H}\}$  NMR (100 MHz), HSQC  $\delta$  138.8, 132.6, 124.6, 120.5, 88.9, 71.6, 69.8, 39.4, 37.9, 35.8, 27.7, 24.7, 19.8, 14.4. HRMS (ESI)  $m/z$  calcd for  $\text{C}_{14}\text{H}_{26}\text{NO}_2$   $[\text{M} + \text{NH}_4]^+$  240.1958; found 240.1956.

## ■ ASSOCIATED CONTENT

### Data Availability Statement

The data underlying this study are available in the published article and its Supporting Information.

### Supporting Information

The Supporting Information is available free of charge at <https://pubs.acs.org/doi/10.1021/acs.joc.2c02931>.

$^1\text{H}$  and  $^{13}\text{C}$  NMR spectroscopic data, computational study details (PDF)

## ■ AUTHOR INFORMATION

## Corresponding Author

Alma Viso – Instituto de Química Orgánica General (IQOG), CSIC, 28006 Madrid, Spain; [orcid.org/0000-0003-2622-4777](https://orcid.org/0000-0003-2622-4777); Email: [almaviso@iqog.csic.es](mailto:almaviso@iqog.csic.es)

## Authors

Marina Velado – Instituto de Química Orgánica General (IQOG), CSIC, 28006 Madrid, Spain

Manuel Martinović – Instituto de Química Orgánica General (IQOG), CSIC, 28006 Madrid, Spain

Inés Alonso – Organic Chemistry Department and Center for Innovation in Advanced Chemistry (ORFEO-CINQA) Universidad Autónoma de Madrid (UAM), 28049 Madrid, Spain; Institute for Advanced Research in Chemical Sciences (IAdChem), Universidad Autónoma de Madrid (UAM), 28049 Madrid, Spain; [orcid.org/0000-0002-5556-5995](https://orcid.org/0000-0002-5556-5995)

Mariola Tortosa – Organic Chemistry Department and Center for Innovation in Advanced Chemistry (ORFEO-CINQA) Universidad Autónoma de Madrid (UAM), 28049 Madrid, Spain; Institute for Advanced Research in Chemical Sciences (IAdChem), Universidad Autónoma de Madrid (UAM), 28049 Madrid, Spain; [orcid.org/0000-0002-5107-0549](https://orcid.org/0000-0002-5107-0549)

Roberto Fernández de la Pradilla – Instituto de Química Orgánica General (IQOG), CSIC, 28006 Madrid, Spain; [orcid.org/0000-0002-6633-8499](https://orcid.org/0000-0002-6633-8499)

Complete contact information is available at:  
<https://pubs.acs.org/10.1021/acs.joc.2c02931>

## Author Contributions

The manuscript was written through contributions of all authors. All authors have given approval to the final version of the manuscript.

## Notes

The authors declare no competing financial interest.

## ■ ACKNOWLEDGMENTS

The authors thank MICINN (PID2019-107380GB-I00) for financial support. M.M. thanks Erasmus+ program for an internship. The authors thank Paula López and Fernando Romero for their initial experiments with compounds **8**, **9**, and **11**. They also thank the Centro de Computación Científica at the UAM for their generous allocation of computer time.

## ■ REFERENCES

- (1) (a) Carretero, J. C.; Gómez Arrayás, R. *Science of Synthesis*; Molander, G. A., Ed.; Thieme: Stuttgart, Germany, 2007; Vol. 33, pp 55–100. (b) Rojas, C. M. The Mislow–Evans Rearrangement. In *Molecular Rearrangements in Organic Synthesis*; Chapter 18, Rojas, C. M., Ed.; John Wiley & Sons, Inc., 2016; pp 569–625. (c) Kaiser, D.; Klose, I.; Oost, R.; Neuhaus, J.; Maulide, N. Bond-Forming and -Breaking Reactions at Sulfur(IV): Sulfoxides, Sulfonium Salts, Sulfur Ylides, and Sulfinate Salts. *Chem. Rev.* **2019**, *119*, 8701–8780. For a recent contribution on biologically significant allylic sulfoxides, see: (d) Block, E.; Dethier, B.; Bechand, B.; Cotelesage, J. J. H.; George, G. N.; Goto, K.; Pickering, I. J.; Mendoza Rengifo, E.; Sheridan, R.; Sneed, E. Y.; Vogt, L. Ajothiolanes: 3,4-Dimethylthiolane Natural Products from Garlic (*Allium sativum*). *J. Agric. Food Chem.* **2018**, *66*, 10193–10204.
- (2) (a) Colomer, I.; Velado, M.; Fernández de la Pradilla, R.; Viso, A. From Allylic Sulfoxides to Allylic Sulfenates: Fifty Years of a Never-Ending [2,3]-Sigmatropic Rearrangement. *Chem. Rev.* **2017**, *117*, 14201–14243. (b) Reggelin, M. [2,3]-Sigmatropic Rearrangements of

Allylic Sulfur Compounds. In *Topics in Current Chemistry*; Springer Berlin Heidelberg, 2007; Vol. 275, pp 1–65. (c) Braverman, S.; Cherkinsky, M. [2,3]-Sigmatropic Rearrangements of Propargylic and Allenic Systems. In *Topics in Current Chemistry*; Springer Berlin Heidelberg, 2007; Vol. 275, p 67–101.

(3) (a) Jones-Hertzog, D. K.; Jorgensen, W. L. Elucidation of Transition Structures and Solvent Effects for the Mislow–Evans Rearrangement of Allylic Sulfoxides. *J. Am. Chem. Soc.* **1995**, *117*, 9077–9078. (b) Jones-Hertzog, D. K.; Jorgensen, W. L. Regioselective Synthesis of Allylic Alcohols Using the Mislow–Evans Rearrangement: A Theoretical Rationalization. *J. Org. Chem.* **1995**, *60*, 6682–6683. (c) Freeman, F.; Bathala, R. M.; Cavillo, J. E.; Huang, A. C.; Jackson, T. K.; Zavala Lopez-Mercado, A.; Phung, S.; Suh, J.; Valencia, D. O., Jr. [2,3]-Sigmatropic Rearrangements of Hydrogen and Alkyl 3-Propenyl Sulfoxides: A Computational Study. *Int. J. Quantum Chem.* **2006**, *106*, 2390–2397.

(4) For recent papers see: (a) Tang, D. T. Y.; Merit, J. E.; Bedell, T. A.; Du Bois, J. Silylpyrrole Oxidation En Route to Saxitoxin Congeners Including 11-Saxitoxinethanoic Acid. *J. Org. Chem.* **2021**, *86*, 17790–17803. (b) Zhu, D.; Ding, T.-M.; Luo, H.-Y.; Ke, H.; Chen, Z.-M. Divergent Synthesis of Trifluoromethyl Sulfoxides and  $\beta$ -SCF<sub>3</sub> Carbonyl Compounds by Tandem Trifluoromethylthiolation/Rearrangement of Allylic and Propargylic Alcohols. *Org. Lett.* **2020**, *22*, 7699–7703. (c) Nyalata, S.; Raghavan, S. Convergent Stereoselective Synthesis of the C16–C37 Subunit of Sorangicin A. *Org. Lett.* **2019**, *21*, 7778–7781. (d) Walker, J. R.; Merit, J. E.; Thomas-Tran, R.; Tang, D. T. Y.; Du Bois, J. Divergent Synthesis of Natural Derivatives of (+)-Saxitoxin Including 11-Saxitoxinethanoic Acid. *Angew. Chem., Int. Ed.* **2019**, *58*, 1689–1693. (e) Li, C.-T.; Liu, H.; Yao, Y.; Lu, C.-D. Rearrangement of *N*-tert-Butanesulfinyl Enamines for Synthesis of Enantioenriched  $\alpha$ -Hydroxy Ketone Derivatives. *Org. Lett.* **2019**, *21*, 8383–8388. (f) Ma, P.-J.; Tang, F.; Yao, Y.; Lu, C.-D. Addition–Rearrangement of Ketenes with Lithium *N*-tert-Butanesulfinamides: Enantioselective Synthesis of  $\alpha,\alpha$ -Disubstituted  $\alpha$ -Hydroxycarboxylic Acid Derivatives. *Org. Lett.* **2019**, *21*, 4671–4675. (g) Chandankar, S. S.; Raghavan, S. Stereoselective Synthesis of the C1–C22 Carbon Framework of (–)-Amphidinolide K. *J. Org. Chem.* **2019**, *84*, 9584–9602. (h) Tang, F.; Yao, Y.; Xu, Y. J.; Lu, C.-D. Diastereoselective Aza-Mislow–Evans Rearrangement of *N*-Acyl *tert*-Butanesulfinamides into  $\alpha$ -Sulfonyloxy Carboxamides. *Angew. Chem., Int. Ed.* **2018**, *57*, 15583–15586.

(5) Fernández de la Pradilla, R.; Lwoff, N.; del Águila, M. A.; Tortosa, M.; Viso, A. [2,3]-Sigmatropic Rearrangements of 3-Sulfinyl Dihydropyrans: Application to the Syntheses of the Cores of *ent*-Dysiherbaine and Deoxymalayamicin A. *J. Org. Chem.* **2008**, *73*, 8929–8941.

(6) Simal, C.; Bates, R. H.; Ureña, M.; Giménez, I.; Koutsou, C.; Infantes, L.; Fernández de la Pradilla, R.; Viso, A. Synthesis of Enantiopure 3-Hydroxypiperidines from Sulfinyl Dienyl Amines by Diastereoselective Intramolecular Cyclization and [2,3]-Sigmatropic Rearrangement. *J. Org. Chem.* **2015**, *80*, 7674–7692.

(7) Fernández de la Pradilla, R.; Velado, M.; Colomer, I.; Simal, C.; Viso, A.; Gornitzka, H.; Hemmert, C. Remote Stereocontrol in the Synthesis of Acyclic 1,4-Diols and 1,4-Aminoalcohols from 2-Sulfinyl Dienes. *Org. Lett.* **2014**, *16*, S200–S203.

(8) Colomer, I.; Ureña, M.; Viso, A.; Fernández de la Pradilla, R. Sulfinyl-Mediated Stereoselective Functionalization of Acyclic Conjugated Dienes. *Chem. – Eur. J.* **2020**, *26*, 4620–4632.

(9) Velado, M.; Fernández de la Pradilla, R.; Viso, A. Diastereodivergent Synthesis of 2-Ene-1,4-hydroxy Sulfides from 2-Sulfinyl Dienes via Tandem Sulfa-Michael/Sulfoxide-Sulfenate Rearrangement. *Org. Lett.* **2021**, *23*, 202–206.

(10) For recent references on bioactive compounds (a) Primdahl, K. G.; Aursnes, M.; Walker, M. E.; Colas, R. A.; Serhan, C. N.; Dalli, J.; Hansen, T. V.; Vik, A. Synthesis of 13(R)-Hydroxy-7Z,10Z,13R,14E,16Z,19Z Docosapentaenoic Acid (13R-HDPA) and Its Biosynthetic Conversion to the 13-Series Resolvins. *J. Nat. Prod.* **2016**, *79*, 2693–2702. (b) Wang, Y.; Liaoa, Z.-B.; Caoa, R.; Lia, H.; Wei, A.-Z.; Gao, J.-M. Isolation, Structural Characterization and



Neurotrophic Activity of Alkylamides from *Zanthoxylum bungeanum*. *Nat. Prod. Commun.* **2017**, *12*, 1121–1124. For references as synthetic intermediates (c) Sousa, C. E. A.; Salgueiro, D. A. L.; Alves, M. J. Concise Synthesis of (S)-7-Hydroxy-5-aza-8a-*epi*-D-swainsonine from a D-Erythrose Derivative. *Synthesis* **2022**, *54*, 2849–2855. (d) Lubineau, A.; Augé, J.; Lubin, N. New Strategy in the Synthesis of 3-Deoxy-D-manno-2-octulosonic acid (KDO), 2-Deoxy-KDO and Thioglycoside of KDO. *Tetrahedron* **1993**, *49*, 4639–4650.

(11) Paley, R. S.; de Dios, A.; Estroff, L. A.; Lafontaine, J. A.; Montero, C.; McCulley, D. J.; Rubio, M. B.; Ventura, M. P.; Weers, H. L.; Fernández de la Pradilla, R.; Castro, S.; Dorado, R.; Morente, M. Synthesis and Diastereoselective Complexation of Enantiopure Sulfinyl Dienes: The Preparation of Sulfinyl Iron(0) Dienes. *J. Org. Chem.* **1997**, *62*, 6326–6343.

(12) (a) Seco, J. M.; Quiñoá, E.; Rigüera, R. The Assignment of Absolute Configuration by NMR. *Chem. Rev.* **2004**, *104*, 17–118.

(b) Freire, F.; Seco, J. M.; Quiñoá, E.; Rigüera, R. Determining the Absolute Stereochemistry of Secondary/Secondary Diols by  $^1\text{H}$  NMR: Basis and Applications. *J. Org. Chem.* **2005**, *70*, 3778–3790.

(13) Fürstner, A.; Stimson, C. C. Two Manifolds for Metal-Catalyzed Intramolecular Diels–Alder Reactions of Unactivated Alkynes. *Angew. Chem., Int. Ed.* **2007**, *46*, 8845–8849.

(14) See ESI for details.

(15) According to the structure of several anion models, even with partially restricted conformations, the presence of the sulfoxide did not exert a clear differentiation of both faces of the diene (see structure of the most stable anion model in the ESI).

(16) Pinkerton, D. M.; Banwell, M. G.; Willis, A. C. Chemo-enzymatic Access to Versatile Epoxyquinol Synthons. *Org. Lett.* **2009**, *11*, 4290–4293.

(17) Darwish, A.; Lang, A.; Kim, T.; Chong, M. The Use of Phosphine Ligands to Control the Regiochemistry of Pd-Catalyzed Hydrostannations of 1-Alkynes: Synthesis of (*E*)-1-Tributylstannyl-1-alkenes. *Org. Lett.* **2008**, *10*, 861–864.

(18) Fernández de la Pradilla, R.; Tortosa, M.; Castellanos, E.; Viso, A.; Baile, R. Sulfoxide-Directed Intramolecular [4 + 2] Cycloadditions between 2-Sulfinyl Butadienes and Unactivated Alkynes. *J. Org. Chem.* **2010**, *75*, 1517–1533.

(19) Dalling, A. G.; Späth, G.; Fürstner, A. Total Synthesis of the Tetracyclic Pyridinium Alkaloid *epi*-Tetradehydrohalicyclamine B. *Angew. Chem., Int. Ed.* **2022**, *61*, No. e202209651.

(20) Zhou, W.; Voituriez, A. Gold(I)-Catalyzed Synthesis of Highly Substituted 1,4-Dicarbonyl Derivatives via Sulfonium [3,3]-Sigmatropic Rearrangement. *Org. Lett.* **2021**, *23*, 247–252.

(21) Fernández de la Pradilla, R.; Castro, S.; Manzano, P.; Martín-Ortega, M.; Priego, J.; Viso, A.; Rodríguez, A.; Fonseca, I. Highly Stereoselective Nucleophilic Epoxidation of Simple Vinyl Sulfoxides. *J. Org. Chem.* **1998**, *63*, 4954–4966.

(22) Jung, M. E.; Light, L. A. Preparation of iodoallylic alcohols via hydrostannylation: spectroscopic proof of structures. *Tetrahedron Lett.* **1982**, *23*, 3851–3854.

(23) Sheppard, G. S.; Wang, J.; Kawai, M.; Fidanze, S. D.; BaMaung, N. Y.; Erickson, S. A.; Barnes, M.; Tedrow, J. S.; Kolaczowski, L.; Vasudevan, A.; Park, D. C.; Wang, G. T.; Sanders, W. J.; Mantei, R. A.; Palazzo, F.; Tucker-Garcia, L.; Lou, P.; Zhang, Q.; Park, C. H.; Kim, K. H.; Petros, A.; Olejniczak, E.; Nettesheim, D.; Hajduk, P.; Henkin, J.; Lesniewski, R.; Davidsen, S. K.; Bell, R. L. Discovery and Optimization of Anthranilic Acid Sulfonamides as Inhibitors of Methionine Aminopeptidase-2: A Structural Basis for the Reduction of Albumin Binding. *J. Med. Chem.* **2006**, *49*, 3832–3849.

(24) Burke, M. D.; Li, J.; Gillis, E. P. Automated synthesis of small molecules using chiral, non-racemic boronates. From PCT Int. Appl., WO2012149182, 2012.

(25) Lipshutz, B. H.; Clososki, G. C.; Chrisman, W.; Chung, D. W.; Ball, D. B.; Howell, J. New Conjunctive Reagents as Cross-Coupling Partners En Route to Retinoid-like Polyenes. *Org. Lett.* **2005**, *7*, 4561–4564.

## Recommended by ACS

### Enantioselective Synthesis of Triarylmethanes via Intermolecular C–H Functionalization of Cyclohexadienes with Diaryldiazomethanes

Maizie Lee and Huw M. L. Davies

MAY 30, 2023

ORGANIC LETTERS

READ 

### Catalytic Enantioselective Intermolecular Three-Component Sulfonylative Difunctionalizations of 1,3-Dienes

Xiao-Dong Liu, Zhi-Min Chen, *et al.*

FEBRUARY 07, 2023

ACS CATALYSIS

READ 

### Enantioselective Synthesis of Bispiro[indanedi-one-oxindole-cyclopropane]s through Organocatalytic [2+1] Cycloaddition

Zhi-Feng Hao, Chuan-Wen Lei, *et al.*

AUGUST 12, 2022

THE JOURNAL OF ORGANIC CHEMISTRY

READ 

### Enantioselective Distal Functionalization of 3-Cyano-4-methylcoumarins through Direct Vinylogous Conjugate Addition to Maleimides

Sanjay Singh, Ravi P. Singh, *et al.*

NOVEMBER 29, 2022

THE JOURNAL OF ORGANIC CHEMISTRY

READ 

Get More Suggestions >