



Universidad Autónoma
de Madrid

Biblos-e Archivo
Repositorio Institucional UAM

Repositorio Institucional de la Universidad Autónoma de Madrid

<https://repositorio.uam.es>

Esta es la **versión de autor** del artículo publicado en:
This is an **author produced version** of a paper published in:

Learning and Individual Differences 22 (2012): 806 – 813

DOI: <https://doi.org/10.1016/j.lindif.2012.04.007>

Copyright: © 2012 Elsevier Inc. All rights reserved. This manuscript version is made available under the CC-BY- NC-ND 4.0 licence

<http://creativecommons.org/licenses/by-nc-nd/4.0/>

El acceso a la versión del editor puede requerir la suscripción del recurso

Access to the published version may require subscription

Rubrics and self-assessment scripts effects on self-regulation, learning and self-efficacy in secondary education

Ernesto Panadero, Jesús Alonso Tapia & Juan Antonio Huertas
Universidad Autónoma de Madrid

Ernesto Panadero, Departamento de Psicología Clínica y de la Salud, Universidad Autónoma de Madrid.

Jesús Alonso-Tapia, Departamento de Psicología Clínica y de la Salud, Universidad Autónoma de Madrid.

Juan Antonio Huertas, Departamento de Psicología Básica, Universidad Autónoma de Madrid.

Correspondence concerning this article should be addressed to Ernesto Panadero, Departamento de Psicología Biológica y de la Salud. Módulo 1. Despacho 24. Facultad de Psicología. Universidad Autónoma de Madrid. 28049, Madrid, Spain. email:ernesto.panadero.uam@gmail.com

This is a pre-print of an article published in Learning and Individual Differences. Personal use is permitted, but it cannot be uploaded in an Open Source repository. The permission from the publisher must be obtained for any other commercial purpose. This article may not exactly replicate [the published version due to editorial changes and/or formatting and corrections during the final stage of publication](#). Interested readers are advised to consult the official published version.

Acknowledgements: Support for this research was provided by grants from the Spanish Education Ministry to Ernesto Panadero (Ref. SEJ2005-00994) and to Jesús Alonso-Tapia (EDU2009-11765).

Recommended citation: Panadero, E., Alonso-Tapia, J., & Huertas, J. A. (2012). Rubrics and self-assessment scripts effects on self-regulation, learning and self-efficacy in secondary education. Learning and Individual Differences, 22(6), 806-813. doi:10.1016/j.lindif.2012.04.007

1. Problem and theoretical framework.

The main objective of this study is to compare the effects of two different self-assessment tools –rubrics and scripts– on self-regulation, learning and self-efficacy. The reason for this goal rests on the importance of self-regulation for learning, and on the role of self-assessment for improving self-regulation

1.1 Self-regulation.

It is frequently said that students do not learn because they lack adequate motivation. Nevertheless, often they lack adequate motivation because, when trying to learn, they do not experience progress, because they are not able to “self-regulate” their learning process (Alonso-Tapia, Panadero, & Ruiz, 2011). As described by Efklides (2011), self-regulation (SR) is a self-initiated and cyclic process through which students self-represent a task, plan how to carry it out, monitor and assess whether its realization is adequate, cope with difficulties and emotions that usually arise, assess their performance and make attributions concerning the cause of the outcomes. Self-regulation is, then, a crucial competence for being a successful learner.

Given the importance of self-regulation, researchers have tried to facilitate its acquisition through interventions focused on the sources of individual differences. For example, instructions have been used to arouse interest and perception of self-efficacy, and to focus students’ attention on different motivational goals; scripts and rubrics have been used to help students to self-assess their learning processes and performance; finally, frequency, opportunity and content of feedback have been used to shape the students’ self-regulation processes (Alonso-Tapia & Panadero, 2010; Dignath & Büttner, 2008; Dignath, Büttner, & Langfeldt, 2008; Zimmerman & Schunk, 2011).

1.2. Self-assessment.

Of all the processes implied in self-regulation, a crucial one, is *self-assessment* (Puustinen & Pulkkinen, 2001). Self-assessment involves comparing one's own execution process and performance with some criteria to become aware of what has been done to change it if necessary, and to learn from it to perform the task better in the future (Lan, 1998). Moreover, according to Efklides' model (2011), the kind and degree of self-assessment may depend, first, on the goals the student is pursuing, that in turn can be affected by teacher's instructions, and second, on its perceived effectiveness, a perception that can be improved by the kind and frequency of teacher's feedback. Therefore, it is important to know whether interventions aimed at promoting self-assessment can help to improve self-regulation, and how and under what conditions –for example, instructions and feedback– can it be done with best results. So, what kind of evidence do we have on the effect of educational interventions on self-assessment?

There is indirect evidence from two meta-analyses about the effectiveness of interventions to promote self-regulation. Dignath and colleagues (Dignath & Büttner, 2008; Dignath et al., 2008) have shown the importance of intervening in early academic years to help students to develop self-regulation, a key ability for being successful in the latter levels of education. They have also shown that it is important to intervene before the students develop performance and avoidance goals that have a negative effect on their learning (Hattie, Biggs, & Purdie, 1996).

Dignath et al. (2008) also found that interventions based on monitoring and evaluation, and thus self-assessment, had the lowest effects on self-regulation, whereas interventions that used *planning* and monitoring, and *planning* and evaluation, were the ones with the greatest effects. How can this difference be explained?

Self-assessment implies judging one's own performance by criteria previously established in a more or less conscious way. These assessment criteria must be clear to

the student from the beginning of the learning processes so that the students can have clear expectations about what their goals are and plan accordingly. The group of studies based only on monitoring or only in evaluation stresses self-evaluation, a procedure that is not an effective method for promoting self-assessment as it does not include the assessment criteria. On the contrary, in studies based on planning-and-monitoring and planning-and-evaluation interventions, the assessment criteria are clear, a fact that can explain the differences found between the two kinds of studies. In sum: an adequate self-assessment intervention should start when planning begins, and should continue throughout the task. There are two types of self-assessment tools that include the assessment criteria and, therefore, are adequate for self-assessment. These are: rubrics and scripts.

Rubrics are self-assessment tools with three characteristics; a list of criteria for assessing the important goals of the task, a scale for grading the different levels of achievement and a description for each qualitative level. Students can compare their work against the criteria or “standards” in the rubric, and then self-grade their work accordingly. Although rubrics are designed to analyze the final product of an activity, it is recommended that they are given to students before they start a task in order to help them establish appropriate goals (Alonso-Tapia & Panadero, 2010; Andrade & Valtcheva, 2009).

The most important question is whether rubrics facilitate students’ self-regulation and learning, and how their effectiveness can be enhanced. Studies on the effects of rubrics on learning, performance and self-efficacy have obtained mixed results (Andrade, Wang, Du, & Akawi, 2009; Jonsson & Svingby, 2007; Schafer, Swanson, Bené, & Newberry, 2001). In Jonsson and Svingby’s review (2007) of 75 studies about

rubrics, they found it difficult to draw any conclusions about improvement in students' learning because the results pointed in different directions.

In conclusion, rubrics have proved to have some positive effects in self-assessment and learning when supported by structured interventions, but just handing them out is no guarantee of success (Jonsson & Svingby, 2007). Further investigation is required on how to structure interventions on rubrics to assure their effectiveness.

Scripts, the second type of self-assessment tool, are specific questions structured in steps to follow the expert model of approaching a task from beginning to end. They are designed to analyze the process being followed in a task, although they can also be used to analyze the final outcome. In this case, however, students focus on performance, and therefore scripts can lose part of its pedagogical utility (Thillmann, Kunsting, Wirth, & Leutner, 2009). In any case, how effective are scripts for promoting self-regulation?

Research has found that, depending on the characteristics and conditions of their application, scripts have plenty of positive features. Their use enhances self-regulation through activating adequate learning strategies, promoting more accurate self-assessment, and a deeper understanding of the content, and thus a higher level of learning (Alonso-Tapia & Panadero, 2010; Bannert, 2009; Kostons, van Gog, & Paas, 2009; Kramarski & Michalsky, 2009, 2010; Montague, 2007). However, these effects have not always been found, a fact that seems to depend on the quality of the script structure and the length of intervention (Berthold, Nückles, & Renkl, 2007; Kitsantas, Reiser, & Doster, 2004; Kollar, Fischer, & Slotta, 2007). Thus, as in the case of rubrics, it is important to study the conditions for script effectiveness.

Rubrics and, especially, scripts seem to have positive effects. The evidence about their effectiveness for improving self-regulation, learning and self-efficacy, is quite solid for scripts but not for rubrics. Nevertheless, no study has compared the relative

effect of these two tools taking into account the contextual conditions that can moderate such effect. Moreover, the use of self-assessment tools in a real classroom situation is embedded in the context of situational variables –for example, instructions and feedback– that can affect personal factors influencing self-regulation such as motivation and self-efficacy (Alonso-Tapia & Fernandez, 2008; Black & William, 1998; Efklides, 2011; Pardo & Alonso-Tapia, 1992; Urdan & Turner, 2005; Zimmerman & Kitsantas, 2005). Since no study has compared the relative effect of rubrics and scripts –in the contextual conditions just mentioned– on self-regulation, achievement and self-efficacy, it was decided to study this effect with some hypotheses derived from the evidence available.

Considering the three independent variables of our study –type of self-assessment help (scripts/rubrics/no tool), type of instruction (process/product oriented), and type of feedback (process/product centered)– our *main hypotheses* are that student's self-regulation, learning and perceived self-efficacy after intervention would be greater if students (a) learned with script or rubric, (b) received process-oriented instructions, and (c) received process-oriented feedback. Moreover, it is also expected that the convergence of these three conditions as well as practice (the three trials) will improve such outcomes. However, several additional considerations suggest that the expected results could be moderated by different variables.

First, activation and depth of self-regulation is related to the student's goal-orientation. It has been found that students with learning goals activate more learning strategies and are more proactive on their learning than students pursuing performance or avoidance goals (Alonso-Tapia, Huertas, & Ruiz, 2010; Zimmerman, 2011). Therefore, it may be that motivational orientations will moderate our results. However, we cannot anticipate the direction of this effect. Students high in learning

orientation could take more advantage of the learning help as far as this help is congruent with their orientation, as Alonso-Tapia and Fernandez (2008) have found. However, it could also happen that such orientation was enough for activating positive self-regulation strategies, and hence that self-assessment tools are of more benefit to students low in learning orientation.

Second, self-efficacy has been found to have a direct effect on self-regulation and to be influenced by learning outcomes (Schunk & Usher, 2011). Thus, if promoting self-assessment affects self-regulation and learning in a positive way, it may be that it produces an improvement of self-efficacy, as some studies suggest (Alonso-Tapia & Panadero, 2010; Andrade et al., 2009). If it is the case, it may be that our results are moderated by self-efficacy perception prior to training.

Finally, the study was conducted in the context of social science instruction evaluating a required competence. According to the Spanish curriculum, Geography learners need to learn how to analyze landscapes for identifying natural and human factors affecting the territory that a landscape represents. The outcome of landscape analysis depends on the degree to which expert criteria are applied while following a more-or-less fixed sequence of steps. Therefore, landscape analysis can be a difficult competence to acquire and so for teacher's support is crucial. In this study we will explore how different instructions, self-assessment tools and feedback influence the acquisition of the competence.

2.- Method

2.1. *Participants*

One hundred and twenty third- and fourth-year secondary school students, 63 females and 57 males, from two public high schools in Madrid (Spain) participated in the study. The mean age was 15.9 years (SD = 11 months). They did not receive any

compensation for their participation, and the schools were chosen based on convenience. Participants were assigned randomly to the twelve experimental conditions.

2.2. Materials

2.2.1. Instruments for assessing dependent and moderating variables

2.2.1.1. Questionnaire of Motives, Expectancies and Values, part A: Goals and goal orientations (MEVA) (Alonso-Tapia, 2005). This questionnaire was used for assessing goal orientations as moderating variables. It includes 76 items to be answered in a five-point Likert scale, and allows the assessment of nine specific motives (mean $\alpha = .77$), and three general goal orientations: Learning ($\alpha = .92$), performance ($\alpha = .81$), and avoidance ($\alpha = .83$).

2.2.1.2. Self-regulation measures. In order to reach a good estimation of self-regulation, following the advice of Boekaerts and Corno (2005), two different measures were used for assessing this process:

2.2.1.3. Emotion and Motivation Self-regulation Questionnaire (EMSR-Q). This questionnaire includes 36 items answered in a five-point Likert scale. They are grouped in two scales, *Learning self-regulation*, with 19 items ($\alpha = .90$), and *Performance/avoidance self-regulation*, with 17 items ($\alpha = .88$) –Cronbach alphas computed using data gathered in this study–. The first scale includes self-messages or actions orientated to learning goals, for example: “I will plan the activity before starting to execute it”. The higher the value in this scale, the more positive is self-regulation for learning. The second scale includes self-messages or actions showing lack of self-regulation or orientated to performance, for example: “I am getting nervous. I don’t know how to do it”. The higher the values in this scale, the more negative will be learning self-regulation.

2.2.1.4. *On-Line Self-Regulation Index*. To calculate this measure, students were asked to express their thoughts and feelings aloud while doing the landscape analysis. Thinking-aloud protocols are considered a good representation of the self-regulatory actions and metacognitive processes of students during an activity (Ericsson & Simon, 1993). They were recorded and later analyzed using the content of each complete proposition (i.e., stand-alone idea) as the unit of analysis. Proposition content was classified into one of three categories:

- *Descriptive propositions*: those in which the content refers to what the participant was observing while analyzing the landscape;
- *Self-regulatory propositions*: Those whose content referred to questions asked while receiving instructions, or included messages for controlling disturbing emotions, planning, help-seeking, or revision, and questions of clarification during feedback.
- *Negative emotional self-regulation propositions* were computed on negative (e.g. “I am so nervous I cannot perform this task”). However, this kind of self-regulation proposition only represented 1% of the total. Two researchers classified all the propositions independently according to these categories. Inter-rater agreement was 94%. Finally, to normalize scores, the number of self-regulatory propositions of each student was divided by the sum of self-regulatory propositions plus descriptive propositions. Last, the on-line SRI was calculated for each of the three landscapes to evaluate the occasion/practice effect.

2.2.1.5. *On-Line Self-Regulation Index Plus*. This measure is similar to the previous one with the exception of a new type of proposition: *checked proposition*. This proposition is similar to the descriptive propositions, but before expressing the idea, the participant

looked at the rubric or the script for information, a behavior that implies self-regulation.

This measure is only applicable to the participants using the rubric or the script.

2.2.1.6. Learning index. Participants wrote their conclusions once they had finished the oral analysis of each of the three landscapes. The written texts were divided into propositions, and then were evaluated as correct or incorrect using a specific analysis model for each landscape provided by two expert Social-Science teachers. From this model a code of categories had been developed in a previous study (Alonso-Tapia & Panadero, 2010) under which students' propositions could be classified. An example is included in Table 1. **[Insert Table 1]** The percentage of agreement between coders for the three different landscapes was 85%, 87% and 81%.

2.2.1.7. Self-efficacy questionnaire. The self-efficacy questionnaire designed for this study includes eight specific items of landscape analysis, for example: "Do you feel able to understand and interpret a landscape?" It is scored in a seven-point scale, and has a reliability index $\alpha = .87$, computed using data gathered in this study.

2.2.2. Instruments used for the intervention

2.2.2.1. Instruction sheet. A sheet with the main instructions was handed out in case the participants wanted to review the instructions during the activity.

2.2.2.2. Landscapes. Three PowerPoint presentations were created (Figure 1) **[Insert]** containing four pictures of the same landscape taken from different perspectives providing complementary information. Each presentation showed a different type of landscape: (a) a rural area with Oceanic climate, (b) a mining area with Mediterranean climate, and (c) an urban area with Continental climate. The difficulty increased throughout the task, the third landscape being the most difficult. Participants could navigate the way they preferred through the presentation.

2.2.2.3. *Self-assessment tools: rubric and script.* For the design of the self-assessment tools, two Social Science experts with vast experience in analyzing landscapes established the assessment criteria. With these criteria, the questions for the scripts were formulated, as well as the scoring categories and examples of them for the rubric. A scholar not related to this study analysed the rubric and the script to confirm that both tools contained the same criteria. The script and the rubric are shown in Appendix A and B.

2.2.2.4. *Instructions: performance vs. process.* The interviewer has a set of different instructions depending on the experimental condition. The sentences for creating the performance condition were: “I will show you a series of landscapes for you to observe, describe and, most important, to give an explanation of the factors that determine the current configuration of the landscape. You will receive feedback after each landscape about your performance”. For creating the process condition, the last sentence was shortened to “You will receive feedback after each landscape”, and the following sentences were added: “As you are going to do the task several times, you will have room for improvement. If you find difficulties, don’t worry; relax, because you will have more opportunities to learn. The most important thing is that you don’t focus exclusively on the results, but on learning how to do the analysis”.

2.2.2.5. *Feedback: performance vs. process.* The interviewer has a set of two different feedbacks to be given to the participants. This set included an expert analysis of the landscape the participant just analyzed. There were two versions in the set: performance and process. For example, if the participants in the performance-feedback condition did not mention the relief, they were told “You did not mention relief”, but if they were in the process-feedback condition, they were told, “One important feature is relief. In this

landscape, it is abrupt. Considering the effect of the relief is important because it is a main factor of the landscape.”

2.3. Design

An experimental design was used with a 2 x 3 x 2 structure. There were three between-group independent variables: (1) type of instructions, oriented to process or to performance, (2) presence or absence of self-assessment tool: control vs. rubric vs. script, and (3) feedback, oriented to process or to performance. Ten students were assigned to each of the 12 conditions. There was also one within-group variable: the number of landscape tasks completed (three trials).

2.4. Procedure

Participants completed the goal orientation questionnaire (MEVA) in their normal classroom settings. Afterwards, the participants were taken individually to the experimental setting, a room where they sat down in front of a computer where the landscapes were presented, equipped with a web-camera. Before starting the task, each participant received the instructions, which were the same for all of the groups, except for sentences that created the conditions “process oriented” or “performance oriented”.

Each participant was shown an example of a landscape, one different from those to be analyzed, so that they could visualize what they were about, ask questions, and estimate their level of competence, and then completed *the self-efficacy scale*.

Participants in the rubric condition were given the rubric with information regarding its meaning: “Here you have a rubric that can be of help if you want to self-assess your work. When a teacher evaluates a landscape analysis, he/she examines in which category your analysis fit into. In that way, he/she can score your work according to the examples that you can find in each category to compare your analysis against them”. Participants in the script conditions were given the script and the following

information: “Here you have a script that can be of help if you want to self-assess your work. When a teacher evaluates a landscape analysis, he/she examines whether you have *followed the steps* outlined in this script. If you take *these steps* into account, you will become aware of your work quality.”

The participant would then start the first analysis saying aloud what he/she was thinking. The verbalized thoughts were recorded by the web-camera, and later were coded to obtain the on-line self-regulation index.

Once the participants reached their conclusions, they entered them as text into the computer, and then received feedback regarding their performance based on the assigned conditions of “process feedback” or “performance feedback”. The participants who had rubric or script were given feedback using the tools. For example: “As can be seen in the category of Natural Elements, you have not informed about the relief and vegetation”. After the feedback, the participants moved to the second landscape, and the procedure was repeated, and then again for the third landscape.

When the participants had finished the analyses, they completed the self-regulation questionnaire and, again, the self-efficacy scale. When given the self-regulation questionnaire, they were told to reflect about their actions during the task so that their answers reflected the self-regulatory self-messages and actions that took place while carrying it out. The experiment had an average length of 2 hours and 45 minutes per participant.

2.5. Data analyses

First, One-Way ANOVAs were computed to test whether or not students differed in goal orientations, the moderating variables. As no significant differences were found in these *variables*, the data on each dependent variable –the self-regulation questionnaire scores, the on-line self-regulation index and the learning index– were

analyzed using Repeated Measure ANOVAs instead of ANCOVAs. Between-subject factors corresponded to each of the twelve conditions of the study, and the within-subject factor to the scores for the three landscape analyses each student completed. Regarding self-efficacy a Repeated Measure ANOVA was performed using the pre and post intervention measures as the within-subject factor.

3. Results

3.1. Intervention effects on self-regulation

3.1.1. *Emotion and Motivation Self-regulation Questionnaire (EMSR-Q)*. Contrary to our expectations, no significant effects were found in the *Learning self-regulation scale* either for the type of instructions ($p = .705$), or for the self-assessment tools ($p = .199$), nor for the kind of feedback ($p = .578$), nor for the interactions.

In the *Performance/avoidance self-regulation scale* two marginal effects were found. First, the type of instructions, $F(1, 118) = 3.288$, $p = .073$; Performance $M = 21.18$, Process $M = 18.83$; $\eta^2 = .030$, where, as expected, the participants that received instructions oriented to performance experienced more problems in controlling negative thoughts and emotions and focusing on learning. Second, the type of feedback, $F(1, 118) = 3.56$, $p = .062$; Performance $M = 21.23$, Process $M = 18.78$; $\eta^2 = .032$, where, also as expected, the participants that received performance feedback reported more performance-avoidance self-regulated actions. The effect of the use of the self-assessment tool was not significant ($p = .140$), neither were the interactions ($p = .11$).

3.1.2. *On-Line Self-Regulation Index*. As Figure 2 shows [Insert], the occasion effect was significant, $F(1, 118) = 3.45$, $p < .05$, First Landscape $M = .195$, Second Landscape $M = .160$, Third Landscape $M = .140$; $\eta^2 = .031$, showing that, taking together the results of the three groups, the more landscapes the participants analyzed, the less self-

regulating statements were verbalized to complete the task. In this variable the effect of the self-assessment tool used was also significant, $F(1, 118) = 5.99, p < .001$; Control $M = .106$, Rubric $M = .157$, Script $M = .231$; $\eta^2 = .100$, with the script group showing a higher level of on-line self-regulation than the control group ($p < .001$) and the rubric group ($p < .05$) and, at the same time, the rubric group higher than the control group but not significantly ($p = .160$). That fact means that the use of scripts has the highest effect on on-line self-regulation.

3.1.3. On-Line Self-regulation Index Plus. The interaction self-assessment tool and occasion was significant, $F(1, 78) = 4.52, p < .001$ Rubric $M = .278$, Script $M = .433$. This means that the participants using the script performed more self-regulated actions involving their instrument than the participants using the rubric did.

3.2. Intervention effects on learning

The only significant effect on learning was that of the interaction between self-assessment tool and occasion, $F(2, 108) = 7.85, p < .001$; $\eta^2 = .127$. As can be seen in Figure 3 **[Insert]**, the script and rubric group outperformed the control group from the first landscape.

3.3. Intervention effects on self-efficacy

From the intervention effects on self-efficacy, only two interactions were significant. First, the occasion-feedback interaction, $F(1, 106) = 7.12, p < .01$; $\eta^2 = .063$, Performance feedback $M = 40.09$, Process feedback $M = 41.42$. As can be seen in Figure 4 **[Insert]**, feedback increases self-efficacy more if centered on process than on performance. Second, the triple interaction self-assessment tool/feedback/occasion was also significant, $F(2, 106) = 3.527, p < .05$; $\eta^2 = .062$. As is shown in Figure 5 **[Insert]**, this means that the already observed effect of the interaction occasion-feedback is higher when using rubrics than in the other cases.

4. Discussion

The main objective of this study was to test the effects of different self-assessment tools – rubrics and scripts – in the context of different types of instructions and feedback, on self-regulation, learning and self-efficacy. What has been the contribution of our study in relation to this objective?

4.1. *Effects of assessment tools.*

Considering first the *effects of self-assessment tools on self-regulation*, our study supports our two hypotheses, that the use of self-assessment tools would promote a higher level of self-regulation than if no self-assessment tools were provided, and that scripts would enhance self-regulation more than rubric. However, some clarifications need to be made.

In the case of self-regulation, evidence comes only from the on-line self-regulation results, but not from the self-regulation questionnaire where no significant effects were found. This unexpected finding may be due to the fact that each measure assesses different aspects of self-regulation (Winne, 2010). On-line measures assess cognitive learning self-regulation directly while the questionnaire assesses “self-regulation awareness” once the task is finished.

It is also important to point out that increasing practice seems to diminish *On-line learning self-regulation* scores, an effect probably due to automation of learning self-regulation processes. However, the fact that there were significant differences between rubric and script groups in the *On-line Self-Regulation Index Plus* – an index sensitive to a greater amount of self-regulation actions – showed that scripts positively increased self-regulation and that they do it more than rubrics,

In sum, the results regarding self-regulation support the main hypotheses, also giving support to the recommendation of Boekaerts and Corno (2005) of using situational measures along with questionnaires. Regarding prior research, our results are in line with those that explored the effect of scripts (and also prompts and cues) on self-regulation (e.g. Bannert, 2009; Berthold et al., 2007; Kramarski & Dudai, 2009; Kramarski & Michalsky, 2010).

As for the *effects of self-assessment tools on learning*, according to our results the hypothesis that the use of the self-assessment tools would increase learning over the control group can be maintained. The use of rubrics and scripts has a positive effect on enhancing the students' mastery of the task because they include the key aspects relevant for the task. Similar results have been found in previous research on scripts effects (Alonso-Tapia & Panadero, 2010; Bannert, 2009; Kostons et al., 2009; Kramarski & Michalsky, 2009, 2010; Montague, 2007) and mixed results on rubrics (Andrade et al., 2009; Jonsson & Svingby, 2007; Schafer et al., 2001).

Finally, the results did not support our hypothesis on the *effect of the self-assessment tool considered alone on self-efficacy*. This result is in line with previous research (Alonso-Tapia & Panadero, 2010; Andrade et al., 2009). It seems that providing students with scripts or rubrics is not enough to create the mastery experiences necessary for increasing the sense of efficacy (van Dinther, Dochy, & Segers, 2010).

4.2. Effects of task-instructions.

The second research question in this study concerned the *role of task-instructions* in self-regulation, learning and self-efficacy. When teachers introduce learning tasks, their instructions can underline learning or performance goals that can influence the learning classroom climate, the students' own goals and the way they

approach learning. However, no significant effect was found in this study. There is no basis to explain this finding.

4.3. *Effects of type of feedback.*

The third research question had to do with the effect of *type of feedback* on self-regulation, learning and self-efficacy. There are many studies demonstrating the importance of feedback for improving learning (Black & William, 1998; Crooks, 1988). However, studies on the effects of kind of feedback on self-regulation and self-efficacy are scarce. So, what evidence do our results provide on such effects? Considered alone, feedback increases self-efficacy more if it centers on process more than on performance. This is an expected effect, as process feedback, by its own nature, helps students to understand the reasons for their successes and failures. Probably, feedback contributes to create the mastery experiences already mentioned in the review of van Dinther et al. (2010). No other effect of feedback, considered alone, was significant.

4.4 Moderating effects of instructions and feedback on self-assessment tools effects

Instructions and feedback were introduced in the study because they could moderate the effect of rubrics and scripts. In the context of Efklides' self-regulation review and model (2011), instructions and feedback can affect motivation and self-efficacy which, in turn, can affect the kind and degree of self-regulation. However, no interactions affecting self-regulation were found, except that already described between type of self-assessment tool and practice. This lack of effect from interactions between the three independent variables may be due to the fact that self-regulation is a process depending more on present contextual variables.

Regarding self-efficacy, when the use of rubrics was followed by feedback centered on process self-efficacy increased significantly more than in any other

condition. This unexpected result, in line with results found by van Dinther et al. (2010), may have been due to the combination of the clarity of performance criteria provided by rubrics and the information provided by the process feedback, which suggests that the combination of these kinds of information help students to cope efficiently with this type of learning tasks.

4.5 Limitations and educational implications

Our results have several theoretical and educational implications. However, before describing them it is necessary to consider several limitations. First, although a considerable number of students participated for such a complex and long experiment, the sample was of medium size and quite homogeneous. This is especially relevant for the analysis that involved the twelve conditions, as each group was filled with ten participants and this might limit the confidence on these specific statistical results. Second, and most important, the study was not carried out in real classrooms where different personal and social factors can mediate effort and self-regulation. Third, only a certain kind of task was used. Nevertheless, different tasks can demand procedural knowledge of greater complexity, a fact that can moderate the effect of using self-assessment tools. These limitations imply that future studies are needed to highlight whether our results can be generalized to natural classroom settings, as well as to other subjects, students and learning tasks.

In spite of the limitations just described, our results have some theoretical implications. They underscore the importance of promoting self-assessment to enhance self-regulation and learning, as well as the need to take into account the importance of precise feedback oriented to process in order to favor the increase in self-efficacy that, in turn, can affect self-regulation positively. These factors can influence initial interest and motivation (Efklides, 2011) and, through them, the effect of scripts and rubrics on

self-regulation and learning. Such a potential moderating role is a limitation for future studies to address.

Our study also has several educational implications. First, as the regular use of scripts and rubrics seems to favor self-regulation and learning, secondary teachers could help their students by providing them with these tools. Second, the effect on self-regulation is less in the case of rubrics than in the case of scripts, which suggests that, in the long run, it is better to focus students' attention on process –as scripts do– than on performance. Third, when students have information on both performance and process criteria –as happened in the condition rubrics*feedback-on-process–, it is more likely that they experience being able to cope efficiently with learning tasks. In conclusion, the implementation of scripts and rubrics is recommended for creating the positive conditions to promote self-assessment (Goodrich, 1997) in light of our results.

References

- Alonso-Tapia, J. (2005). Motives, expectancies and value-interests related to learning: The MEVA questionnaire. *Psicothema*, 17(3), 404-411.
- Alonso-Tapia, J., & Fernandez, B. (2008). Development and initial validation of the classroom motivational climate questionnaire (CMCQ). *Psicothema*, 20(4), 883-889.
- Alonso-Tapia, J., & Pardo, A. (2006). Assessment of learning environment motivational quality from the point of view of secondary and high school learners. *Learning and Instruction*, 16(4), 295-309. doi: 10.1016/j.learninstruc.2006.07.002
- Alonso-Tapia, J., Huertas, J. A., & Ruiz, M. A. (2010). On the nature of motivational orientations: Implications of assessed goals and gender differences for motivational goal theory. *The Spanish Journal of Psychology*, 13(1), 232-243.
- Alonso-Tapia, J., & Panadero, E. (2010). Effect of self-assessment scripts on self-regulation and learning. *Infancia y Aprendizaje*, 33(3), 385-397.

- Alonso-Tapia, J., Panadero, E. & Ruiz, M. (2012). Development and validity of the Emotion and Motivation Self-regulation Questionnaire (EMSR-Q). *Paper submitted for publication*. Madrid: Universidad Autónoma.
- Andrade, H. & Valtcheva, A. (2009). Promoting learning and achievement through self-assessment. *Theory Into Practice*, 48(1), 12-19.
- Andrade, H., Wang, X. L., Du, Y., & Akawi, R. L. (2009). Rubric-referenced self-assessment and self-efficacy for writing. *Journal of Educational Research*, 102(4), 287-301.
- Bandura, A. (1997). Self-efficacy: The exercise of control. New York: W. H. Freeman and Company.
- Bannert, M. (2009). Promoting self-regulated learning through prompts. *Zeitschrift Fur Padagogische Psychologie*, 23(2), 139-145. doi: 10.1024/1010-0652.23.2.139
- Berthold, K., Nückles, M., & Renkl, A. (2007). Do learning protocols support learning strategies and outcomes? The role of cognitive and metacognitive prompts. [Article]. *Learning and Instruction*, 17(5), 564-577. doi: 10.1016/j.learninstruc.2007.09.007
- Black, P., & William, D. (1998). Assessment and classroom learning. *Assessment in Education: Principles, Policy and Practice*, 5(1), 7-73.
- Boekaerts, M. (2011). What have we learned about the social context-student engagement link?. *Teachers College Record*, 113(2), 375-393.
- Boekaerts, M., & Corno, L. (2005). Self-regulation in the classroom: A perspective on assessment and intervention. *Applied Psychology-an International Review-psychologie Appliquee-revue Internationale*, 54(2), 199-231.
- Crooks, T. J. (1988). The impact of classroom evaluation practice on students. *Review of Educational Research*, 58(4), 438-481.

- Deci, E. L., & Ryan, R. M. (1985). Intrinsic motivation and self-determination in human behavior. New York: Plenum.
- Dignath, C., & Büttner, G. (2008). Components of fostering self-regulated learning among students. A meta-analysis on intervention studies at primary and secondary school level. *Metacognition and Learning*, 3, 231-264. doi: 10.1007/s11409-008-9029-x
- Dignath, C., Büttner, G., & Langfeldt, H. (2008). How can primary school students learn self-regulated learning strategies most effectively? A meta-analysis on self-regulation training programs. *Educational Research Review*, 3(2), 101-129. doi: 10.1016/j.edurev.2008.02.003
- Efklikes, A. (2011). Interactions of metacognition with motivation and affect in self-regulated learning: The MASRL model. *Educational Psychologist*, 46(1), 6 - 25.
- Elliot, A. J., & Covington, M. V. (2001). Approach and avoidance motivation. *Educational Psychology Review*, 13(2), 73-92. doi: 10.1023/a:1009009018235
- Ericsson, K. A., & Simon, H. A. (1993). Protocol analysis: Verbal reports as data. Cambridge, MA: MIT Press.
- Goodrich, H. W. (1997). Student self-assessment: At the intersection of metacognition and authentic assessment. 57, ProQuest Information & Learning, US.
- Hattie, J., Biggs, J., & Purdie, N. (1996). Effects of learning skills interventions on student learning: A meta-analysis. *Review of Educational Research*, 66(2), 99-136. doi: 10.3102/00346543066002099
- Jonsson, A., & Svingby, G. (2007). The use of scoring rubrics: Reliability, validity and educational consequences. *Educational Research Review*, 2, 130-144.

- Kitsantas, A., Reiser, R. A., & Doster, J. (2004). Developing self-regulated learners: Goal setting, self-evaluation. *The Journal of Experimental Education*, 72(4), 269-287.
- Kollar, I., Fischer, F., & Slotta, J. D. (2007). Internal and external scripts in computer-supported collaborative inquiry learning. *Learning and Instruction*, 17(6), 708-721. doi: 10.1016/j.learninstruc.2007.09.021
- Kostons, D., van Gog, T., & Paas, F. (2009). How do I do? Investigating effects of expertise and performance-process records on self-assessment. *Applied Cognitive Psychology*, 23(9), 1256-1265. doi: 10.1002/acp.1528
- Kramarski, B., & Dudai, V. (2009). Group-metacognitive support for online inquiry in mathematics with differential self-questioning. *Journal of Educational Computing Research*, 40(4), 377-404.
- Kramarski, B., & Michalsky, T. (2009). Three metacognitive approaches to training pre-service teachers in different learning phases of technological pedagogical content knowledge. *Educational Research and Evaluation: An International Journal on Theory and Practice*, 15(5), 465 - 485.
- Kramarski, B., & Michalsky, T. (2010). Preparing preservice teachers for self-regulated learning in the context of technological pedagogical content knowledge. *Learning and Instruction*, 20(5), 434-447. doi: 10.1016/j.learninstruc.2009.05.003
- Kuhl, J. (2000). A functional-design approach to motivation and self-regulation. In M. Boekaerts, P. R. Pintrich & M. Zeidner (Eds.), *Handbook of self-regulation* (pp. 111-169). San Diego, CA: Academic Press.
- Lan, W. Y. (1998). Teaching self-monitoring skills in statistics. In D. H. Schunk & B. J. Zimmerman (Eds.), *Self-regulated learning: From teaching to self-reflective practice*. New York: Guilford Press.

- Montague, M. (2007). Self-regulation and mathematics instruction. *Learning disabilities Research & Practice*, 22(1), 75-83.
- Pardo, A., & Alonso-Tapia, J. (1992). Estrategias para el cambio motivacional. In J. Alonso-Tapia (Ed.), *Motivar en la adolescencia* (pp. 331-377). Madrid, Spain: Universidad Autónoma.
- Puustinen, M., & Pulkkinen, L. (2001). Models of self-regulated learning: A review. *Scandinavian Journal of Educational Research*, 45(3), 269-286. doi: 10.1080/00313830120074206
- Schafer, W. D., Swanson, G., Bené, N., & Newberry, G. (2001). Effects of teacher knowledge of rubrics on student achievement in four content areas. *Applied Measurement in Education*, 14(2), 151-170.
- Senko, C., Hulleman, C. S., & Harackiewicz, J. M. (2011). Achievement goal theory at the crossroads: Old controversies, current challenges, and new directions. *Educational Psychologist*, 46(1), 26 - 47.
- Schunk, D. H., & Usher, E. L. (2011). Assessing self-efficacy for self-regulated learning. In B. J. Zimmerman & D. H. Schunk (Eds.), *Handbook of self-regulation of learning and performance* (pp. 282-297). New York: Routledge
- Thillmann, H., Kunsting, J., Wirth, J., & Leutner, D. (2009). Is it merely a question of "What" to prompt or also "When" to prompt? The role of point of presentation time of prompts in self-regulated learning. *Zeitschrift Fur Padagogische Psychologie*, 23(2), 105-115. doi: 10.1024/1010-0652.23.2.105
- Urdan, T., & Turner, J. C. (2005). Competence motivation in the classroom. In A. J. Elliot & C. S. Dweck (Eds.), *Handbook of competence and motivation* (pp. 297-317). New York: Guilford.

- van Dinther, M., Dochy, F., & Segers, M. (2010). Factors affecting students' self-efficacy in higher education. *Educational Research Review*, 6(2), 95-108. doi: 10.1016/j.edurev.2010.10.003
- Weiner, B. (1986). An attributional theory of motivation and emotion. New York: Springer-Verlag.
- Winne, P. H. (1996). A metacognitive view of individual differences in self-regulated learning. *Learning and Individual Differences*, 8(4), 327-353.
- Winne, P. H. (2010). Improving measurements of self-regulated learning. *Educational Psychologist*, 45(4), 267-276. doi: 10.1080/00461520.2010.517150
- Winne, P. H. (2011). A cognitive and metacognitive analysis of self-regulated learning. In B. J. Zimmerman & D. H. Schunk (Eds.), *Handbook of self-regulation of learning and performance* (pp. 15-32). New York: Routledge.
- Zimmerman, B. J. (2011). Motivational sources and outcomes of self-regulated learning and performance. In B. J. Zimmerman & D. H. Schunk (Eds.), *Handbook of self-regulation of learning and performance* (pp. 49-64). New York: Routledge.
- Zimmerman, B. J., & Kitsantas, A. (2005). The hidden dimension of personal competence: Self-Regulated learning and practice. In A. J. Elliot & C. S. Dweck (Eds.), *Handbook of competence and motivation* (pp. 509-526). New York: Guilford Press.
- Zimmerman, B. J., & Schunk, D. H. (2011). *Handbook of self-regulation of learning and performance*. New York: Routledge.

Goes in the printed version and in the on-line version.

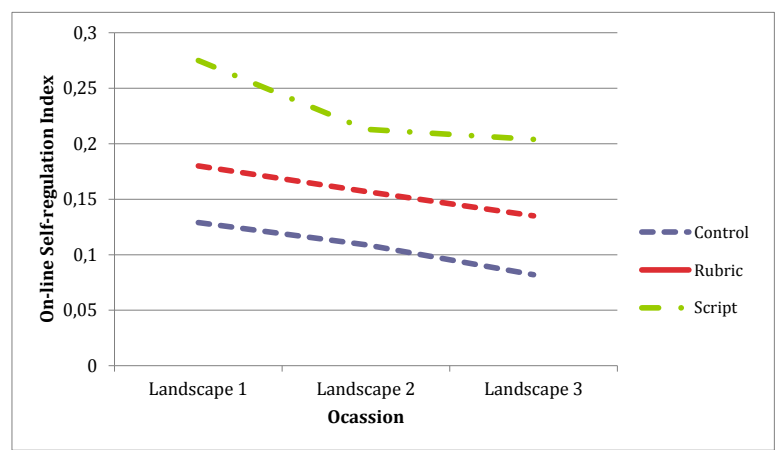
Figure 1.

Example of a set of landscapes used in the study.



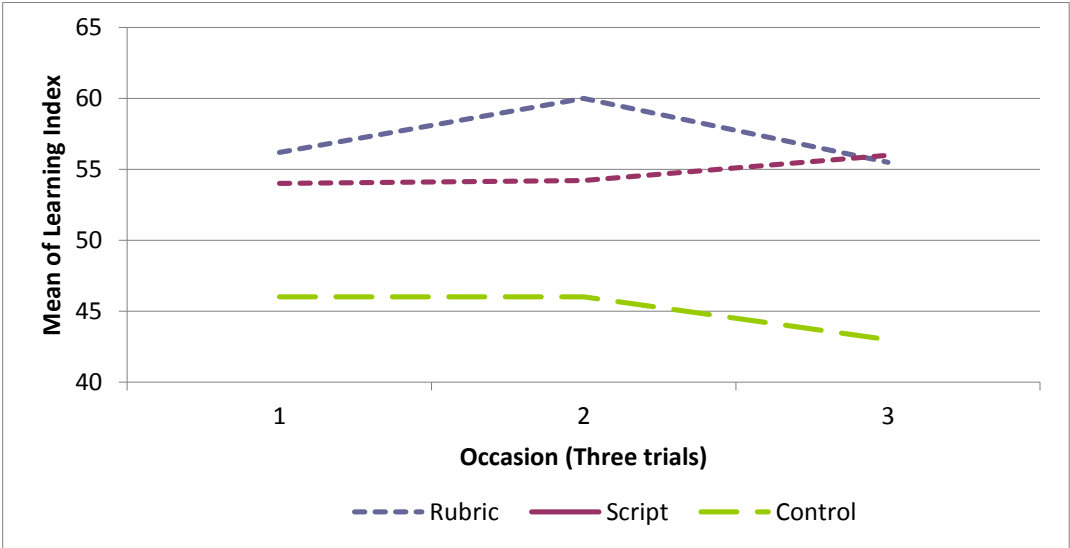
Goes in the printed version and in the on-line version.

Figure 2.
Effect of interaction between Type of Self-assessment tool and Occasion on On-line Self-regulation Index



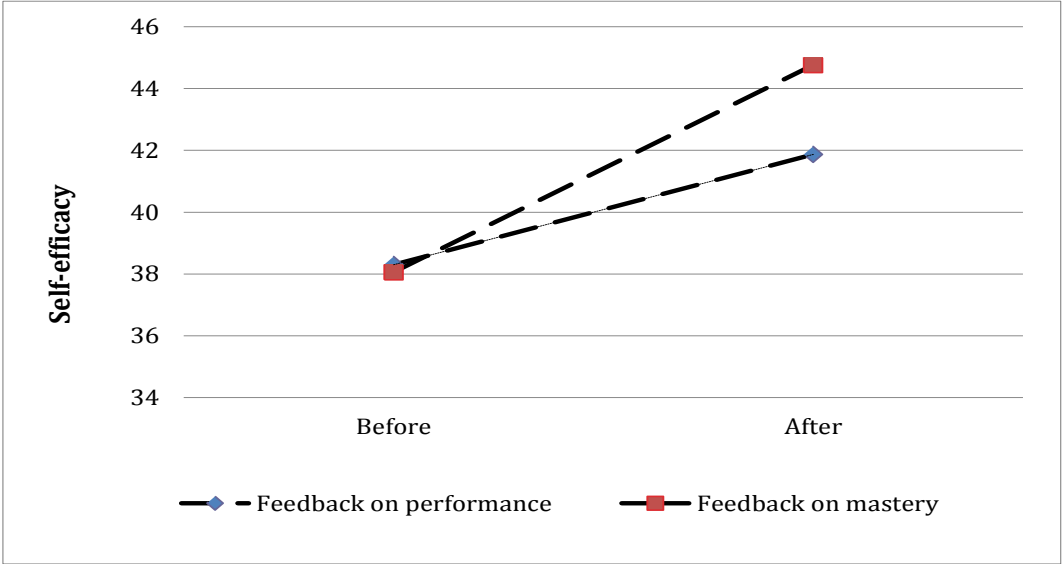
Goes in the printed version and in the on-line version.

Figure 3.
Effect of interaction between Type of Self-assessment tool and Occasion on learning



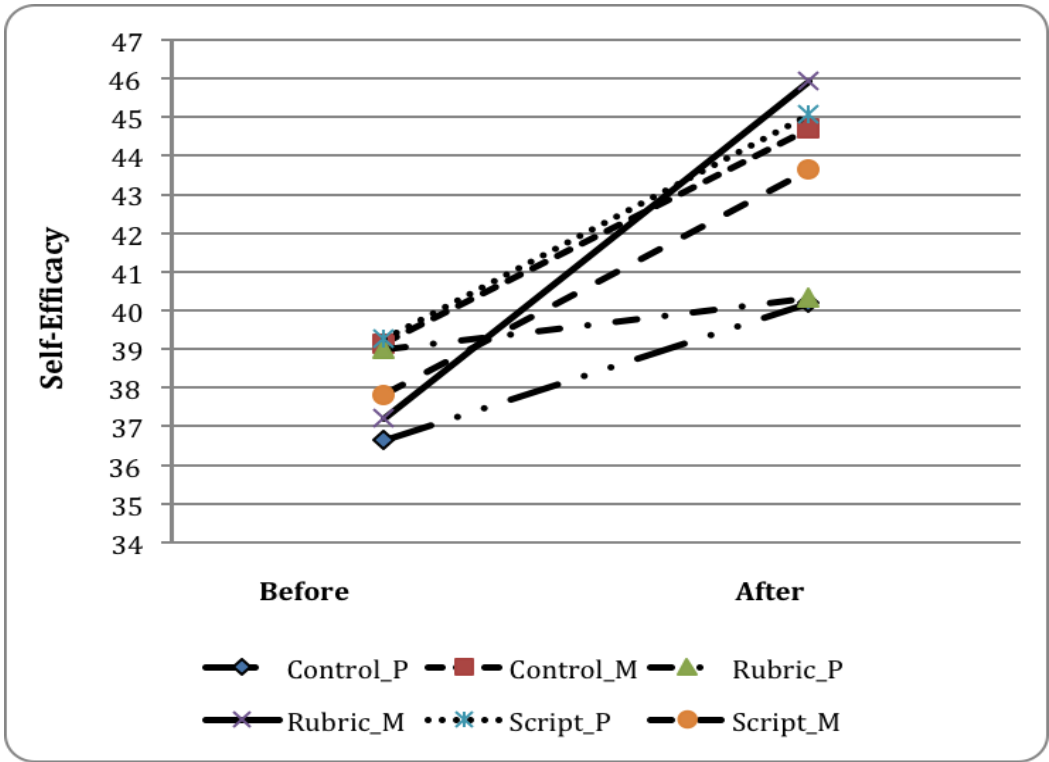
Goes in the printed version and in the on-line version.

Figure 4.
Effect of interaction between Type of Feedback and Occasion on self-efficacy



Goes in the printed version and in the on-line version.

Figure 5.
Effect of interaction among Type of Self-assessment tool, Feedback and Occasion on self-efficacy¹.



¹ P: Performance feedback; M: Mastery-feedback

ONLY GOES IN THE ON-LINE VERSION.

Appendix A

Script to learn how to analyse a landscape

1) GENERAL IMPRESSION	4) INTERPRETATION
What I am seeing?	What natural, human or both features contributed to the landscape looking the way it does?
2) PERSPECTIVE	
From where am I seeing it? Are there different planes? What is in each of them?	
3) FEATURES	
a) Natural: <ul style="list-style-type: none"> - Relief forms? - Type of vegetation? - Are there rivers? What about rain, it is more or less frequent? - What information gives me the colours? 	a) Natural <ul style="list-style-type: none"> - The type of soil? - Weather? - Erosion and sedimentation? - Earthquakes? - Constructing agents? (Volcanoes, coral, etc.)
b) Human: <ul style="list-style-type: none"> - About settlement: <ul style="list-style-type: none"> o Is there any? <ul style="list-style-type: none"> If yes, where is it placed? (coast, mountain, plain, near a river, etc.) o If yes, what type is it? <ul style="list-style-type: none"> Rural? If so, is it concentrated or spread? Urban? If so, what is the form of the city? (Irregular, concentric, lineal, etc.) What type of functions does the city have? (Industrial, residential, commercial, tourism, etc.) - Communication routes <ul style="list-style-type: none"> Are there any? What type? - Economic activity <ul style="list-style-type: none"> Is there any? What type? (Agriculture, mining, fishery, industry, tourism, etc.) 	b) Human <ul style="list-style-type: none"> - What activities modify the landscape? - What effects do they have?
	5) CLASSIFICATION
	<ul style="list-style-type: none"> - Is the landscape mostly natural – nature in a wild state? <ul style="list-style-type: none"> Why do I think that way? - Is the landscape mostly agrarian – are there farms and cultivation? <ul style="list-style-type: none"> Why do I think that way? - Is the landscape mostly industrial – are there factories? <ul style="list-style-type: none"> Why do I think that way? - Is the landscape mostly urban – are there human settlements? <ul style="list-style-type: none"> Why do I think that way? - In conclusion, what type of landscape is it? Why do I think that way?
	<i>Has this script helped me to do the landscape analysis?</i>

ONLY GOES IN THE ON-LINE VERSION.

Appendix B

Rubric for landscape analysis

	4	3	2	1
GENERAL IMPRESSION & PERSPECTIVE	I reported about my general impression of the landscape. I also reported about the different pictures and tried to situate them in the most global and distant picture.	I reported about my general impression of the landscape but I did not situate them in the most global and distant picture.	I only reported about the fact that the pictures seemed to be from the same place but nothing else.	I didn't report my general impression of the landscape or look for different perspectives.
FEATURES	I reported about natural features like: relief forms, vegetation, rivers, colours, etc. I also reported about human features like: settlements and what type (rural, urban, etc.), roads or communication routes, signs of economic activities, etc.	I reported at least two natural features: relief forms, vegetation, rivers, colours, etc. I also informed about at least two human features: settlements and what type (rural, urban, etc.), roads or communication routes, signs of economic activities, etc.	I just reported one specific natural feature (for example: vegetation, rivers, colours, etc.) I just informed about one specific human feature (for example: settlements, roads, communication routes, signs of economic activities, etc.).	I didn't look for natural or human features in the landscape.
INTERPRETATION	I reported about human and natural factors that could modify the landscape. Among the natural factors I reported about type of soil, weather, erosion and sedimentation, earthquakes, constructing agents, etc. Among the human factors: constructions, etc.	I only reported one type of factor that changed the landscape: natural or human, but I have considered specific factors. (For example: I reported about natural factors like: type of soil, weather, erosion and sedimentation, etc.)	I only reported one type of factor that changed the landscape: natural or human, and I did not look for specific factors. (For example: This is like it is because of human action).	I haven't reported about any factor that could have caused the landscape to look the way it does.
CLASSIFICATION	I reported that the landscape could be in a state of wilderness, or agrarian, or industrialized, or urbanized	I classified the landscape thinking that it could be in a state of wilderness or influenced by human action.	I reported about the classification of the landscape but I didn't know how to define this landscape.	I haven't reported about the landscape classification according to its features.

Goes IN the printed version and in the on-line version.

Table 1.

Coding examples of the quality of landscape analysis (Alonso-Tapia & Panadero, 2010)

CATEGORIES	EXAMPLES OF ANSWERS
<i>DESCRIPTION</i>	
Mountainous area	"This area is really uneven as it has mountains"
Lake or reservoirs	"There is a lake...ummm...wait, it seems to be manmade so it is probably a reservoir"
Dense vegetation	"It is a really dense forest. There are a lot of trees and it is really green"
Two types of vegetation: evergreen or deciduous trees	"I think those trees are evergreen ones because it seems to be autumn but they are still green"
Evergreen trees are pines	"I would say the trees are pines"
Autumn season	"By the colours I think it is autumn"
River valley	"Ummm, this valley was created by the river"
Settlement	"I can see houses, so there are people living here"
It is a rural landscape with dispersed houses	"This is a rural area and the houses are really far apart. There is also no downtown"
Communications: roads, electricity...	"There are some signs of communication, they have a small road, and you can see the telephone poles"
Economic activity: agriculture for self-consumption and cattle farming	"Generally, they will work in agriculture and cattle farming here"
<i>FACTORS THAT CAUSE THE LANDSCAPE TO BE THE WAY IT IS</i>	
Fertile soil	"The soil is probably good for farming and cattle grazing"
River erosion and sediment	"This valley was created in the past through river erosion"
Rainy weather	"If this landscape is so green it is because of the weather. It rains a lot"
Civilization: farming, roads, reservoir	"Here, people are not as present as they are in the city but you can still see the farms, roads...and even a reservoir".
<i>CLASSIFICATION</i>	
Rural landscape	"This is a rural environment".