High-precision quadrupole moment reveals significant intruder component in ³³₁₃Al₂₀ ground state

²Grand Accélérateur National d'Ions Lourds (GANIL), CEA/DRF-CNRS/IN2P3, B.P. 55027, F-14076 Caen Cedex 5, France

³CEA, DAM, DIF, F-91297 Arpajon Cedex, France

⁴RIKEN Nishina Center, 2-1 Hirosawa, Wako, Saitama 351-0198, Japan
⁵Institute of Physics, University of Tsukuba, 1-1-1 Tennodai, Tsukuba, Ibaraki 305-8577, Japan
⁶Department of Physics, University of Athens, Zografou Campus, GR-15784, Athens, Greece
⁷Departamento de Física Teórica and IFT-UAM/CSIC, Universidad Autónoma de Madrid, E-28049 Madrid, Spain
⁸Advanced Science Research Center, Japan Atomic Energy Agency, Tokai, Ibaraki 319-1195, Japan
⁹Center for Nuclear Study, University of Tokyo, Hongo, Bunkyo-ku, Tokyo 113-0033, Japan
¹⁰Department of Physics, Tokyo Institute of Technology, 2-12-1 Oh-okayama, Meguro-ku, Tokyo 152-8551, Japan
(Received 5 July 2016; published 12 September 2016)

The electric quadrupole moment of the $^{33}_{13}\mathrm{Al}_{20}$ ground state, located at the border of the island of inversion, was obtained using continuous-beam β -detected nuclear quadrupole resonance (β -NQR). From the measured quadrupole coupling constant $\nu_Q=2.31(4)$ MHz in an α -Al₂O₃ crystal, a precise value for the electric quadrupole moment is extracted: $|Q_s(^{33}\mathrm{Al})|=141(3)$ mb. A comparison with large-scale shell model calculations shows that $^{33}\mathrm{Al}$ has at least 50% intruder configurations in the ground state wave function, favoring the excitation of two neutrons across the N=20 shell gap. $^{33}\mathrm{Al}$ therefore clearly marks the gradual transition north of the deformed Na and Mg nuclei towards the normal $Z \geqslant 14$ isotopes.

DOI: 10.1103/PhysRevC.94.034312

I. INTRODUCTION

In recent decades, the study of isotopes far from β stability has decisively altered our understanding of the nuclear shell structure through the observation of many phenomena at variance with conventional expectations. One of the oldest examples is the region of deformation around the classic magic number N = 20, which was first discovered through anomalies in the properties of neutron-rich Na and Mg isotopes [1-3]. This deformation is associated with two-particle-twohole (2p-2h) neutron excitations across N = 20, from the sd orbitals to the fp orbitals. Due to the combination of a reduced N = 20 shell gap and a large gain in quadrupole correlation energy, the energy for such particle-hole configurations is lowered drastically and, at specific N, Z combinations, these so-called intruder configurations can even become the ground state, below the normal sd configurations. The isotopes for which this inversion of normal and intruder configurations occurs are referred to as belonging to the island of inversion.

Warburton *et al.* [4] originally predicted that the island of inversion around N = 20 contains the $_{10}$ Ne, $_{11}$ Na, and $_{12}$ Mg isotopes with $20 \le N \le 22$. Since then, an extensive research program has focused on the characterization of the low-energy properties of these isotopes and their neighbors, in

order to understand the origin of the changing nuclear structure [5-10]. Moreover, it is recognized that the development of deformation happens gradually as a function of N and Z [11]. Since nuclei at the edge of the island of inversion have a transitional character with a varying amount of normal and intruder configurations, their study is imperative to understand the drivers of the sudden structural changes in the region.

The neutron-rich Al isotopes (Z = 13) constitute the northern border of the island of inversion, between the spherical Si isotopes and the deformed Mg isotopes. $^{33}_{13}\text{Al}_{20}$ is thought to be a key isotope as the transition into the island is particularly rapid in the N=20 isotones. In ${}^{34}_{14}\mathrm{Si}_{20}$ a 2p-2h intruder state was recently found at 2719 keV [12], which comes down almost 4 MeV in ${}^{32}_{12}{\rm Mg}_{20}$, where it becomes the ground state, lying 1058 keV below the normal configuration [13]. ³³Al is therefore expected to have a transitional nature, with potentially a significant amount of intruder admixtures in its ground state. Experimental measurements to determine this intruder component have led to conflicting results. Whereas mass measurements [14] and the 33 Al $\rightarrow {}^{\overline{33}}$ Si β -decay study [15] place 33 Al outside the island of inversion, the g factor [16] and the (debated) 33 Mg \rightarrow 33 Al β -decay scheme [17–19] suggest a sizable intruder component in the ³³Al ground state, while also one-neutron removal cross sections and longitudinal momentum distributions do not exclude the presence of intruder configurations [20]. The quadrupole moment is a particularly well-suited observable to shed light on this issue due to its sensitivity to E2 collectivity and 2p-2h excitations in the wave function. However, as the precision on the previous measurement was low (12%), no firm conclusion could be drawn [21].

^{*}gerda.neyens@kuleuven.be

[†]Present address: Department of Physics, Tokyo Institute of Technology, 2-12-1 Oh-okayama, Meguro-ku, Tokyo 152-8551, Japan.

[‡]Present address: Research Core for Extreme Quantum World, Okayama University, Okayama 700-8530, Japan.

Here, we present the first high-precision quadrupole moment measurement of the 33 Al ground state ($I = 5/2^+$, $t_{1/2} = 41.7$ ms) via continuous-beam β -NQR at LISE-GANIL. Via a comparison with large-scale shell model calculations, the mixing of intruder configurations in the ground state wave function of 33 Al is investigated.

II. EXPERIMENTAL DETAILS

The β -detected nuclear quadrupole resonance (β -NQR) measurements were performed at the LISE-GANIL facility. Neutron-rich ³³Al nuclei were produced and spin polarized in a projectile fragmentation reaction induced by a ³⁶S¹⁶⁺ primary beam (77 MeV/u and 1.8 μ A) on a 1018- μ m thick ⁹Be target. After selection in the LISE3 fragment separator, a 94% pure beam of 33 Al (8 × 10³ particles per second) was guided to the β -NMR/NQR setup [22]. Here the beam was implanted into a α -Al₂O₃ single crystal at room temperature. The crystal was placed in a static external magnetic field $(B_0 = 2002(7) \text{ gauss})$ along the spin direction in order to maintain the spin polarization and induce a Zeeman splitting. Perpendicular to the static field, a radio-frequency field with frequency v_{rf} was applied, generated by the amplified rf generator signals sent to two Helmholtz coils mounted around the crystal. The β decay of the radioactive ³³Al isotopes was detected in two sets of ΔE -E plastic scintillator telescopes placed above and below the implantation crystal. To reduce the influence of scattering and noise events, ΔE -E scintillator coincidences were required. For a spin-polarized ensemble, the β decay is anisotropic in space and the asymmetry A is defined as

$$\mathcal{A} = rac{N_{
m up} - N_{
m down}}{N_{
m up} + N_{
m down}} pprox A_{eta} P$$

with A_{β} being a parameter determined by the β -decay properties and P being the amount of spin polarization. $N_{\rm up}$ and $N_{\rm down}$ are the number of counts detected in the upper and lower detectors, respectively.

The implanted 33 Al nuclei are exposed to an axially symmetric electric field gradient V_{zz} in the hexagonal α -Al₂O₃. In addition to the Zeeman splitting due to the external magnetic field, this field gradient induces a shift due to the quadrupole interaction. In a field of \sim 2000 gauss, the magnetic interaction dominates the electric quadrupole interaction and the splitting of the $|I,m\rangle$ states is in first order given by [23]

$$v_m - v_{m+1} = v_L - \frac{3v_Q}{8I(2I-1)}(2m+1)(3\cos^2\theta - 1).$$

Here θ is the angle between the external field and the symmetry axis of the electric field gradient in the crystal, which was put to zero in the experiment. From a precise measurement of the transition frequencies, the nuclear g factor and spectroscopic quadrupole moment Q_s can be extracted via the relations for the Larmor frequency $v_L = |g|\mu_N B_0/h$ and the quadrupole coupling constant $v_O = e|Q_s|V_{zz}/h$.

For a $I = 5/2^+$ nucleus such as 33 Al, there exist five transition frequencies between the $|I,m\rangle$ states (m = -5/2, -3/2, ..., 5/2). When the applied rf field has a frequency that matches one of these frequencies, the population of the two magnetic substates is equalized, which induces only

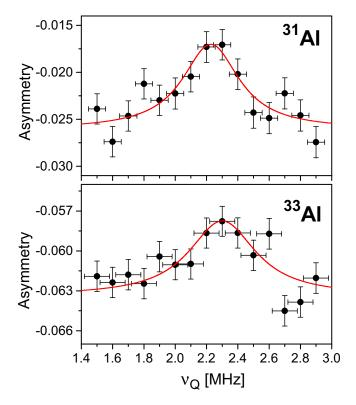


FIG. 1. Experimental β -NQR spectra for the ³¹Al and ³³Al ground states with a frequency modulation of respectively 55 and 80 kHz.

a partial destruction of the ensemble polarization, reflected as a small change in the asymmetry A [24]. In order to enhance this change in asymmetry and thus the resonance signal, the polarization needs to be fully destroyed. As the five transition frequencies are correlated through the common coupling constant v_Q , they can be scanned simultaneously by varying this v_Q . When the resonance condition for v_Q is met, the population of all $|I,m\rangle$ states is equalized, and a full change in asymmetry is observed. To guarantee all five frequencies are at resonance simultaneously, precise knowledge of v_L is required. Therefore, prior to the β -NQR measurement, a β -NMR measurement in a cubic Si crystal was performed, yielding v_L in the applied B_0 . During the β -NMR and NQR measurements, the rf frequencies were scanned in discrete steps and for each frequency, a frequency modulation of more than 50% of the step size was applied to cover the full frequency range. A detailed description of the methodology of continuous-beam β -NQR can be found in Ref. [22].

The setup was first tested using the well-known ³¹Al isotope after which the ³³Al measurements were performed in similar conditions. Typical spectra are shown in Fig. 1 and an overview of the results can be found in Table I. The quadrupole moments of ³¹Al and ³³Al have been extracted from the measured quadrupole coupling constant, relative to that of ²⁷Al

$$|Q_s(^A \text{Al})| = \frac{|Q_s(^{27} \text{Al})|\nu_Q(^A \text{Al})}{\nu_Q(^{27} \text{Al})}.$$

The 31,33 Al results are in good agreement with the previously known literature values, and the precision on $|Q_s(^{33}\text{Al})|$ is

TABLE I. The quadrupole coupling constant of the 31,33 Al ground state extracted during the β -NQR measurements in an α -Al₂O₃ crystal at room temperature. The results are compared to the literature values and for completeness also the 27 Al reference values are presented.

| | N | I^{π} | $t_{1/2}$ | v_Q (MHz) | Q_s (mb) | Ref. |
|------------------|----|-----------|-----------|-------------|------------|-----------|
| ²⁷ Al | 14 | 5/2+ | Stable | 2.4031(2) | +146.6(10) | [25,26] |
| ^{31}Al | 18 | $5/2^{+}$ | 644 ms | 2.24(3) | 136.5(23) | This work |
| | | | | 2.19(2) | 134.0(16) | [27] |
| ^{33}Al | 20 | $5/2^{+}$ | 41.7 ms | 2.31(4) | 141(3) | This work |
| | | | | 2.2(3) | 132(16) | [21] |

improved with more than a factor of 5, from 12% in the previous measurement [21] to 2% in this work. This precision allows a detailed discussion of the intruder components in the ³³Al ground state.

III. RESULTS AND DISCUSSION

The experimental ground state quadrupole moment of 33 Al $_{20}$ is very similar to that of 27 Al $_{14}$ and 31 Al $_{18}$, as shown in Fig. 2. This is inconsistent with a picture in which no particle-hole excitations occur: for a closed-shell isotope like 33 Al $_{20}$ the quadrupole moment should decrease with respect to the open-neutron shell isotopes 27,31 Al. That is illustrated in the shell model calculations using the USD shell model interaction [28] with a 16 O core and protons and neutrons restricted to the sd-shell model space, the triangles in Fig. 2. Indeed, the 33 Al quadrupole moment would then be entirely due to the proton configuration because the N=20 shell closure inhibits all neutron contributions. The open neutron shell in 27 Al and 31 Al on the other hand allows for additional proton-neutron correlations, resulting in an increase in quadrupole moment.

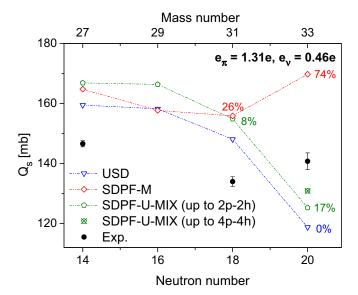


FIG. 2. The experimental quadrupole moments compared to shell model calculations using various interactions and the universal effective charges [32]. The predicted amount of intruder configurations in the wave functions are indicated in brackets.

The fact the ^{27,31}Al and ³³Al quadrupole moments are similar in size therefore suggests that this pure sd picture is too limited and that neutron excitations across N = 20 are necessary to reproduce $Q_s(^{33}\text{Al})$.

Therefore, large-scale shell model calculations have been performed in different model spaces, using different effective interactions. The results are presented in Fig. 2. The ANTOINE shell model code has been used with SDPF-U-MIX [29], the most recent effective interaction for this region, which builds upon a ^{16}O core and comprises the full sd and pf shell for neutrons. This allows excitations of neutrons across N = 20 and mixing between np-nh configurations. The calculations are truncated to maximum 2p-2h neutron excitations across N = 20 for Al isotopes up to 31 Al, and up to 4p-4h for ³³Al. As an alternative, the SDPF-M effective interaction [30] is used including excitations from the neutron sd shell to the two lowest levels of the pf shell $(f_{7/2}p_{3/2})$. Previously, calculations with this interaction were performed in the Monte Carlo shell model framework [21], while recently full Lanczos diagonalizations (calculated using the MSHELL64 code [31]) have become available, truncated to maximally 4p-4h excitations. Since both diagonalization approaches yield similar results, only the results from the full diagonalization are shown here.

In Fig. 2, all quadrupole moments have been calculated using the theoretically derived universal effective charges $e_{\pi} = 1.31e$ and $e_{\nu} = 0.46e$ [32]. The calculations consistently overestimate the experimental quadrupole moments for all three interactions, which is related to the choice of effective charges, as discussed later. At this point, however, it is more important to note that only the SDPF-M interaction is able to reproduce the experimental trend, which goes up at N=20. The USD and SDPF-U-MIX interaction on the other hand predict a sizable decrease. Allowing also 4p-4h excitations for ³³Al in the SDPF-U-MIX interaction does not really improve the agreement with experiment. An inspection of the intruder admixtures in the ³³Al ground state (indicated in Fig. 2) reveals that 74% of intruders are predicted using SDPF-M while only 17% are predicted using SDPF-U-MIX. The discrepancy between the SDPF-U-MIX calculations and the experimental value at N = 20 is therefore suggested to at least partly arise from an underestimation of intruder configurations. To obtain a theoretical ³³Al quadrupole moment in better agreement with the experimental trend, the intruder component would need to be doubled, requiring a reduction of the N=20 shell gap by 0.5 MeV. However, since the (unmodified) SDPF-U-MIX calculations have been shown to give good results for $E(2^+)$'s, B(E2)'s, and binding energies in the neighboring isotopic chains [14,29], simply decreasing the N=20 shell gap will have detrimental effects on the predictions for these neighboring isotopes and a more careful analysis of the problem is necessary. The observed discrepancy at ³³Al emphasizes the need for high-precision quadrupole moments as a complementary test for state-of-the-art interactions.

To further illustrate the significance of the high-precision result we have obtained in this work, our value is presented in Fig. 3 along with the old, low-precision value [21] and the results from the USD and the SDPF-M shell model calculations using $e_{\pi} = 1.1e$, $e_{\nu} = 0.5e$. The use of these

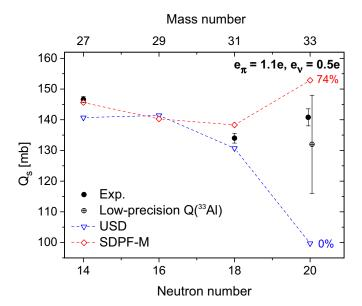


FIG. 3. Experimental quadrupole moments of 27 Al, 31 Al, and 33 Al where for 33 Al both the high-precision value obtained in this work and the low-precision value [21] are shown. These are compared to shell model calculations with the USD and SDPF-M effective interactions using constant effective charges $e_{\pi} = 1.1e$, $e_{\nu} = 0.5e$.

effective charges is justified based on the analysis of the quadrupole moments and B(E2) values of the odd-Z even-N πsd isotopes by De Rydt $et\ al.\ [27,33]$, which showed that a reduction of the proton effective charge gives a better reproduction of the experimental data.

Both USD and SDPF-M can reproduce the experimental quadrupole moments of ^{27,31}Al, suggesting a structure dominated by normal configurations. For ³³Al, the old low-precision quadrupole moment agrees best with the SDPF-M calculations, even though its large uncertainty prevents firmly ruling out the USD prediction. Due the high precision obtained in this work, it can be unambiguously concluded that the quadrupole moment of the ³³Al ground state is inconsistent with the USD calculation without intruder configurations. The SDPF-M value on the other hand compares much more favorably to the experimental value, although it is somewhat too high. This suggests that the predicted 74% intruder configurations is somewhat overestimated.

The influence of the exact amount of intruder components on the quadrupole moment is therefore investigated through a variation of the size of the N=20 shell gap, obtained by shifting the $vf_{7/2}$ and $vp_{3/2}$ orbitals simultaneously by ΔE . The results are shown in Fig. 4. A good agreement between the experimental and theoretical quadrupole moment is already obtained at 62% intruder configurations, subdivided in 55% 2p-2h and 7% 4p-4h components. Immediately, also the clear correlation between the total intruder component in the wave function (in the top panel) and the predicted quadrupole moment (in the bottom panel) becomes evident. Furthermore, the strong dependence of the amount of intruder admixtures on the size of the N=20 shell gap is illustrated. Indeed,

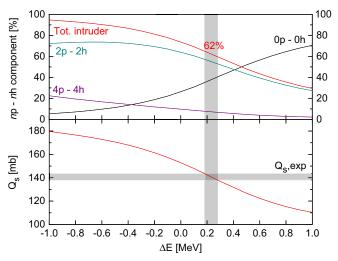


FIG. 4. Variation of 0p-0h, 2p-2h, and 4p-4h component in the SDPF-M wave function (top) and quadrupole moments (bottom) when the N=20 shell gap is changed by ΔE . Quadrupole moments were calculated using the $e_{\pi}=1.1e$, $e_{\nu}=0.5e$ effective charges. The gray bands indicate the interval around the experimental value.

increasing the shell gap by 1 MeV already reduces the amount intruder configurations by 40%.

While the above analysis is instructive to study the sensitivity of the quadrupole moment to the intruder composition of the wave function, it is not meant as a quantitative determination of the optimal N=20 shell gap in the SDPF-M interaction, which would require a much more elaborate investigation.

Note that the exact amount of intruder admixtures also depends on the choice of effective charges, for example, with the isospin-dependent effective charges used previously in [21,34] 76% of intruder admixtures would be required to reproduce the experimental quadrupole moment. Whichever effective charges are the most appropriate, it is clear that the main conclusion of this work is solid: To reproduce the quadrupole moment of the 33 Al ground state, a significant admixture of intruder configurations is necessary. This confirms and strengthens the conclusion of the 33 Al g factor measurement [16]. However, for a consistent interpretation of the low-energy structure of 33 Al, it would be interesting to investigate how the ground state moments can be consolidated with the apparent contradictory experimental information from the mass and β -decay measurements [14,15].

IV. CONCLUSION

In conclusion, the ground state quadrupole moment of 33 Al has been measured using the β -NQR technique at LISE-GANIL. The high-precision experimental value, $|Q_s(^{33}\text{Al})| = 141(3)$ mb, is inconsistent with a picture in which mixing with neutron intruder configurations beyond N=20 is excluded. Furthermore, a comparison with large-scale shell model calculations has demonstrated the sensitivity of the 33 Al quadrupole moment to intruder components. The SDPF-U-MIX interaction predicts only 17% mixing with intruder configurations but cannot capture the observed rise in quadrupole moment.

On the other hand, good agreement between the SDPF-M calculations and the experimental ^{27,31,33}Al quadrupole moments is obtained, and for ³³Al a ground state configuration mixed with more than 50% intruders is suggested. Hence, ³³Al cannot be placed outside of the island of inversion but should be considered as an important transitional isotope.

ACKNOWLEDGMENTS

The authors thank the GANIL staff for their support during the preparation and running of the experiment. This work was partly supported by the European Community FP6—Structuring the ERA—Integrated Infrastructure Initiative Contract EURONS No. RII3-CT-2004-506065, by the FWO-Vlaanderen, by the IAP programme of the Belgium Science Policy under Grants No. P6/23 and No. P7/12, by a grant of the MICINN (Spain) (FPA2011-29854), by the Nupnet network SARFEN (PRI-PIMMNUP-2011-1361), by MINECO (Spain) Centro de Excelencia Severo Ochoa Programme under Grant No. SEV-2012-0249, and by JSPS KAKENHI (Japan) Grants No. 21740204 and No. 15K05094. The experiment was carried out under Experimental Program E437b.

- [1] C. Thibault, R. Klapisch, C. Rigaud, A. M. Poskanzer, R. Prieels, L. Lessard, and W. Reisdorf, Phys. Rev. C 12, 644 (1975).
- [2] G. Huber, F. Touchard, S. Büttgenbach, C. Thibault, R. Klapisch, H. T. Duong, S. Liberman, J. Pinard, J. L. Vialle, P. Juncar et al., Phys. Rev. C 18, 2342 (1978).
- [3] C. Détraz, D. Guillemaud, G. Huber, R. Klapisch, M. Langevin, F. Naulin, C. Thibault, L. C. Carraz, and F. Touchard, Phys. Rev. C 19, 164 (1979).
- [4] E. K. Warburton, J. A. Becker, and B. A. Brown, Phys. Rev. C 41, 1147 (1990).
- [5] Y. Utsuno, T. Otsuka, T. Glasmacher, T. Mizusaki, and M. Honma, Phys. Rev. C 70, 044307 (2004).
- [6] G. Neyens, M. Kowalska, D. Yordanov, K. Blaum, P. Himpe, P. Lievens, S. Mallion, R. Neugart, N. Vermeulen, Y. Utsuno et al., Phys. Rev. Lett. 94, 022501 (2005).
- [7] D. T. Yordanov, M. Kowalska, K. Blaum, M. De Rydt, K. T. Flanagan, P. Lievens, R. Neugart, G. Neyens, and H. H. Stroke, Phys. Rev. Lett. 99, 212501 (2007).
- [8] P. Himpe, G. Neyens, D. L. Balabanski, G. Bélier, J. M. Daugas, F. de Oliveira Santos, M. De Rydt, K. T. Flanagan, I. Matea, P. Morel et al., Phys. Lett. B 658, 203 (2008).
- [9] D. T. Yordanov, M. L. Bissell, K. Blaum, M. De Rydt, C. Geppert, M. Kowalska, J. Krämer, K. Kreim, A. Krieger, P. Lievens *et al.*, Phys. Rev. Lett. **108**, 042504 (2012).
- [10] A. Chaudhuri, C. Andreoiu, T. Brunner, U. Chowdhury, S. Ettenauer, A. T. Gallant, G. Gwinner, A. A. Kwiatkowski, A. Lennarz, D. Lunney *et al.*, Phys. Rev. C 88, 054317 (2013).
- [11] G. Neyens, P. Himpe, L. D. Balabanski, P. Morel, L. Perrot, M. De Rydt, I. Stefan, C. Stodel, J. C. Thomas, N. Vermeulen *et al.*, Eur. Phys. J. Spec. Topics **150**, 149 (2007).
- [12] F. Rotaru, F. Negoita, S. Grévy, J. Mrazek, S. Lukyanov, F. Nowacki, A. Poves, O. Sorlin, C. Borcea, R. Borcea *et al.*, Phys. Rev. Lett. 109, 092503 (2012).
- [13] K. Wimmer, T. Kröll, R. Krücken, V. Bildstein, R. Gernhäuser, B. Bastin, N. Bree, J. Diriken, P. Van Duppen, M. Huyse *et al.*, Phys. Rev. Lett. **105**, 252501 (2010).
- [14] A. A. Kwiatkowski, C. Andreoiu, J. C. Bale, A. Chaudhuri, U. Chowdhury, S. Malbrunot-Ettenauer, A. T. Gallant, A. Grossheim, G. Gwinner, A. Lennarz *et al.*, Phys. Rev. C 92, 061301 (2015).
- [15] A. Morton, P. Mantica, B. Brown, A. Davies, D. Groh, P. Hosmer, S. Liddick, J. Prisciandaro, H. Schatz, M. Steiner et al., Phys. Lett. B 544, 274 (2002).
- [16] P. Himpe, G. Neyens, D. L. Balabanski, G. Bélier, D. Borremans, J. M. Daugas, F. de Oliveira Santos, M. De Rydt, K. Flanagan, G. Georgiev *et al.*, Phys. Lett. B **643**, 257 (2006).

- [17] V. Tripathi, S. L. Tabor, P. F. Mantica, Y. Utsuno, P. Bender, J. Cook, C. R. Hoffman, S. Lee, T. Otsuka, J. Pereira *et al.*, Phys. Rev. Lett. 101, 142504 (2008).
- [18] D. T. Yordanov, K. Blaum, M. De Rydt, M. Kowalska, R. Neugart, G. Neyens, and I. Hamamoto, Phys. Rev. Lett. 104, 129201 (2010).
- [19] V. Tripathi, S. L. Tabor, P. F. Mantica, Y. Utsuno, P. Bender, J. Cook, C. R. Hoffman, S. Lee, T. Otsuka, J. Pereira *et al.*, Phys. Rev. Lett. **104**, 129202 (2010).
- [20] C. Nociforo, A. Prochazka, R. Kanungo, T. Aumann, D. Boutin, D. Cortina-Gil, B. Davids, M. Diakaki, F. Farinon, H. Geissel et al., Phys. Rev. C 85, 044312 (2012).
- [21] K. Shimada, H. Ueno, G. Neyens, K. Asahi, D. L. Balabanski, J. M. Daugas, M. Depuydt, M. De Rydt, L. Gaudefroy, S. Grévy et al., Phys. Lett. B 714, 246 (2012).
- [22] M. De Rydt, R. Lozeva, N. Vermeulen, F. de Oliveira Santos, S. Grévy, P. Himpe, C. Stdel, J. C. Thomas, P. Vingerhoets, and G. Neyens, Nucl. Instrum. Methods Phys. Res., Sect. A 612, 112 (2009).
- [23] A. Abragam, Principles of Nuclear Magnetism (Oxford University Press, Oxford, UK, 1961).
- [24] D. Borremans, D. L. Balabanski, K. Blaum, W. Geithner, S. Gheysen, P. Himpe, M. Kowalska, J. Lassen, P. Lievens, S. Mallion et al., Phys. Rev. C 72, 044309 (2005).
- [25] M. De Rydt, M. Depuydt, and G. Neyens, At. Data Nucl. Data Tables 99, 391 (2013).
- [26] V. Kellö, A. J. Sadlej, P. Pyykkö, D. Sundholm, and M. Tokman, Chem. Phys. Lett. 304, 414 (1999).
- [27] M. De Rydt, G. Neyens, K. Asahi, D. L. Balabanski, J. M. Daugas, M. Depuydt, L. Gaudefroy, S. Grévy, Y. Hasama, Y. Ichikawa et al., Phys. Lett. B 678, 344 (2009).
- [28] B. A. Brown and B. H. Wildenthal, Annu. Rev. Nucl. Part. Sci. 38, 29 (1988).
- [29] E. Caurier, F. Nowacki, and A. Poves, Phys. Rev. C 90, 014302 (2014).
- [30] Y. Utsuno, T. Otsuka, T. Mizusaki, and M. Honma, Phys. Rev. C 60, 054315 (1999).
- [31] T. Mizusaki, N. Shimizu, Y. Utsuno, and M. Honma (unpublished).
- [32] M. Dufour and A. P. Zuker, Phys. Rev. C 54, 1641 (1996).
- [33] M. De Rydt, Ph.D. thesis, KU Leuven, Leuven, Belgium, 2010 (unpublished).
- [34] D. Nagae, H. Ueno, D. Kameda, M. Takemura, K. Asahi, K. Takase, A. Yoshimi, T. Sugimoto, K. Shimada, T. Nagatomo et al., Phys. Rev. C 79, 027301 (2009).