Thermoelectric detection of Andreev states in unconventional superconductors

Tony Savander,¹ Shun Tamura,² Christian Flindt¹,¹ Yukio Tanaka,² and Pablo Burset^{1,3}

¹Department of Applied Physics, Aalto University, 00076 Aalto, Finland

²Department of Applied Physics, Nagoya University, Nagoya 464-8603, Japan

³Department of Theoretical Condensed Matter Physics, Universidad Autónoma de Madrid, 28049 Madrid, Spain

(Received 4 August 2020; revised 15 October 2020; accepted 4 November 2020; published 18 December 2020)

We theoretically describe a thermoelectric effect that is entirely due to Andreev processes involving the formation of Cooper pairs through the coupling of electrons and holes. The Andreev thermoelectric effect can occur in ballistic ferromagnet-superconductor junctions with a dominant superconducting proximity effect on the ferromagnet, and it is very sensitive to surface states emerging in unconventional superconductors. We consider hybrid junctions in two and three dimensions to demonstrate that the thermoelectric current is always reversed in the presence of low-energy Andreev bound states at the superconductor surface. A microscopic analysis of the proximity-induced pairing reveals that the thermoelectric effect only arises if even- and odd-frequency Cooper pairs coexist in mixed singlet and triplet states. Our results are an example of the richness of emergent phenomena in systems that combine magnetism and superconductivity, and they open a pathway for exploring exotic surface states in unconventional superconductors.

DOI: 10.1103/PhysRevResearch.2.043388

I. INTRODUCTION

Thermoelectric effects, where temperature gradients and electric voltages are converted into each other, open a promising way to reuse waste heat in electronic devices [1]. In mesoscopic conductors, a thermoelectric current can be generated by breaking the electron-hole symmetry around the chemical potential. However, the current is usually small at low temperatures. By contrast, large thermoelectric effects have recently been predicted [2-4] and measured [5,6] in hybrid junctions between superconductors and magnetic materials. The novel field of superconducting spintronics [7–9] explores such phenomena that arise due to the interplay between superconductivity and magnetism [10–15]. Interestingly, by coupling the spin degree of freedom to the heat (or charge) transport in ferromagnet-superconductor hybrid junctions, it may be possible to develop more efficient thermoelectric devices [16-18], such as coolers [3,4,19] and thermometers [20].

Many of these applications are based on conventional superconductors with *s*-wave, spin-singlet pair potentials [21]. By contrast, in unconventional superconductors [22,23], Cooper pairs couple via anisotropic channels, such as *d* wave [24–27], or form spin-triplet states [28–32]. One intriguing aspect of unconventional superconductors is the possibility to develop Andreev bound states (SABS), which occur due to the anisotropy of the pair potentials. These edge states can

be topologically protected [33–35] and may play the role of Majorana states in condensed matter [36–39]. SABS are also related to point or line nodes where the pairing potential vanishes [40,41], often leading to a pronounced zero-bias peak in the tunneling conductance [23–25,42], such as the ones observed in, e.g., high- T_c cuprates [43–49].

Here, we analyze the electrical current induced by a temperature gradient across hybrid junctions involving unconventional superconductors in two and three dimensions; see Fig. 1. The thermoelectric effect has been measured in ferromagnet-superconductor tunnel junctions under an external magnetic field [5] or in proximity to a ferromagnetic insulator [6]. For this reason, here we concentrate on the transport

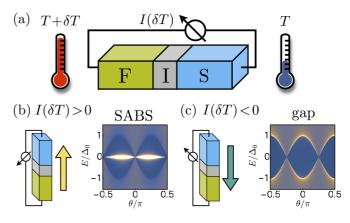


FIG. 1. Thermoelectric effect and direction of the current in a ferromagnet-superconductor hybrid junction. (a) Setup indicating the hot and cold reservoirs. Assuming a majority of spin-up particles, (b) a positive thermoelectric current flows into the superconductor in the presence of SABS, while (c) a negative one runs out of it in their absence.

Published by the American Physical Society under the terms of the Creative Commons Attribution 4.0 International license. Further distribution of this work must maintain attribution to the author(s) and the published article's title, journal citation, and DOI.

properties of ballistic ferromagnet–insulator–superconductor (F-I-S) and ferromagnet–ferromagnetic-insulator– superconductor (F-Fi-S) junctions described by scattering theory [22,25,50]. Building on earlier work on the spin and charge transport of F-I-S junctions with unconventional pairings [51–60], we show that the thermoelectric current is dominated by Andreev processes, where electrons and holes are converted into each other at the surface of the superconductor. Interestingly, the thermoelectric current changes sign in the presence of SABS: it is positive (it runs into the superconductor) when the conductance features a zero-bias peak and it is negative otherwise, as illustrated in Figs. 1(b) and 1(c).

Earlier predictions of the thermoelectric effect in ferromagnet-superconductor junctions required that the exchange field from the magnet penetrates the superconductor, and thereby spin splits its density of states [21]. Such a magnetic (or inverse) proximity effect can be achieved in thin films of conventional superconductors [15,61], which could be challenging to implement with unconventional ones. Our results, by contrast, rely on the coupling between the ferromagnet's exchange field and the Cooper pairs leaking out of the superconductor. When the superconducting proximity effect takes place [62], quasiparticles can tunnel into the superconductor only when the pairing rotational symmetry is broken at the interface. However, this additional contribution to the thermoelectric current is always smaller than the Andreev one for pairings featuring zero-bias peaks, and hence it does not affect the direction of the current flow. An analysis of the proximity-induced pair amplitude at the junction interface, based on Green's function techniques, allows us to show that the Andreev thermoelectric current is only possible when even- and odd-frequency Cooper pairs coexist [63-67]. The thermoelectric effect is thus a signature of proximity-induced odd-frequency pairing, and it thereby becomes a sensitive tool to explore unconventional superconductivity.

The rest of the paper is organized as follows. We introduce the theoretical methods in Sec. II and explain the Andreev thermoelectric effect and the current sign change in Sec. III. In Sec. IV, we use Green's function techniques to analyze the proximity-induced pairing on the ferromagnetic region. Section V discusses the quasiparticle contribution to the thermoelectric current. Finally, we present our conclusions in Sec. VI.

II. THEORETICAL FORMULATION

We consider ballistic junctions between a superconductor and a magnetic normal-state metal separated by an insulating barrier. Transport takes place in the *x* direction, with the superconductor extending over the region $x \ge 0$. In all cases below, we assume perfectly flat and clean interfaces. Transport in such junctions is described by the Bogoliubov–de Gennes (BdG) equations

$$\check{H}\Psi = E\Psi,\tag{1}$$

with *E* being the excitation energy. Particle-hole symmetry imposes that every solution Ψ_E of the BdG equations with excitation energy *E* is accompanied by another solution, Ψ_{-E} ,

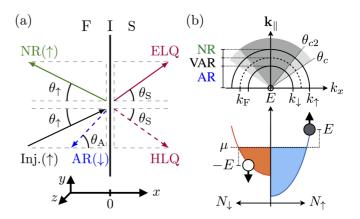


FIG. 2. Andreev reflection in F-I-S junctions. (a) An electron incident from the ferromagnet can be normal reflected (NR), Andreev reflected (AR), or transmitted as an electronlike (ELQ) or hole-like (HLQ) quasiparticle. (b) Momentum (top) and energy (bottom) schematics of an Andreev-reflection process. Assuming $k_{\uparrow} > k_F > k_{\downarrow}$, Andreev reflection is only possible for angles of incidence below a critical value $|\theta| < \theta_c$, virtual Andreev reflections (VAR) take place for $\theta_c < |\theta| < \theta_{c2}$, and all incident particles are backscattered for $|\theta| > \theta_{c2}$.

at energy -E. We then choose the basis

$$\Psi = [\hat{c}_{\uparrow}(\mathbf{k}), \hat{c}_{\downarrow}(\mathbf{k}), \hat{c}_{\uparrow}^{\dagger}(-\mathbf{k}), \hat{c}_{\downarrow}^{\dagger}(-\mathbf{k})]^{T}$$
(2)

in Nambu (particle-hole) and spin space, with $\hat{c}_{\sigma}(\mathbf{k})$ being the annihilation operator for an electron with spin $\sigma = \uparrow, \downarrow$ and momentum **k**. The general form of the BdG Hamiltonian in any region is

$$\check{H}(\mathbf{k}) = \begin{pmatrix} \hat{h}(\mathbf{k}) - \mu \hat{\sigma}_0 & \hat{\Delta}(\mathbf{k}) e^{i\phi} \\ \hat{\Delta}^{\dagger}(\mathbf{k}) e^{-i\phi} & \mu \hat{\sigma}_0 - \hat{h}^*(-\mathbf{k}) \end{pmatrix}, \quad (3)$$

where $\hat{\sigma}_{0,1,2,3}$ are the usual Pauli matrices in spin space and μ and $\hat{\Delta}$ are the chemical and pair potentials, respectively. It is reasonable to assume that these quantities are constant in each region. For the sake of simplicity, we take the same value of the chemical potential on both sides of the junction. The pair potential is zero in the normal region, which is a good approximation if the superconducting coherence length is much larger than the Fermi wavelength. The superconducting phase ϕ only plays a role in junctions with several superconductors, and hence we omit it here.

In the following, we consider systems in either two or three dimensions with the single-particle Hamiltonian

$$\hat{h}(\mathbf{r}) = -\frac{\hbar^2 \nabla^2}{2m} \hat{\sigma}_0 - U(x)\hat{\sigma}_3 + (V_0 \hat{\sigma}_0 + U_{\rm B} \hat{\sigma}_3)\delta(x), \quad (4)$$

where *m* is the electron mass and $U(x) = U_0\Theta(-x)$ is the exchange potential in the normal-state region, with $U_0 \ge 0$ and $\Theta(x)$ being the Heaviside step function. The potential V_0 describes the insulating barrier at the interface, with U_B accounting for the exchange potential of ferromagnetic insulators. Assuming translational invariance in the plane perpendicular to the direction of transport, $\mathbf{r}_{\parallel} = (y, z)$, the momentum parallel to it, $\mathbf{k}_{\parallel} = (k_y, k_z)$, becomes a good quantum number. For a given incident wave, all related wave vectors lie in the same plane; see Fig. 2(a). We can then choose the coordinate system so that transport depends only on the

Inserting Eq. (4) into (3), the BdG equations can be decoupled into two spin channels if the pair potential $\hat{\Delta}$ is either a diagonal or an off-diagonal matrix, i.e., proportional to $\hat{\sigma}_{0,3}$ or $\hat{\sigma}_{1,2}$, respectively. The spin-singlet state, $\hat{\Delta}(\mathbf{k}) = \Delta_0(\mathbf{k})(i\hat{\sigma}_2)$, always fulfills this condition. The triplet state, which we parametrize as $\hat{\Delta}(\mathbf{k}) = \mathbf{d}(\mathbf{k}) \cdot \hat{\sigma}(i\hat{\sigma}_2)$, with $\hat{\sigma}$ being a vector of Pauli matrices, fulfills the condition if **d** lies either along the *z* axis or in the *x*-*y* plane. In the following, we only consider pair potentials that fulfill these conditions and that couple electrons with opposite spins. Therefore, the injected and Andreev reflected particles have opposite spins and, if $U_0 \neq 0$, Andreev retroreflection does not take place [52]. Following a quasiclassical approximation, where the magnitude of the wave vectors is evaluated at the Fermi surface, translational symmetry at the interface entails that

$$k_{\sigma}\sin\theta = k_{\rm F}\sin\theta_{\rm S} = k_{\bar{\sigma}}\sin\theta_{\rm A}^{\sigma},\tag{5}$$

where $k_{\sigma} = k_{\rm F}\sqrt{1 + \rho X}$, with $X = U_0/\mu$ being the polarization from the exchange field and $\rho = 1$ (-1) and $\bar{\sigma} = \downarrow$ (\uparrow), when $\sigma = \uparrow$ (\downarrow). Consequently, assuming up-spin injection and X > 0, total (normal) reflection takes place for $\theta > \sin^{-1}(k_{\rm F}/k_{\uparrow}) \equiv \theta_{\rm c2}$, when $k_{\rm F} < k_{\uparrow}$, and the Andreevreflected wave becomes evanescent for the angles $\theta_{\rm c2} > \theta >$ $\sin^{-1}(k_{\downarrow}/k_{\uparrow}) \equiv \theta_{\rm c}$, if $k_{\downarrow} < k_{\rm F} < k_{\uparrow}$. The latter case corresponds to virtual Andreev reflections [52], which do not contribute to the current; see Fig. 2.

For a given spin channel σ , the general solution for the decoupled BdG equations is given by

$$\Psi_{\sigma}(x, \mathbf{r}_{\parallel}) = \psi_{\sigma}(x)e^{i\mathbf{k}_{\parallel}\cdot\mathbf{r}_{\parallel}}, \qquad (6)$$

where we have defined

$$\psi_{\sigma}(x) = \sum_{\alpha=\pm} \left[m_{\sigma}^{\alpha} \begin{pmatrix} 1\\ (\eta_{\sigma}^{\alpha})^{*} \Gamma_{\sigma}^{\alpha} \end{pmatrix} e^{ik_{e,\sigma}^{\alpha} \cos \theta_{\alpha} x} + \tilde{m}_{\sigma}^{\alpha} \begin{pmatrix} \eta_{\sigma}^{\alpha} \Gamma_{\sigma}^{\alpha}\\ 1 \end{pmatrix} e^{ik_{h,\sigma}^{\alpha} \cos \theta_{\alpha}^{\prime} x} \right],$$
(7)

with m_{σ}^{α} ($\tilde{m}_{\sigma}^{\alpha}$) being the amplitude for an electronlike (holelike) quasiparticle with direction of propagation $\alpha = \pm$. Here, $\theta_{+} = \theta$ and $\theta_{-} = \pi - \theta$ label right and left movers, respectively, and we have defined $\eta_{\sigma}^{\alpha} = \Delta_{\sigma}^{\alpha}/|\Delta_{\sigma}^{\alpha}|$, $\Gamma_{\sigma}^{\alpha} = |\Delta_{\sigma}^{\alpha}|/(E + \Omega_{\sigma}^{\alpha})$, and

$$\Omega_{\sigma}^{\alpha} = \begin{cases} \operatorname{sgn}(E)\sqrt{E^2 - \left|\Delta_{\sigma}^{\alpha}\right|^2}, & |E| > \left|\Delta_{\sigma}^{\alpha}\right| \\ i\sqrt{\left|\Delta_{\sigma}^{\alpha}\right|^2 - E^2}, & |E| \leqslant \left|\Delta_{\sigma}^{\alpha}\right|, \end{cases}$$
(8)

where $k_{e(h),\sigma}^{\alpha} = k_{\rm F}\sqrt{1 + (-)\Omega_{\sigma}^{\alpha}/\mu + (-)\rho X}$ and $\Delta_{\sigma}^{\alpha} = \Delta_{\sigma}(\theta_{\alpha})$ is the pair potential felt by an α -moving particle in spin channel σ .

Figure 2(a) shows the scattering of an electron incident from the normal-state region into an Andreev reflected hole (AR), a normal reflected electron (NR), an electronlike quasiparticle transmitted to the superconductor (ELQ), or a holelike transmitted quasiparticle (HLQ). The reflection amplitudes are obtained evaluating the wave function in Eq. (7) for this scattering process and imposing the boundary conditions

$$\psi_{\sigma}(0^{-}) = \psi_{\sigma}(0^{+}), \qquad (9a)$$

$$\chi_{\rm F} \hat{Z} \psi_{\sigma}(0^-) = \left. \partial_x \psi_{\sigma} \right|_{x=0^+} - \left. \partial_x \psi_{\sigma} \right|_{x=0^-},\tag{9b}$$

with

$$\hat{Z} = Z_0 \hat{\sigma}_0 + Z_m \hat{\sigma}_3 = 2m(V_0 \hat{\sigma}_0 + U_B \hat{\sigma}_3)/(\hbar^2 k_F).$$
 (10)

When solving Eqs. (9), we follow the Andreev approximation, discarding terms of the order of E/μ and Δ_0/μ , resulting in $k^{\alpha}_{e(h),\sigma} \approx k_{\rm F}$ in the superconducting region (x > 0) and $k^{\alpha}_{e(h),\sigma} \approx k_{\sigma(\bar{\sigma})}$ for x < 0. Accordingly, for the scattering of an incident electron with spin σ , the angles in Eq. (7) become $\theta = \theta' = \theta_{\rm S}$ for x > 0, and θ and $\theta' = \theta^{\alpha}_{\rm A}$ for x < 0.

The angle-resolved conductance per spin reads [50,52]

$$\sigma_{\sigma}(E, \mathbf{k}_{\parallel}) = 1 - |b_{\sigma}|^2 + \lambda_{\sigma} |a_{\sigma}|^2 \equiv 1 - B_{\sigma} + A_{\sigma}, \quad (11)$$

where $a_{\sigma}(E, \mathbf{k}_{\parallel})$ and $b_{\sigma}(E, \mathbf{k}_{\parallel})$ are the Andreev- and normalreflection amplitudes, respectively, and we have defined $\lambda_{\sigma} =$ Re{ $k_{\bar{\sigma}} \cos \theta_{\rm A}^{\sigma}/(k_{\sigma} \cos \theta)$ } and $\theta_{\rm A}^{\sigma} = \sin^{-1}(k_{\sigma} \sin \theta/k_{\bar{\sigma}})$. By averaging over all incident angles, the normalized conductance becomes

$$\sigma(E) = R_{\rm N} \langle P_{\uparrow} \sigma_{\uparrow}(E, \mathbf{k}_{\parallel}) + P_{\downarrow} \sigma_{\downarrow}(E, \mathbf{k}_{\parallel}) \rangle_{\mathbf{k}_{\parallel}}, \qquad (12)$$

and the normal-state transmissivity is

$$\langle \sigma_{\rm N} \rangle_{\mathbf{k}_{\parallel}} = R_{\rm N}^{-1} = \left\langle \sum_{\sigma=\uparrow,\downarrow} \frac{4P_{\sigma}\lambda_{\rm N}^{\sigma}}{\left|1 + \lambda_{\rm N}^{\sigma} + \frac{Z_0 + \rho Z_m}{\cos \theta_{\rm S}}\right|^2} \right\rangle_{\mathbf{k}_{\parallel}}, \qquad (13)$$

with $\lambda_{\rm N}^{\sigma} = k_{\sigma} \cos \theta / (k_{\rm F} \cos \theta_{\rm S})$ and $P_{\sigma} = (1 + \rho X)/2$. The angle averages are given by [68]

$$\langle X_{\sigma}(\theta) \rangle_{\mathbf{k}_{\parallel}} = \frac{k_{\sigma}}{2k_{\rm F}} \int_{-\pi/2}^{\pi/2} d\theta \cos\theta X_{\sigma}(\theta), \qquad (14a)$$

$$\langle X_{\sigma}(\theta,\phi) \rangle_{\mathbf{k}_{\parallel}} = \frac{k_{\sigma}^2}{\pi k_{\rm F}^2} \int_0^{2\pi} d\phi \int_0^{\pi/2} d\theta \sin\theta \cos\theta X_{\sigma}(\theta,\phi),$$
(14b)

for two and three dimensions, respectively. Finally, the electrical current is

$$I(\delta T, V) = \frac{1}{eR_{\rm N}} \int_{-\infty}^{\infty} dE \,\delta f(E, \delta T, V) \sigma(E)$$
$$= \sum_{\sigma=\uparrow,\downarrow} \frac{P_{\sigma}}{eR_{\rm N}} \int_{-\infty}^{\infty} dE \,\delta f \langle 2A_{\sigma} + T_{\sigma}^{\rm qp} \rangle_{\mathbf{k}_{\parallel}}$$
$$= 2I_{\rm A}(\delta T, V) + I_{\rm qp}(\delta T, V), \qquad (15)$$

where *e* is the electron charge and $\delta f(E, \delta T, V) = f(E - eV, T + \delta T) - f(E, T)$ is the difference of the Fermi distributions of the normal-state and superconducting contacts. Here, $f(E, T) = [1 + \exp(E/k_{\rm B}T)]^{-1}$ is the Fermi function at temperature *T*, *V* is the applied voltage, and $k_{\rm B}$ is Boltzmann's constant. We have used the unitarity of the scattering matrix to define the quasiparticle transmission probability into the superconductor as $T_{\sigma}^{\rm qp} = 1 - B_{\sigma} - A_{\sigma}$. Consequently, in Eq. (15), we can identify the two main contributions to the current coming from Andreev processes (2*I*_A) and quasiparticle transfers (*I*_{qp}), respectively. Realistic hybrid junctions, built from different materials, will always feature some backscattering at the interface [69], which affects both A_{σ} and T_{σ}^{qp} . Therefore, in the following, we consider a finite barrier $Z_0 \neq 0$, unless otherwise specified.

If the junction is subjected to a temperature gradient δT in the absence of an applied voltage, V = 0, the difference of the Fermi distributions in each contact is an odd function of the energy E, i.e., $\delta f(E, \delta T, 0) = -\delta f(-E, \delta T, 0)$. The thermoelectric current is then the integral of Eq. (12) multiplied by an odd function of the energy. Therefore, only the part of Eq. (12) that is odd in the energy will contribute to the integral. Using the antisymmetry of the difference of Fermi functions, we then find

$$eR_{\rm N}I(\delta T,0) = \int_0^\infty dE \,\delta f(E,\delta T,0)[\sigma(E) - \sigma(-E)],$$
(16)

which vanishes if $\sigma(E) = \sigma(-E)$, as in the case of conventional normal-metal-insulator-superconductor (N-I-S) junctions. On the other hand, a thermoelectric current can be induced by an asymmetry in the conductance, as we explain in the following section.

III. ANDREEV THERMOELECTRIC EFFECT

To illustrate the effect of SABS on the thermoelectric current, we start by considering a singlet $(d_{xy} + is)$ -wave pairing,

$$\hat{\Delta}_{d+is}(\theta) = \Delta_{\mathrm{T}}[\Delta_1 \sin(2\theta) + i\Delta_2]i\hat{\sigma}_2, \qquad (17)$$

with $\Delta_1 + \Delta_2 = 1$. Henceforth, the pairing temperature dependence is included in the amplitude by the interpolation formula $\Delta_T/\Delta_0 = \tanh(1.74\sqrt{T_c/T}-1)$. This pair potential was proposed as a fragile state [49,70] that could explain the splitting of the zero-bias peak in high- T_c superconductors [48]. We choose it because the parameter $\Delta_1 = 1 - \Delta_2$ controls the evolution from a gap profile (*s*-wave, $\Delta_1 = 0$) into a zero-energy state (d_{xy} -wave, $\Delta_1 = 1$).

The tunnel spectroscopy of the $(d_{xy} + is)$ -wave state [Fig. 3(a)] reveals that the zero-energy peak in the conductance from the d_{xy} -wave pairing splits in the presence of a small *s*-wave component until the Andreev resonances reach the gap edges at $E = \pm \Delta_0$, when $\Delta_1 = 0$.

The splitting of the zero-bias peak becomes asymmetric with the energy for an F-I-S junction with $X \neq 0$. The energy-antisymmetric part of the resulting conductance, $[\sigma(E) - \sigma(-E)]/2$ in Fig. 3(b), presents a Fano-like sign change at the resonance positions. While well-separated resonances feature two Fano-like line shapes, i.e., one for positive and another for negative energies, there is only one Fano-like resonance when the SABS merge around zero energy ($\Delta_1 \leq 1$).

This different behavior for *separated* and *merged* resonances explains the sign change in the current [Figs. 3(c) and 3(d)]. For a merged resonance, the antisymmetric contribution to the conductance around zero energy follows the same profile as the difference in Fermi distributions δf [indicated by a gray dotted line in Fig. 3(b)]. Consequently, the thermoelectric current is positive after integrating over the energy. By contrast, for separated resonances located at $E = \pm \delta E$, with $\delta E > 0$, the antisymmetric part of the conductance has the opposite sign to δf in the energy range $|E| < \delta E$. For ex-

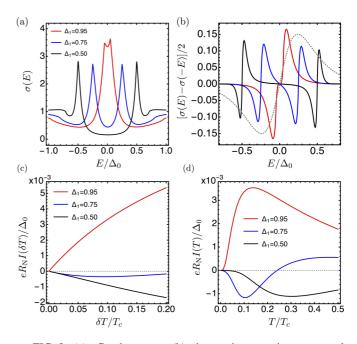


FIG. 3. (a) Conductance, (b) its antisymmetric part, and (c),(d) the thermoelectric current for a two-dimensional junction with $d_{xy} + is$ -wave pairing. The dotted line in (b) is the difference in Fermi distribution functions for $T = 0.2T_c$ and $\delta T = 0.2T_c$. Thermoelectric current as a function of (c) the temperature bias for $T = 0.2T_c$ and (d) the base temperature with $\delta T = T/2$. In all cases, we have used X = 0.5, $Z_0 = 3$, and $Z_m = 0$.

perimentally relevant temperatures [5,6], $T \leq T_c/2$ and $\delta T \leq 0.3T_c$, this energy window provides the biggest contribution to the integral, and the resulting current is thus negative; see Figs. 3(c) and 3(d). The transition between these two regimes depends on the energy splitting between the SABS, with $\delta E \gtrsim \Delta_0/4$ enough to avoid a temperature-induced sign change.

We stress here that the asymmetry in the conductance only occurs at subgap energies, where the normal and Andreev probabilities for each spin channel, $B_{\sigma} = |b_{\sigma}|^2$ and $A_{\sigma} = \lambda_{\sigma} |a_{\sigma}|^2$, respectively [cf. Eq. (11)], fulfill $B_{\sigma} = 1 - A_{\sigma}$. Consequently, the conductance is only due to Andreev processes, i.e., $\sigma = 2R_N \langle P_{\uparrow}A_{\uparrow} + P_{\downarrow}A_{\downarrow} \rangle_{\mathbf{k}_{\parallel}}$, and the resulting thermoelectric current in Eq. (15) is Andreev dominated, that is,

$$I(\delta T, V = 0) = 2I_{\rm A}(\delta T, V = 0).$$
(18)

We have thus demonstrated the Andreev thermoelectric effect for an F-I-S junction with $X \neq 0$ and $(d_{xy} + is)$ -wave pairing and how the current goes from positive to negative in the presence or absence, respectively, of low-energy SABS. Within our approach, the necessary and sufficient condition for the Andreev thermoelectric effect is to break time-reversal and particle-hole symmetries per spin species so that the tunnel conductance becomes asymmetric with respect to the energy; cf. Eq. (16). This can be achieved for any pairing state in an F-I-S junction with $X \neq 0$, as a result of the different polarization of each spin channel shown in Eq. (12).

Indeed, the Andreev thermoelectric effect can occur in well-known unconventional superconductors. The (d + is)-wave pairing of our example explains a specific state of high- T_c superconductors, which, more generally, feature an anisotropic *d*-wave singlet pair potential [22,71]. Spin-triplet

TABLE I. Pairing potentials indicating the spin state, angular dependence, and the condition for the emergence of SABS.

Spin	Wave	$\hat{\Delta}(heta_{\pm})$	SABS
Singlet	S	$\Delta_{ m T} i \hat{\sigma}_2$	×
Triplet	р	$(\pm\Delta_1\cos\theta + i\Delta_2\sin\theta)\Delta_{\rm T}\hat{\sigma}_1$	$\Delta_1 \neq 0$
Singlet	d	$(\Delta_1 \cos 2\theta \pm i \Delta_2 \sin 2\theta) \Delta_{\rm T} i \hat{\sigma}_2$	$\Delta_2 \neq 0$

p-wave states have been suggested as an explanation of the properties of UPt₃, Sr₂RuO₄, and other Ru-based compounds [30–32]. Some of these materials can develop topological phases, with the emergence of chiral states [32]. Most of these cases can be described by the pairing potentials listed in Table I. Some three-dimensional (3D) chiral superconductors feature more complicated potentials that we detail later. In this section, we assume that the pairing rotational symmetry is preserved at the junction interface. We also define the effective pairing potentials for the right-moving electronlike and holelike quasiparticles in the superconducting region as Δ_{σ}^+ and Δ_{σ}^- , respectively; see Fig. 2(a). Rotational symmetry guarantees that $|\Delta_{\sigma}^+| = |\Delta_{\sigma}^-|$, and transmitted quasiparticles with the same spin thus experience the same pairing.

The spectral differential conductance (Fig. 4) illustrates the effect of the exchange fields on the subgap Andreev states for the four types of junctions considered here. For a tunnel

N-I-S junction, it reveals the dispersion of the superconducting pairing. For example, the $d_{x^2-y^2}$ wave features a nodal gap without SABS, while the d_{xy} wave presents the same anisotropy but displays zero-energy states; cf. Figs. 4(a) and 4(b). The chiral *p*- and *d*-wave states [Figs. 4(c) and 4(d), respectively] have SABS with linear dispersions, but only the chiral *p*-wave state crosses the zero-energy point at zero momentum. In all cases, a ferromagnetic insulating barrier [normal-metal–ferromagnetic-insulator–superconductor (N-Fi-S) junction] causes a spin splitting of the spectrum, which is very weak for the gapped $d_{x^2-y^2}$ -wave case, but pronounced if SABS are present. The splitting, however, does not cause any asymmetry. Consequently, there is no current flowing from a temperature bias in an N-Fi-S junction.

A spin-active barrier alone is not enough to generate a thermoelectric effect; breaking time-reversal and particle-hole symmetries per spin species requires at least an F-I-S junction. When $X \neq 0$, the angle of incidence θ for each spin channel becomes different; see Fig. 2(b). The maps in Fig. 4 show the superposed contribution of both channels, given by Eq. (11), revealing a strong angular asymmetry. In F-Fi-S junctions, the spin-active barrier further splits the spin bands, which, in addition to the angular asymmetry, greatly affects the thermoelectric current. If the spin-active barrier favors the majority spin species, in our case when $Z_m > 0$ if X > 0, the asymmetry at subgap energies is enhanced for all pairings;

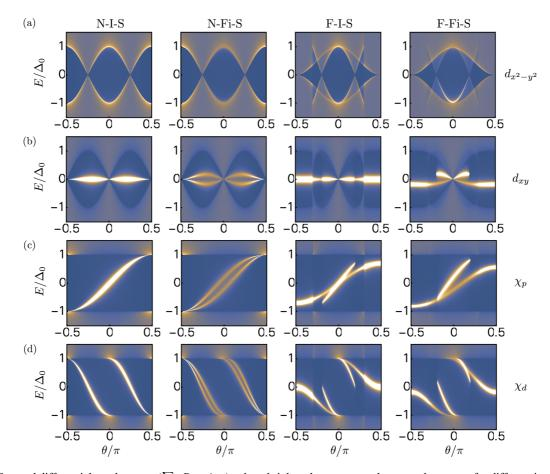


FIG. 4. Spectral differential conductance ($\sum_{\sigma} P_{\sigma} \sigma_{\sigma} / \sigma_{N}$), where bright colors represent large conductances, for different junctions with the two-dimensional pair potentials (a) $d_{x^{2}-y^{2}}$ wave, (b) d_{xy} wave, (c) chiral p wave (χ_{p}), and (d) chiral d wave (χ_{d}). N-I-S and N-Fi-S (F-I-S and F-Fi-S) junctions have X = 0 (X = 0.5) and $Z_{m} = 0$ and $Z_{m} = 2.5$, respectively. We set $Z_{0} = 5$ in all cases.

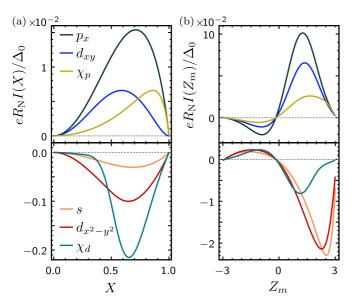


FIG. 5. Thermoelectric effect for the two-dimensional pair potentials listed in Table I. (a) F-I-S junction with $Z_m = 0$. (b) F-Fi-S junction with X = 0.5. In all cases, $Z_0 = 3$, $T = 0.2T_c$, and $\delta T = 0.2T_c$.

see Fig. 4. The resulting current is enhanced by an order of magnitude. Otherwise, when $Z_m < 0$ for X > 0, the current flow is reversed; see Fig. 5. The resulting thermoelectric currents still have opposite signs for gapped pairings and those featuring SABS, but their magnitude is smaller than for the case with parallel exchange fields. Notice that the crossover point takes place at $Z_m < 0$ since there is a finite current at $Z_m = 0$; cf. Fig. 5(a).

Figure 5 shows how the sign of the thermoelectric current is positive (negative) for superconducting pairings featuring low-energy SABS (gap) in the conductance. To explain the direction of the current flow for the chiral *p*- or *d*-wave pairings, we need to take into account that for a given angle θ , the SABS can be located at any subgap energy; see Figs. 4(c) and 4(d). After the angle average, however, the biggest contributions come from the angles around normal incidence ($\theta \sim 0$). Therefore, the chiral *p*-wave pairing follows the behavior of a merged resonance, with a positive current, while the chiral *d*-wave case behaves like a separated one and thus provides a negative current. This different behavior of the chiral states is not always captured by the tunneling conductance, especially for 3D chiral superconductors [41].

The sign of the Andreev thermoelectric current thus pinpoints the presence or absence of low-energy Andreev states. If the SABS are exactly at zero energy, such as for the p_x and d_{xy} -wave cases, the positive current is usually one or two orders of magnitude stronger than the negative one for gapped pairings; see Fig. 4. We note here that the negative current for gapped superconductors is already much larger than the expected thermoelectric current for equivalent, nonsuperconducting junctions [2–4,72].

IV. ODD-FREQUENCY PAIRING

We now show how a finite thermoelectric current is only possible if even- and odd-frequency Cooper pairs coexist with similar amplitude. The Andreev-reflection amplitude is related to the proximity-induced pairing, which can be described by the anomalous part of the Green's function associated to Eq. (3). Following Refs. [22,73–84] (see all the details in the Appendix), we can write the anomalous Green's function as

$$\hat{G}_{he}^{r}(x, x'; E, \theta_{S}) = (f_{0}\hat{\sigma}_{0} - f_{3}\hat{\sigma}_{3})(i\hat{\sigma}_{2}),$$
(19)

where we have identified the spin-symmetric singlet and triplet components f_0 and f_3 , respectively, as

$$f_{0,3}^r(0,0;E,\theta_S) = \frac{a_{S,T}}{i\hbar} = \frac{a_{1\uparrow}(E,\theta_S)}{i2\hbar\nu_{\uparrow}} \mp \frac{a_{1\downarrow}(E,\theta_S)}{i2\hbar\nu_{\downarrow}}.$$
 (20)

Here, $a_{S,T}$ are the singlet and triplet Andreev-reflection amplitudes ($a_{1\sigma}$ corresponds to an injected electron in spin channel σ) and we have approximated the wave vectors as $k_{e,h}^{\sigma} \approx k_{\sigma} \pm E/(\hbar v_{\sigma})$, with $k_{\sigma} = k_{F}\sqrt{\cos^{2}\theta_{S} + \rho X}$ and $v_{\sigma} = \hbar k_{\sigma}/m$. It simplifies the symmetry analysis to use to reference the angle in the superconductor, θ_{S} , which is the same for both spin channels, and only consider the anomalous Green's function evaluated at the interface, where x = x' = 0.

Next, we define the even- and odd-parity parts of the anomalous functions as $f_{\mu,\pm}^r(E) = [f_{\mu}^r(x, x', E, \theta_S) \pm f_{\mu}^r(x', x, E, -\theta_S)]/2$, with $\mu = 0, 3$ and the sign change in the angle due to the exchange $y \leftrightarrow y'$. Then, to study the frequency dependence of the anomalous function, we use the retarded and advanced functions for positive and negative frequencies, respectively [79], since only there do these functions have physical meaning. Consequently, the anomalous function

$$f(x, x'; E, \theta_S) = \begin{cases} f^r(x, x'; E, \theta_S), & E > 0\\ f^a(x, x'; E, \theta_S), & E < 0 \end{cases}$$
(21)

connects both energy branches. Once the anomalous function in Eq. (21) is fully symmetric with respect to spin and parity, it belongs to one of four possible symmetry classes. We label the different classes by their spin state, singlet (S) or triplet (T), and their symmetry, even (E) or odd (O), with respect to frequency and space coordinates. For example, even-frequency, singlet, even-parity is ESE and even-frequency, triplet, oddparity is ETO [63,65–67].

It is now useful to define the shorthand notation $a_{\beta}^{\alpha} = (\alpha E, \beta \theta)$, with $\alpha, \beta = \pm$ and *a* standing for either of $a_{S,T}$, and thus write the energy- and angle-symmetric parts of the amplitude *a* as

$$a^{Ee,Eo} = \frac{1}{4}(a^+_+ + a^-_+ \pm a^+_- \pm a^-_-),$$
 (22a)

$$a^{Oe,Oo} = \frac{1}{4}(a^+_+ - a^-_+ \pm a^+_- \mp a^-_-).$$
 (22b)

Here, the index $a^{E,O}(a^{e,o})$ labels the even and odd parts of the amplitude with respect to the energy (angle). From the particle-hole symmetry of the Hamiltonian in Eq. (3) and the microreversibility of the scattering matrix, we obtain the condition $v_{\downarrow,\uparrow}a_{1\uparrow,\downarrow}(E,\theta) = -v_{\uparrow,\downarrow}a_{1\downarrow,\uparrow}^*(-E,-\theta)$ for $|\theta_S| \leq \theta_c = \sin^{-1}\sqrt{1-X}$; see the Appendix for more details. Once applied to the singlet and triplet amplitudes, this condition reads $a_{S,T}(E,\theta) = \pm a_{S,T}^*(-E,-\theta)$, and combined with Eq. (22) reveals that in the absence of virtual Andreev processes ($|\theta_S| \leq \theta_c$), the amplitudes $a_S^{Ee}, a_S^{Oo}, a_T^{Eo}$, and a_T^{Oe} are real, while the rest are purely imaginary. Therefore, at the interface, we find

$$f_{\text{ESE}} = \begin{cases} -\frac{i}{2\hbar} (a_S^{Ee} + i\bar{a}_S^{Oe}), & E > 0\\ -\frac{i}{2\hbar} (a_S^{Ee} + i\bar{a}_S^{Oe}), & E < 0, \end{cases}$$
(23a)

$$f_{\rm OSO} = \begin{cases} -\frac{i}{2\hbar} (a_S^{Oo} + i\bar{a}_S^{Eo}), & E > 0\\ +\frac{i}{2\hbar} (a_S^{Oo} + i\bar{a}_S^{Eo}), & E < 0 \end{cases}$$
(23b)

$$f_{\rm ETO} = \begin{cases} -\frac{i}{2\hbar} (a_T^{Eo} + i\bar{a}_T^{Oo}), & E > 0\\ -\frac{i}{2\hbar} (a_T^{Eo} + i\bar{a}_T^{Oo}), & E < 0, \end{cases}$$
(23c)

$$f_{\text{OTE}} = \begin{cases} -\frac{i}{2\hbar} (a_T^{Oe} + i\bar{a}_T^{Ee}), & E > 0\\ +\frac{i}{2\hbar} (a_T^{Oe} + i\bar{a}_T^{Ee}), & E < 0, \end{cases}$$
(23d)

where we substituted the purely imaginary amplitudes as $a = i\bar{a}$, with \bar{a} being real. It is then straightforward to check that f_{ESE} and f_{OSO} in Eq. (23) are, respectively, even and odd in both frequency and parity [85].

We can now establish a connection between the thermoelectric current and the symmetry of the pairing state. Focusing on the Andreev contribution to Eq. (16), which we have demonstrated to be equal to the total current, we find

$$I_{\rm A} = \frac{1}{eR_{\rm N}} \int_0^\infty dE \,\delta f \langle v_{\uparrow} v_{\downarrow} [|a_S(E)|^2 - |a_S(-E)|^2 + |a_T(E)|^2 - |a_T(-E)|^2 + 2X {\rm Re} \{a_S(E) a_T^*(E) - a_S(-E) a_T^*(-E)\}] \rangle_{\mathbf{k}_{\parallel}}, \quad (24)$$

where we have used that $\lambda_{\sigma} = v_{\bar{\sigma}}/v_{\sigma}$. It is clear from Eq. (24) that a finite polarization $(X \neq 0)$ couples the spin singlet and triplet states, resulting in a new contribution to the current. To identify the scattering amplitudes with the anomalous Green's function, we first note that the virtual Andreev processes do not contribute to the current and thus the angle average is limited to $|\theta_S| \leq \theta_c$. Then, using Eqs. (22) and (23), we can write the scattering amplitudes in the absence of virtual processes as

$$a_S(E) = 2i\hbar f_{\rm ESE} + 2i\hbar f_{\rm OSO}, \qquad (25a)$$

$$a_{\rm S}(-E) = 2i\hbar (f_{\rm ESE})^* - 2i\hbar (f_{\rm OSO})^*,$$
 (25b)

$$a_T(E) = 2i\hbar f_{\text{OTE}} + 2i\hbar f_{\text{ETO}}, \qquad (25c)$$

$$a_T(-E) = 2i\hbar (f_{\text{ETO}})^* - 2i\hbar (f_{\text{OTE}})^*.$$
 (25d)

Inserting Eqs. (25) into Eq. (24), the current becomes

$$I_{\rm A} = \frac{16\hbar^2}{eR_{\rm N}} \int_0^\infty dE \,\delta f$$

× Re{ $\langle v_{\uparrow} v_{\downarrow} [(f_{\rm ESE})^* f_{\rm OSO} + (f_{\rm ETO})^* f_{\rm OTE}]$
+ $v_{\uparrow} v_{\downarrow} X [(f_{\rm ESE})^* f_{\rm OTE} + (f_{\rm ETO})^* f_{\rm OSO}] \rangle_{\mathbf{k}_{\parallel}}$ }. (26)

In general, the angle average of the product of functions of opposite parity in the same spin state is zero, i.e., $\langle f_{\text{ESE}}^* f_{\text{OSO}} \rangle_{\mathbf{k}_{\parallel}} = \langle f_{\text{ETO}}^* f_{\text{OTE}} \rangle_{\mathbf{k}_{\parallel}} = 0$. Consequently, there is no thermoelectric current in N-I-S junctions, with X = 0, even though a strong odd-frequency pairing appears in the presence of SABS [67]. By contrast, in F-I-S junctions for arbitrary pairings (see Fig. 5), the thermoelectric effect is then due to the term proportional to X, which mixes even- and odd-frequency terms

with different spin states [86]. Therefore, the Andreev thermoelectric effect is only possible if even- and odd-frequency pairing coexist [87].

V. BROKEN ROTATIONAL SYMMETRY

In all the previous results, the Andreev thermoelectric effect is due to subgap processes where only Cooper pairs are transmitted into the superconductor [see Eq. (18)], for any value of X or Z_m . However, the transport properties of unconventional anisotropic pairings depend strongly on the relative orientation between the pairing potential and the junction interface. For example, for d_{xy} -wave pairing, the effective pairings for electron- and holelike quasiparticles are $\Delta_{\sigma}^{\pm} = \pm \rho \Delta_0 \sin (2\theta - 2\alpha)$, respectively, where α is the misalignment angle [25,26]. When α is different from one of the highly symmetric orientations, $\alpha \neq 0, \pi/4$, the rotational symmetry for the d_{xy} wave is broken and $|\Delta_{\sigma}^+| \neq |\Delta_{\sigma}^-|$, resulting in a small contribution to the thermoelectric current from quasiparticles.

We show the effect of the misalignment angle in an F-I-S junction with $d_{xy} + is$ -wave pairing in Fig. 6(a). When $\alpha \neq \beta$ 0, $\pi/4$, the transport properties change. For normalized energies E/Δ_0 below $\Delta_2 = 1 - \Delta_1$, the system is fully gapped, the condition $\sigma = 2R_N \langle P_{\uparrow} A_{\uparrow} + P_{\downarrow} A_{\downarrow} \rangle_{\mathbf{k}_{\parallel}}$ holds, and the antisymmetric part of the conductance is only due to Andreev processes. However, for $\Delta_2 < |E/\Delta_0| < 1$, quasiparticles can be transferred into the superconductor. Consequently, the subgap condition $A_{\sigma} + B_{\sigma} = 1$ no longer holds and the quasiparticle term I_{qp} becomes finite in Eq. (15). Even though the current now has two contributions, I_A and I_{qp} , we are clearly in the situation where $I_A > I_{qp}$; see inset of Fig. 6(a). For the two-dimensional pairings considered here, the quasiparticle current generated by a broken rotational symmetry is not enough to change the sign of the total current around the highly symmetric orientations.

The results from the previous section can be extended to 3D unconventional superconductors without loss of generality. In higher dimensions, however, the energy dispersion of SABS can become more complicated [88,89]. Recently, the exotic SABS of 3D chiral superconductors have attracted a lot of attention due to the simultaneous presence of line and point nodes [90–99]. The SABS of 3D chiral superconductors are predicted to originate from the pair potential

$$\hat{\Delta}_{3d}^{\nu}(\mathbf{k}) = \Delta_{\mathrm{T}} \frac{k_{x}'(k_{y} + ik_{z}')^{\nu}}{r_{\nu}k_{\mathrm{F}}^{\nu+1}} \times \begin{cases} i\hat{\sigma}_{2}, & \nu \text{ odd} \\ \hat{\sigma}_{1}, & \nu \text{ even,} \end{cases}$$
(27)

with $k'_x = k_x \cos \alpha - k_z \sin \alpha$, $k'_z = k_x \sin \alpha + k_z \cos \alpha$, α being the misalignment angle from the k_x axis, ν a nonzero integer [40,41], and the normalization factors $(r_{\nu=0}, r_{\nu=1}, r_{\nu=2}) = (1, 1/2, 2/\sqrt{27})$. For $\nu = 0$, the potential features a line node, while it has two point nodes and a line node for $\nu = 1, 2$. The pairing is in a spin-triplet (singlet) state for ν even (odd).

While the case with v = 0 generalizes the two-dimensional chiral *p*-wave triplet pairing of the previous section, the cases with finite v are relevant for heavy fermion superconductors, with v = 1 and v = 2 corresponding to the candidate pairing symmetries of URu₂Si₂ [100–102] and UPt₃ [103–107], respectively. The topological origin of the flat-band SABS and

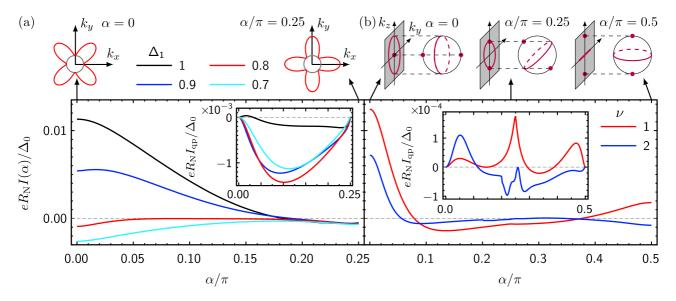


FIG. 6. Thermoelectric current as a function of the misalignment angle α in an F-I-S junction. (a) two-dimensional ($d_{xy} + is$)-wave pairing for different values of Δ_1 . (b) 3D chiral pairing in Eq. (27) for $\nu = 1, 2$. Top panels show the relative orientation between the pairing potential and the interface. The insets show the quasiparticle contribution to the current. In all cases, we set $X = 0.5, Z_0 = 3, Z_m = 0, T = 0.1T_c$, and $\delta T = 0.2T_c$.

its fragility against surface misalignment have been clarified in previous works [40], together with the SABS energy dispersion [41]. It was found that a unique characteristic of the $\nu = 1, 2$ pairings is that an external exchange field can turn a zero-bias conductance peak into a dip, due to the complicated dispersion of the SABS [41]. Consequently, an equivalent sign change in the thermoelectric current appears here.

The thermoelectric current for 3D chiral superconductors behaves like the two-dimensional cases for highly symmetric orientations ($\alpha = 0, \pi/2$). For different surface misalignments, however, the quasiparticle contribution from broken rotational symmetry can affect the sign of the current; see Fig. 6(b). In the presence of a zero-energy SABS, however, the quasiparticle contribution is smaller than the Andreev one and the current remains positive. The sign change of the thermoelectric current thus clearly indicates the presence of SABS, even when they have a complicated energy dispersion. Moreover, some orientations, such as $\alpha = \pi/2$, have a very different zero-energy behavior depending on the value of ν . For $\nu = 1$ and $\nu = 2$, the pairing can be regarded as a chiral p wave or chiral d wave, which feature the opposite signs of the current. Consequently, the sign of the thermoelectric current is, again, a good indicator of the presence of SABS, even if the surface states display a complicated dispersion relation.

VI. SUMMARY

Following a microscopic scattering approach, we have shown that the thermoelectric effect in ferromagnetsuperconductor junctions can be entirely dominated by subgap Andreev processes. Consequently, the electric current from a temperature bias changes sign in the presence of SABS from unconventional superconductivity and is thus a sensitive tool to identify these surface states.

When the rotational symmetry of the pairing potential is maintained at the junction interface (that is, $|\Delta_{\sigma}^+| = |\Delta_{\sigma}^-|$ for

each spin channel σ), the transport asymmetry that gives rise to the thermoelectric effect occurs only at subgap energies. The resulting current is dominated by Andreev processes, $I(\delta T) = 2I_A(\delta T)$, with no quasiparticle transfer into the superconductor. A finite polarization induced by a Zeeman exchange field X in an F-I-S junction is a necessary and sufficient condition for this Andreev thermoelectric effect. An additional intermediate ferromagnetic insulator, F-Fi-S junction, enhances the magnitude of the current if the majority spin species is favored (i.e., $Z_m > 0$ for X > 0). We have shown how the exchange field allows for the coupling of evenand odd-frequency Cooper pairs leaking out of the superconductor, which provide the main contribution to the Andreev thermoelectric current. Thermoelectric measurements in F-I-S setups can thus complement recent experimental signatures of odd-frequency pairing [108].

For F-Fi-S junctions, we restricted our analysis to the case of collinear exchange fields in the ferromagnet and ferromagnetic insulator. For noncollinear fields, a long-range, odd-frequency triplet state emerges [11–13,109], which could enhance the thermoelectric current according to Eq. (26) [110,111]. In particular, Ref. [111] shows that a large figure of merit is possible for F-Fi-S junctions with noncollinear exchange fields and conventional superconductors.

When the pairing rotational symmetry is broken $(|\Delta_{\sigma}^{+}| \neq |\Delta_{\sigma}^{-}|)$, quasiparticle transfers into the superconductor are allowed and contribute to the thermoelectric current. Such contributions could change the sign of the current and mask the presence of SABS. However, we have analyzed the thermoelectric effect for two- and three-dimensional pairings with a strong angular dependence and, when low-energy SABS are present, the current is positive, Andreev dominated, and has a strong magnitude around highly symmetric orientations. As such, the sign of the thermoelectric current could help identify the pairing state, even for cases where the outcome of tunneling spectroscopy can be ambiguous.

In conclusion, exploring the thermoelectric effect in ferromagnet-superconductor hybrid junctions involving unconventional superconductors offers a sensitive method to identify emerging surface Andreev states. Our results can be easily extended to heterostructures where topological superconductivity is artificially engineered by combining conventional superconductors with topological materials [112].

ACKNOWLEDGMENTS

We thank A. Black-Schaffer and B. Sothmann for insightful discussions. We acknowledge support from the Academy of Finland (Projects No. 308515 and No. 312299), Topological Material Science (Grants No. JP15H05851, No. JP15H05853, and No. JP15K21717), Scientific Research A (KAKENHI Grant No. JP20H00131), JSPS Core-to-Core program "Oxide Superspin international network", Japan-RFBR Bilateral Joint Research Projects/Seminars No. 19-52-50026, and Grant-in-Aid for Scientific Research B (KAKENHI Grant No. JP18H01176 and No. JP20H01857) from the Ministry of Education, Culture, Sports, Science, and Technology, Japan (MEXT), and the Spanish CAM "Talento Program" No. 2019-T1/IND-14088.

APPENDIX A: RETARDED GREEN'S FUNCTION

Following Refs. [22,73–84], the retarded Green's function associated with the Hamiltonian in Eq. (3) is constructed from a linear combination of scattering states obtained from Eq. (7) with the appropriate boundary conditions. We now describe the main steps of this method for a generic pairing potential.

First, since the spin channels in Eq. (3) are decoupled, we only need to work with the reduced Hamiltonian

$$\hat{H}_{\sigma}(x,\mathbf{k}) = \begin{pmatrix} h_{\sigma}(x) - \mu & \Delta_{\sigma}(\mathbf{k}_{\parallel}/k_{\rm F})e^{i\phi} \\ \Delta_{\sigma}^{*}(\mathbf{k}_{\parallel}/k_{\rm F})e^{-i\phi} & \mu - h_{\sigma}(x) \end{pmatrix}, \quad (A1)$$

q

q

where

$$h_{\sigma}(x) = -\frac{\hbar^2}{2m} \frac{d^2}{dx^2} - \rho U(x) + (V_0 - \rho U_{\rm B})\delta(x).$$
(A2)

The retarded Green's function thus satisfies the equation of motion,

$$\delta(x - x') = [\hat{E}_{+} - \hat{H}_{\sigma}(x, \mathbf{k})]\hat{G}_{\sigma}^{r}(x, x'; E, \mathbf{k}_{\parallel})$$
$$= \hat{G}_{\sigma}^{r}(x, x'; E, \mathbf{k}_{\parallel})[\hat{E}_{+} - \hat{H}_{\sigma}^{T}(x, \mathbf{k})], \qquad (A3)$$

with $\hat{E}_{+} = (E + i0^{+})\hat{\sigma}_{0}$, which can be integrated to obtain the following boundary conditions:

$$0 = \hat{G}_{\sigma}^{r}(x, x + 0^{+}) - \hat{G}_{\sigma}^{r}(x, x - 0^{+}),$$
(A4a)

$$\frac{2m}{\hbar^2}\hat{\tau}_3 = \left. \partial_x \hat{G}_{\sigma}^r(x, x') \right|_{x=x'+0^+} - \left. \partial_x \hat{G}_{\sigma}^r(x, x') \right|_{x=x'-0^+}.$$
 (A4b)

A general solution of the BdG equations for $\hat{H}_{\sigma}(x, \mathbf{k})$ takes the form

$$\Phi_{\sigma}(\mathbf{r}) = e^{i(k_{y}y+k_{z}z)} \sum_{\alpha=\pm} \left[m_{\sigma}^{\alpha} \psi_{\alpha k_{1}^{\alpha}} e^{\alpha i k_{1}^{\alpha} x} + n_{\sigma}^{\alpha} \psi_{\alpha k_{2}^{\sigma}} e^{\alpha i k_{2}^{\sigma} x} \right],$$

where $\psi_{\pm k_1^{\sigma}} = [1, (\eta_{\sigma}^{\pm})^* \Gamma_{\sigma}^{\pm}]^T$ $(\psi_{\pm k_2^{\sigma}} = [\eta_{\sigma}^{\pm} \Gamma_{\sigma}^{\pm}, 1]^T)$ is the solution for an electronlike (holelike) quasiparticle with amplitude m_{σ}^{α} (n_{σ}^{α}) ; cf. Eq. (7). For the transposed Hamiltonian, we find

$$\tilde{\Phi}_{\sigma}(\mathbf{r}) = e^{-i(k_{y}y+k_{z}z)} \sum_{\alpha=\pm} \left[\tilde{m}_{\sigma}^{\alpha} \tilde{\psi}_{\alpha k_{1}^{\sigma}} e^{\alpha i k_{1}^{\sigma}x} + \tilde{n}_{\sigma}^{\alpha} \tilde{\psi}_{\alpha k_{2}^{\sigma}} e^{\alpha i k_{2}^{\sigma}x} \right],$$

with $\tilde{\psi}_{\pm k_1^{\sigma}} = [1, \eta_{\sigma}^{\mp} \Gamma_{\sigma}^{\mp}]^T$ and $\tilde{\psi}_{\pm k_2^{\sigma}} = [(\eta_{\sigma}^{\mp})^* \Gamma_{\sigma}^{\mp}, 1]^T$. Notice that both the extra conjugation and the exchange $\theta_+ \leftrightarrow \theta_$ are a result of the transposition (we take the superconducting phase to be zero for the sake of simplicity). The four possible scattering states for an F-I-S junction are injection of an electron (1) or hole (2) from the ferromagnet and injection of an electronlike (3) or holelike (4) quasiparticle from the superconductor. Specifically, we have

$$\phi_{\sigma,1}(x) = \begin{cases} \psi_{+k_e^{\sigma}} e^{ik_e^{\sigma}x} + a_1^{\sigma}\psi_{+k_h^{\sigma}} e^{ik_h^{\sigma}x} + b_1^{\sigma}\psi_{-k_e^{\sigma}} e^{-ik_e^{\sigma}x}, & x < 0\\ c_1^{\sigma}\psi_{+k_1^{\sigma}} e^{ik_1^{\sigma}x} + d_1^{\sigma}\psi_{-k_2^{\sigma}} e^{-ik_2^{\sigma}x}, & x > 0, \end{cases}$$
(A5a)

$$b_{\sigma,2}(x) = \begin{cases} \psi_{-k_h^{\sigma}} e^{-ik_h^{\sigma} x} + b_2^{\sigma} \psi_{+k_h^{\sigma}} e^{ik_h^{\sigma} x} + a_2^{\sigma} \psi_{-k_e^{\sigma}} e^{-ik_e^{\sigma} x}, & x < 0\\ d_2^{\sigma} \psi_{+k_\sigma} e^{ik_1^{\sigma} x} + c_2^{\sigma} \psi_{-k_\sigma} e^{-ik_2^{\sigma} x}, & x > 0 \end{cases}$$
(A5b)

$$b_{\sigma,3}(x) = \begin{cases} d_3^{\sigma} \psi_{+k_h^{\sigma}} e^{ik_h^{\sigma} x} + c_3^{\sigma} \psi_{-k_e^{\sigma}} e^{-ik_e^{\sigma} x}, & x < 0\\ \psi_{-k_\sigma} e^{-ik_1^{\sigma} x} + b_3^{\sigma} \psi_{+k_\sigma^{\sigma}} e^{ik_1^{\sigma} x} + a_3^{\sigma} \psi_{-k_\sigma^{\sigma}} e^{-ik_2^{\sigma} x}, & x > 0, \end{cases}$$
(A5c)

$$\phi_{\sigma,4}(x) = \begin{cases} c_4^{\sigma} \psi_{+k_h^{\sigma}} e^{ik_h^{\sigma} x} + d_4^{\sigma} \psi_{-k_e^{\sigma}} e^{-ik_e^{\sigma} x}, & x < 0\\ \psi_{k^{\sigma}} e^{ik_1^{\sigma} x} + a_4^{\sigma} \psi_{+k^{\sigma}} e^{ik_1^{\alpha} x} + b_4^{\sigma} \psi_{-k^{\sigma}} e^{-ik_2^{\sigma} x}, & x > 0, \end{cases}$$
(A5d)

where the wave vectors in the normal regions are $k_{e,h}^{\sigma}$ and thus $\psi_{\pm k_e^{\sigma}} = (1, 0)^T$ and $\psi_{\pm k_h^{\sigma}} = (0, 1)^T$, since $\eta_{\sigma}^{\pm} = 0$. Finally, the retarded Green's function is a linear combination of asymptotic solutions of $\hat{H}_{\sigma}(x, \mathbf{k})$ and $\hat{H}_{\sigma}^T(x, \mathbf{k})$, namely,

$$\hat{G}_{\sigma}^{r}(x,x') = \begin{cases} \phi_{\sigma,3}(x) \left[\alpha_{1}^{\sigma} \tilde{\phi}_{\sigma,1}^{T}(x') + \alpha_{3}^{\sigma} \tilde{\phi}_{\sigma,2}^{T}(x') \right] + \phi_{\sigma,4}(x) \left[\alpha_{2}^{\sigma} \tilde{\phi}_{\sigma,1}^{T}(x') + \alpha_{4}^{\sigma} \tilde{\phi}_{\sigma,2}^{T}(x') \right], & x < x' \\ \phi_{\sigma,1}(x) \left[\beta_{1}^{\sigma} \tilde{\phi}_{\sigma,3}^{T}(x') + \beta_{3}^{\sigma} \tilde{\phi}_{\sigma,4}^{T}(x') \right] + \phi_{\sigma,2}(x) \left[\beta_{2}^{\sigma} \tilde{\phi}_{\sigma,3}^{T}(x') + \beta_{4}^{\sigma} \tilde{\phi}_{\sigma,4}^{T}(x') \right], & x > x'. \end{cases}$$
(A6)

The coefficients of the linear combination are obtained by imposing the boundary conditions in Eq. (A4). Focusing on the region with x, x' < 0, we find, from the Nambu-diagonal elements, the system of equations

$$d_{3}^{\sigma}\alpha_{1}^{\sigma} + c_{4}^{\sigma}\alpha_{3}^{\sigma} = \tilde{d}_{3}^{\sigma}\beta_{1} + \tilde{c}_{4}^{\sigma}\beta_{3}^{\sigma} = c_{3}^{\sigma}\alpha_{2}^{\sigma} + d_{4}^{\sigma}\alpha_{4}^{\sigma} = \tilde{c}_{3}^{\sigma}\beta_{2} + \tilde{d}_{4}^{\sigma}\beta_{4}^{\sigma} = 0,$$
(A7a)

$$c_{3}^{\sigma}\alpha_{1}^{\sigma} + d_{4}^{\sigma}\alpha_{3}^{\sigma} - \tilde{c}_{3}^{\sigma}\beta_{1} - \tilde{d}_{4}^{\sigma}\beta_{3}^{\sigma} = d_{3}^{\sigma}\alpha_{2}^{\sigma} + c_{4}^{\sigma}\alpha_{4}^{\sigma} - \tilde{d}_{3}^{\sigma}\beta_{2} - \tilde{c}_{4}^{\sigma}\beta_{4}^{\sigma} = 0,$$
(A7b)

$$c_3^{\sigma}\alpha_1^{\sigma} + d_4^{\sigma}\alpha_3^{\sigma} + \tilde{c}_3^{\sigma}\beta_1 + \tilde{d}_4^{\sigma}\beta_3^{\sigma} = \frac{2m}{i\hbar^2 k_{\sigma}^{\sigma}},\tag{A7c}$$

$$d_3^{\sigma}\alpha_2^{\sigma} + c_4^{\sigma}\alpha_4^{\sigma} + \tilde{d}_3^{\sigma}\beta_2 + \tilde{c}_4^{\sigma}\beta_4^{\sigma} = \frac{2m}{i\hbar^2 k_h^{\sigma}},\tag{A7d}$$

resulting in

$$\alpha_{1}^{\sigma} = -\frac{c_{4}^{\sigma}}{d_{3}^{\sigma}}\alpha_{3}^{\sigma} = \frac{-i}{\hbar v_{e}^{\sigma}}\frac{c_{4}^{\sigma}}{c_{3}^{\sigma}c_{4}^{\sigma} - d_{3}^{\sigma}d_{4}^{\sigma}}, \quad \alpha_{2}^{\sigma} = -\frac{d_{4}^{\sigma}}{c_{3}^{\sigma}}\alpha_{4}^{\sigma} = \frac{i}{\hbar v_{h}^{\sigma}}\frac{d_{4}^{\sigma}}{c_{3}^{\sigma}c_{4}^{\sigma} - d_{3}^{\sigma}d_{4}^{\sigma}},$$
 (A8a)

$$\beta_1^{\sigma} = -\frac{\tilde{c}_4^{\sigma}}{\tilde{d}_3^{\sigma}}\beta_3^{\sigma} = \frac{-i}{\hbar v_e^{\sigma}}\frac{\tilde{c}_4^{\sigma}}{\tilde{c}_3^{\sigma}\tilde{c}_4^{\sigma} - \tilde{d}_3^{\sigma}\tilde{d}_4^{\sigma}}, \quad \beta_2^{\sigma} = -\frac{\tilde{d}_4^{\sigma}}{\tilde{c}_3^{\sigma}}\beta_4^{\sigma} = \frac{i}{\hbar v_h^{\sigma}}\frac{\tilde{d}_4^{\sigma}}{\tilde{d}_3^{\sigma}\tilde{d}_4^{\sigma} - \tilde{d}_3^{\sigma}\tilde{d}_4^{\sigma}}, \tag{A8b}$$

with $v_{e,h}^{\sigma} = \hbar k_{e,h}^{\sigma}/m$ being the velocity for spin σ electrons and holes, respectively. On the other hand, the Nambu off-diagonal sector provides the detailed balance equations

$$k_h^{\sigma} \tilde{a}_1^{\sigma} = k_e^{\sigma} a_2^{\sigma}, \quad k_h^{\sigma} a_1^{\sigma} = k_e^{\sigma} \tilde{a}_2^{\sigma}, \tag{A9}$$

which can be demonstrated using the Wronskian of the scattering processes 1 and 2. For Nambu spinors $\psi_j(x) = [u_j(x), v_j(x)]^T$, the Wronskian is defined as

$$W[\psi_i(x), \psi_j(x)] \equiv u_i u'_j - u_j u'_i - (v_i v'_j - v_j v'_i),$$
(A10)

with u' = du(x)/dx. For the scattering processes 1 and 2, we obtain

$$W[\phi_{\sigma,1}(x), \tilde{\phi}_{\sigma,2}] = \begin{cases} 2i(k_h^{\sigma}a_1^{\sigma} - k_e^{\sigma}\tilde{a}_2^{\sigma}), & x < 0\\ 0, & x > 0. \end{cases}$$
(A11)

The Wronskian is independent of the coordinate *x* and, thus, by equating the two branches of the Wronskian, we obtain one of the detailed balance equations in Eq. (A9). The other one comes from $W[\tilde{\phi}_{\sigma,1}(x), \phi_{\sigma,2}]$.

By plugging the linear coefficients in Eq. (A8) into Eq. (A6), and using the detailed balance relations in Eq. (A9), we obtain the retarded Green's function per spin channel in the normal region as

$$\hat{G}_{\sigma}^{r}(x,x') = \frac{1}{i\hbar} \begin{pmatrix} \frac{1}{v_{e}^{\sigma}} \left[e^{ik_{e}^{\sigma}|x-x'|} + b_{1}^{\sigma} e^{ik_{e}^{\sigma}(x+x')} \right] & \frac{d_{2}^{\sigma}}{v_{h}^{\sigma}} e^{-i(k_{e}^{\sigma}x-k_{h}^{\sigma}x')} \\ \frac{d_{1}^{\sigma}}{v_{e}^{\sigma}} e^{i(k_{h}^{\sigma}x-k_{e}^{\sigma}x')} & \frac{1}{v_{h}^{\sigma}} \left[e^{-ik_{h}^{\sigma}|x-x'|} + b_{2}^{\sigma} e^{-ik_{h}^{\sigma}(x+x')} \right] \end{pmatrix}.$$
(A12)

APPENDIX B: SYMMETRY ANALYSIS OF THE ANOMALOUS GREEN'S FUNCTION

Using as reference the angle in the superconductor, θ_S , which does not change with the spin channel, we approximate the wave vectors in the normal region as follows:

$$k_{e(h)}^{\sigma} = k_F \sqrt{1 + \rho X + (-)\frac{E}{\mu} - \frac{k_y^2}{k_F^2}} = k_F \sqrt{\cos^2 \theta_S + \rho X + (-)\frac{E}{\mu}} \approx k_\sigma + (-)\frac{E}{\hbar v_\sigma},$$
(B1)

with $k_{\sigma} = k_F \sqrt{\cos^2 \theta_S + \rho X}$ and $v_{\sigma} = \hbar k_{\sigma}/m$. The spatial dependence of the anomalous part is thus approximated as

$$\frac{1}{v_e^{\downarrow}}e^{i(k_h^{\downarrow}x-k_e^{\downarrow}x')} = \frac{1}{v_{\downarrow}}e^{i(k_{\uparrow}x-k_{\downarrow}x')}e^{-i\frac{E}{\hbar}(\frac{x}{v_{\uparrow}}+\frac{x'}{v_{\downarrow}})}, \qquad \qquad \frac{1}{v_h^{\downarrow}}e^{-i(k_e^{\downarrow}x-k_h^{\downarrow}x')} = \frac{1}{v_{\uparrow}}e^{-i(k_{\downarrow}x-k_{\uparrow}x')}e^{-i\frac{E}{\hbar}(\frac{x}{v_{\downarrow}}+\frac{x'}{v_{\uparrow}})}.$$
(B2b)

The anomalous part of the spinful Green's function is then given by the functions

$$\hat{G}_{he}^{r}(x,x') = \frac{1}{i\hbar} \begin{pmatrix} 0 & \frac{a_{\downarrow}^{1}}{v_{\downarrow}} e^{i(k_{\downarrow}x - k_{\uparrow}x')} e^{-i\frac{E}{\hbar}(\frac{x}{v_{\downarrow}} + \frac{x'}{v_{\downarrow}})} \\ \frac{a_{\downarrow}^{1}}{v_{\downarrow}} e^{i(k_{\downarrow}x - k_{\uparrow}x')} e^{-i\frac{E}{\hbar}(\frac{x}{v_{\downarrow}} + \frac{x'}{v_{\uparrow}})} & 0 \end{pmatrix},$$
(B3)

$$\hat{G}_{eh}^{r}(x,x') = \frac{1}{i\hbar} \begin{pmatrix} 0 & \frac{a_{\uparrow}^{1}}{v_{\downarrow}} e^{-i(k_{\downarrow}x-k_{\downarrow}x')} e^{-i\frac{E}{\hbar}(\frac{x}{v_{\downarrow}}+\frac{x'}{v_{\downarrow}})} \\ \frac{a_{\downarrow}^{1}}{v_{\downarrow}} e^{-i(k_{\downarrow}x-k_{\uparrow}x')} e^{-i\frac{E}{\hbar}(\frac{x}{v_{\downarrow}}+\frac{x'}{v_{\uparrow}})} & 0 \end{pmatrix}.$$
(B4)

043388-10

Next, we compute the advanced anomalous Green's function \hat{G}_{he}^a from \hat{G}_{eh}^r using the property $\check{G}^a(\mathbf{r}, \mathbf{r}') = [\check{G}^r(\mathbf{r}', \mathbf{r})]^{\dagger}$, resulting in

$$\hat{G}^{a}_{he}(x,x') = -\frac{1}{i\hbar} \begin{pmatrix} 0 & \frac{[a_{2}^{\perp}(E,-\theta_{5})]^{*}}{v_{\uparrow}} e^{-i(k_{\uparrow}x-k_{\downarrow}x')} e^{i\frac{E}{\hbar}(\frac{x}{v_{\downarrow}}+\frac{x}{v_{\downarrow}})} \\ \frac{[a_{2}^{\perp}(E,-\theta_{5})]^{*}}{v_{\downarrow}} e^{-i(k_{\downarrow}x-k_{\uparrow}x')} e^{i\frac{E}{\hbar}(\frac{x}{v_{\downarrow}}+\frac{x'}{v_{\uparrow}})} & 0 \end{pmatrix}.$$
(B5)

At the interface, x = 0, the anomalous Green's functions reduce to

$$\hat{G}_{he}^{r}(0,0) = \frac{1}{i\hbar} \begin{pmatrix} 0 & \frac{a_{\downarrow}^{+}(E,\theta_{S})}{v_{\downarrow}} \\ \frac{a_{\downarrow}^{+}(E,\theta_{S})}{v_{\uparrow}} & 0 \end{pmatrix}, \quad \hat{G}_{he}^{a}(0,0) = -\frac{1}{i\hbar} \begin{pmatrix} 0 & \frac{[a_{\downarrow}^{+}(E,-\theta_{S})]^{*}}{v_{\downarrow}} \\ \frac{[a_{\downarrow}^{+}(E,-\theta_{S})]^{*}}{v_{\downarrow}} & 0 \end{pmatrix}.$$
(B6)

From the detailed balance relations within a spin sector [see Eq. (A11)], we find that if $\alpha = 0$,

$$v_{\downarrow}a_{1}^{\uparrow}(E,\theta_{S}) = \mp v_{\uparrow}a_{2}^{\uparrow}(E,-\theta_{S})$$

$$v_{\uparrow}a_{1}^{\downarrow}(E,\theta_{S}) = \mp v_{\downarrow}a_{2}^{\downarrow}(E,-\theta_{S})$$

$$= v_{\bar{\sigma}}a_{1}^{\sigma}(E,\theta_{S}) = \mp v_{\sigma}a_{2}^{\sigma}(E,-\theta_{S}),$$

$$(B7)$$

with the minus sign for singlet and plus sign for triplet. Particle-hole symmetry, for $|\theta_S| \leq \theta_c = \sin^{-1} \sqrt{1-X}$, imposes that

$$a_1^{\uparrow,\downarrow}(E,\theta_S) = \pm [a_2^{\downarrow,\uparrow}(-E,\theta_S)]^*, \tag{B8}$$

which changes the spin sector. Applying this property to Eq. (B5) relates the retarded and advanced anomalous functions as $\hat{G}_{he}^{a}(x, x'; E, \theta_{S}) = \mp [\hat{G}_{he}^{r}(x', x; -E, -\theta_{S})]^{T}$. For $|\theta_{S}| \leq \theta_{c}$, we can combine both properties to obtain

$$v_{\downarrow,\uparrow}a_1^{\uparrow,\downarrow}(E,\theta_S) = -v_{\uparrow,\downarrow}[a_1^{\downarrow,\uparrow}(-E,-\theta_S)]^*, \quad v_{\uparrow,\downarrow}a_2^{\uparrow,\downarrow}(E,\theta_S) = -v_{\downarrow,\uparrow}[a_2^{\downarrow,\uparrow}(-E,-\theta_S)]^*, \tag{B9}$$

which connects the same scattering process for different spin sectors. Applying these relations to the anomalous Green's function at the interface, we obtain

$$\hat{G}^{a}_{he}[E,\theta_{S}] = \frac{\pm 1}{i\hbar} \begin{pmatrix} 0 & \frac{(a_{1}^{\downarrow})^{*}}{v_{\downarrow}} \\ \frac{(a_{1}^{\uparrow})^{*}}{v_{\uparrow}} & 0 \end{pmatrix} [E,-\theta_{S}] = \frac{\mp 1}{i\hbar} \begin{pmatrix} 0 & \frac{a_{1}^{\downarrow}}{v_{\uparrow}} \\ \frac{a_{1}^{\downarrow}}{v_{\downarrow}} & 0 \end{pmatrix} [-E,\theta_{S}] = \frac{1}{i\hbar} \begin{pmatrix} 0 & \frac{a_{2}^{\downarrow}}{v_{\downarrow}} \\ \frac{a_{2}^{\downarrow}}{v_{\uparrow}} & 0 \end{pmatrix} [-E,-\theta_{S}].$$
(B10)

From Eqs. (B3) and (B5), we define the singlet and triplet components of the anomalous Green's functions as

$$f_{0,3}^{r}(x,x',E,\theta_{S}) = \frac{-i}{2\hbar} \bigg[\frac{a_{1}^{\uparrow}(E,\theta_{S})}{v_{\uparrow}} e^{i(k_{\downarrow}x-k_{\uparrow}x')} e^{-i\frac{E}{\hbar}(\frac{x}{v_{\downarrow}}+\frac{x'}{v_{\uparrow}})} \mp \frac{a_{1}^{\downarrow}(E,\theta_{S})}{v_{\downarrow}} e^{i(k_{\uparrow}x-k_{\downarrow}x')} e^{-i\frac{E}{\hbar}(\frac{x}{v_{\uparrow}}+\frac{x'}{v_{\downarrow}})} \bigg], \tag{B11a}$$

$$f_{0,3}^{a}(x,x',E,\theta_{S}) = \mp \frac{i}{2\hbar} \left[\frac{a_{1}^{\uparrow}(-E,-\theta_{S})}{v_{\uparrow}} e^{-i(k_{\uparrow}x-k_{\downarrow}x')} e^{i\frac{E}{\hbar}(\frac{x}{v_{\uparrow}}+\frac{x'}{v_{\downarrow}})} \mp \frac{a_{1}^{\downarrow}(-E,-\theta_{S})}{v_{\downarrow}} e^{-i(k_{\downarrow}x-k_{\uparrow}x')} e^{i\frac{E}{\hbar}(\frac{x}{v_{\downarrow}}+\frac{x'}{v_{\uparrow}})} \right].$$
(B11b)

The retarded and advanced functions are related by the transformation $f_{0,3}^a(x, x'; E, \theta_S) = \pm f_{0,3}^r(x', x; -E, -\theta_S)$ [cf. Eq. (B11)], which connects the positive- and negative-energy branches, where these functions have physical meaning. To investigate the frequency dependence of the anomalous function, we define a function equal to the retarded (advanced) anomalous function for positive (negative) frequencies [79,81]. Assuming $\epsilon > 0$, we write the energy as $E = \operatorname{sgn}(E)\epsilon$ to find

$$f_{0,3}(x, x'; E, \theta_S) = \begin{cases} f_{0,3}^r(x, x'; \epsilon, \theta_S), & E > 0\\ -f_{0,3}^a(x, x'; -\epsilon, \theta_S), & E < 0, \end{cases}$$
(B12)

where the sign for negative energies takes into account the different spin symmetrization of the advanced Green's function. Next, we define the even- and odd-parity parts of the anomalous function as $f_{\mu,\pm}(E) = [f_{\mu}(x, x', E, \theta_S) \pm f_{\mu}(x', x, E, -\theta_S)]/2$, with $\mu = 0, 3$. Once the anomalous function in Eq. (B12) is fully symmetric with respect to spin and parity, it belongs to one of four possible symmetry classes. We label the different classes by their spin state, singlet (S) or triplet (T), and their symmetry with respect to frequency and space coordinates, even (E) or odd (O). For example, odd-frequency, singlet, odd-parity is OSO and odd-frequency, triplet even-parity is OTE. Consequently, the spin-singlet, even-parity anomalous function reads

$$f_{0,+}(x,x',E,\theta_{S}) = \frac{i}{4\hbar} \begin{cases} e^{-i\frac{\epsilon}{\hbar}(\frac{x}{v_{\uparrow}}+\frac{x'}{v_{\downarrow}})} \left[\frac{a_{1}^{\downarrow}(\epsilon,\theta_{S})}{v_{\downarrow}}e^{i(k_{\uparrow}x-k_{\downarrow}x')} - \frac{a_{1}^{\uparrow}(\epsilon,-\theta_{S})}{v_{\uparrow}}e^{-i(k_{\downarrow}x-k_{\uparrow}x')}\right], \quad E > 0 \\ +e^{-i\frac{\epsilon}{\hbar}(\frac{x}{v_{\downarrow}}+\frac{x'}{v_{\downarrow}})} \left[\frac{a_{1}^{\downarrow}(\epsilon,-\theta_{S})}{v_{\downarrow}}e^{-i(k_{\downarrow}x-k_{\uparrow}x')} - \frac{a_{1}^{\uparrow}(\epsilon,-\theta_{S})}{v_{\uparrow}}e^{-i(k_{\downarrow}x-k_{\uparrow}x')}\right], \quad E > 0 \end{cases}$$

$$(B13)$$

$$+e^{-i\frac{\epsilon}{\hbar}(\frac{x}{v_{\downarrow}}+\frac{x'}{v_{\downarrow}})} \left[\frac{a_{1}^{\downarrow}(\epsilon,-\theta_{S})}{v_{\downarrow}}e^{-i(k_{\downarrow}x-k_{\uparrow}x')} - \frac{a_{1}^{\uparrow}(\epsilon,-\theta_{S})}{v_{\uparrow}}e^{-i(k_{\downarrow}x-k_{\uparrow}x')}\right], \quad E < 0,$$

043388-11

which is the same for positive and negative energies. One can also check that $f_{0,+}(x, x'; E, \theta_S) = f_{0,+}(x', x; E, -\theta_S)$, which indicates that $f_{0,+}(x, x'; E, \theta_S) \equiv f_{\text{ESE}}(x, x'; E, \theta_S)$.

We now focus on the local anomalous function with $x = x' \equiv x_0$. We define the singlet and triplet Andreev scattering amplitudes as $a_{S,T} = [a_1^{\uparrow}/v_{\uparrow} \mp a_1^{\downarrow}/v_{\downarrow}]/2$ and, using the shorthand notation $a_{\beta}^{\alpha} = (\alpha E, \beta \theta_S)$, with $\alpha, \beta = \pm$ and *a* standing for either of $a_{S,T}$, we can define the energy- and angle-symmetric parts of the amplitude *a* as

$$a^{Ee}(E) = \frac{1}{4}[a^+_{+}(E) + a^-_{-}(E) + a^-_{-}(E)], \qquad a^{Eo}(E) = \frac{1}{4}[a^+_{+}(E) + a^-_{-}(E) - a^-_{-}(E)], \qquad (B14a)$$

$$a^{Oe}(E) = \frac{1}{4}[a^+_{+}(E) - a^-_{+}(E) + a^+_{-}(E) - a^-_{-}(E)], \qquad a^{Oo}(E) = \frac{1}{4}[a^+_{+}(E) - a^-_{+}(E) - a^+_{-}(E) + a^-_{-}(E)].$$
(B14b)

Here, the index $a^{E,O}(a^{e,o})$ labels the even and odd parts of the amplitude with respect to the energy (angle). We can now apply the condition in Eq. (B9) to the singlet and triplet amplitudes and find that $a_S(E, \theta_S) = a^*_S(-E, -\theta_S)$ and $a_T(E, \theta_S) = -a^*_T(-E, -\theta_S)$, explicitly,

$$a_{S,T}(E,\theta_S) = \frac{a_{\uparrow}(E,\theta_S)}{2v_{\uparrow}} \mp \frac{a_{\downarrow}(E,\theta_S)}{2v_{\downarrow}} \stackrel{[Eq. (B9)]}{=} -\frac{a_{\downarrow}^*(-E,-\theta_S)}{2v_{\downarrow}} \pm \frac{a_{\uparrow}^*(-E,-\theta_S)}{2v_{\uparrow}} = \pm a_{S,T}^*(-E,-\theta_S).$$
(B15)

Expressing the singlet and triplet amplitudes in terms of the energy- and angle-symmetric ones, we find

$$a_{S}(E,\theta_{S}) = a_{S}^{Ee} + a_{S}^{Oe} + a_{S}^{Eo} + a_{S}^{Oo},$$
(B16)

$$a_{S}^{*}(-E, -\theta_{S}) = \left(a_{S}^{Ee}\right)^{*} - \left(a_{S}^{Oe}\right)^{*} - \left(a_{S}^{Eo}\right)^{*} + \left(a_{S}^{Oo}\right)^{*}, \tag{B17}$$

$$a_T(E,\theta_S) = a_T^{Ee} + a_T^{Oe} + a_T^{Eo} + a_T^{Oo},$$
(B18)

$$-a_T^*(-E, -\theta_S) = -(a_T^{Ee})^* + (a_T^{Oe})^* + (a_T^{Eo})^* - (a_T^{Oo})^*.$$
(B19)

Then, using Eq. (B15) and the fact that the symmetric amplitudes are linearly independent, we find that

$$a_{S}^{Ee} = (a_{S}^{Ee})^{*}, \quad a_{S}^{Oo} = (a_{S}^{Oo})^{*}, \quad a_{T}^{Oe} = (a_{T}^{Oe})^{*}, \quad a_{T}^{Eo} = (a_{T}^{Eo})^{*},$$
 (B20)

and these amplitudes are thus real. Analogously, we have that

$$a_S^{Oe} = -(a_S^{Oe})^*, \quad a_S^{Eo} = -(a_S^{Eo})^*, \quad a_T^{Ee} = -(a_T^{Ee})^*, \quad a_T^{Oo} = -(a_T^{Oo})^*,$$
 (B21)

and these amplitudes are thus purely imaginary. Therefore, when necessary, we can change the purely imaginary amplitudes as $a = i\bar{a}$, with \bar{a} real. We show an example of the angle dependence of the fully symmetric scattering amplitudes in Fig. 7. The region between the dashed vertical gray lines corresponds to $|\theta_S| \leq \theta_c$, where Eqs. (B20) and (B21) are valid. Using Eq. (B14), the local singlet components reduce to

$$f_{\text{ESE}}(E) = \frac{-i}{2\hbar} e^{-i\frac{ex_0}{\hbar v_{\uparrow}v_{\downarrow}} \left(v_{\uparrow} + v_{\downarrow}\right)} \begin{cases} \left(a_S^{Ee} + a_S^{Oe}\right) \cos[(k_{\uparrow} - k_{\downarrow})x_0] - i\left(a_T^{Ee} + a_T^{Oe}\right) \sin[(k_{\uparrow} - k_{\downarrow})x_0], & E > 0\\ \left(a_S^{Ee} + a_S^{Oe}\right) \cos[(k_{\uparrow} - k_{\downarrow})x_0] - i\left(a_T^{Ee} + a_T^{Oe}\right) \sin[(k_{\uparrow} - k_{\downarrow})x_0], & E < 0, \end{cases}$$
(B22)

$$f_{\text{resc}}(E) = \frac{-i}{n_v} e^{-i\frac{\epsilon x_0}{\hbar v_v \psi_{\perp}}} (v_{\uparrow} + v_{\downarrow}) \int (a_S^{Eo} + a_S^{Oo}) \cos[(k_{\uparrow} - k_{\downarrow})x_0] - i(a_T^{Eo} + a_T^{Oo}) \sin[(k_{\uparrow} - k_{\downarrow})x_0], \qquad E > 0$$
(B23)

$$f_{\rm OSO}(E) = \frac{1}{2\hbar} e^{-\frac{m k_{\uparrow} k_{\downarrow}}{2} \left(1 + \frac{1}{4}\right)} \left\{ -\left(a_{S}^{Eo} + a_{S}^{Oo}\right) \cos[(k_{\uparrow} - k_{\downarrow})x_{0}] + i\left(a_{T}^{Eo} + a_{T}^{Oo}\right) \sin[(k_{\uparrow} - k_{\downarrow})x_{0}], \quad E < 0, \right\}$$
(B23)

which fulfill the appropriate symmetries with respect to frequency and parity. Analogous expressions can be obtained for the triplet components. Interestingly, each symmetry class has a singlet-triplet mixing term proportional to $\sin[(k_{\uparrow} - k_{\downarrow})x_0]$, which is zero for any x_0 if $k_{\uparrow} = k_{\downarrow}$, i.e., for N-I-S and N-Fi-S junctions.

At the interface with $x_0 = 0$, we find

$$f_{\text{ESE}}^{\text{int}} = \begin{cases} -\frac{i}{2\hbar} \left(a_S^{Ee} + a_S^{Oe} \right) &= -\frac{i}{\hbar} \left[a_S(\epsilon, \theta_S) + a_S(\epsilon, -\theta_S) \right], & E > 0 \\ -\frac{i}{2\hbar} \left(a_S^{Ee} + a_S^{Oe} \right) &= -\frac{i}{\hbar} \left[a_S(\epsilon, \theta_S) + a_S(\epsilon, -\theta_S) \right], & E < 0, \end{cases}$$
(B24a)

$$f_{\rm OSO}^{\rm int} = \begin{cases} -\frac{i}{2\hbar} \left(a_S^{Eo} + a_S^{Oo} \right) &= -\frac{i}{\hbar} \left[a_S(\epsilon, \theta_S) - a_S(\epsilon, -\theta_S) \right], \quad E > 0 \\ + i \left(x_S^{Eo} + x_S^{Oo} \right) &= -\frac{i}{\hbar} \left[x_S(\epsilon, \theta_S) - x_S(\epsilon, -\theta_S) \right], \quad E > 0 \end{cases}$$
(B24b)

$$f_{\text{ETO}}^{\text{int}} = \begin{cases} -\frac{i}{2\hbar} (a_S^{E^o} + a_S^{O^o}) &= -\frac{i}{\hbar} [a_S(\epsilon, \theta_S) - a_S(\epsilon, -\theta_S)], \quad E < 0, \\ -\frac{i}{2\hbar} (a_T^{E^o} + a_T^{O^o}) &= -\frac{i}{\hbar} [a_T(\epsilon, \theta_S) - a_T(\epsilon, -\theta_S)], \quad E > 0 \end{cases}$$
(B24c)

$$ETO = \left\{ -\frac{i}{2\hbar} \left(a_T^{Eo} + a_T^{Oo} \right) = -\frac{i}{\hbar} \left[a_T(\epsilon, \theta_S) - a_T(\epsilon, -\theta_S) \right], \quad E < 0,$$

$$\left\{ -\frac{i}{2\hbar} \left(a_T^{Ee} + a_T^{Oe} \right) = -\frac{i}{\hbar} \left[a_T(\epsilon, \theta_S) + a_T(\epsilon, -\theta_S) \right], \quad E > 0$$

$$(D24C)$$

$$f_{\text{OTE}}^{\text{int}} = \begin{cases} \frac{2\hbar}{\hbar} (a_T^{Ee} + a_T^{Oe}) &= +\frac{i}{\hbar} [a_T(\epsilon, \theta_S) + a_T(\epsilon, -\theta_S)], & E < 0. \end{cases}$$
(B24d)

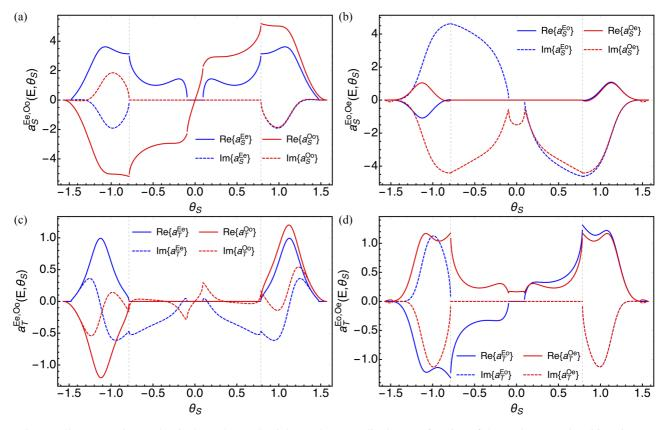


FIG. 7. Fully symmetric (a), (b) singlet and (c), (d) triplet Andreev amplitudes as a function of the angle θ_s . Real and imaginary parts are plotted with solid and dashed lines, respectively. The vertical gray dashed lines mark the value of θ_c . In all cases, the superconductor has two-dimensional $d_{xy} + is$ -wave pairing, with $\Delta_1 = 0.80$, and the junction parameters are X = 0.5, T = 0, $Z_0 = 3$, and $Z_m = 0$.

APPENDIX C: CONNECTION TO THE THERMOELECTRIC CURRENT

We now connect the previous results to the thermoelectric current. We focus on the Andreev contribution to Eq. (16), which is equal to the total current in the cases discussed in the main text. First, the Andreev conductance is given by

$$\sigma_{\rm A} = R_{\rm N} \langle P_{\uparrow} \lambda_{\uparrow} | a_{1\uparrow} |^2 + P_{\downarrow} \lambda_{\downarrow} | a_{1\downarrow} |^2 \rangle_{\mathbf{k}_{\parallel}} = R_{\rm N} \langle v_{\uparrow} v_{\downarrow} \left(|a_S|^2 + |a_T|^2 + 2X \operatorname{Re}\{a_S a_T^*\} \right) \rangle_{\mathbf{k}_{\parallel}}, \tag{C1}$$

and the thermoelectric current is

$$I_{A} = \frac{1}{eR_{N}} \int_{-\infty}^{\infty} dE \,\delta f \sum_{\sigma=\uparrow,\downarrow} \langle P_{\sigma}\lambda_{\sigma} \left| a_{1}^{\sigma}(E,\theta_{S}) \right|^{2} \rangle_{\mathbf{k}_{\parallel}} = \frac{1}{eR_{N}} \int_{0}^{\infty} dE \,\delta f \sum_{\sigma=\uparrow,\downarrow} \langle P_{\sigma}\lambda_{\sigma} \left[\left| a_{1}^{\sigma}(E,\theta_{S}) \right|^{2} - \left| a_{1}^{\sigma}(-E,\theta_{S}) \right|^{2} \right] \rangle_{\mathbf{k}_{\parallel}}$$

$$= \frac{1}{eR_{N}} \int_{0}^{\infty} dE \,\delta f \langle v_{\uparrow}v_{\downarrow} \left[\left| a_{S}(E,\theta_{S}) \right|^{2} - \left| a_{S}(-E,\theta_{S}) \right|^{2} + \left| a_{T}(E,\theta_{S}) \right|^{2} - \left| a_{T}(-E,\theta_{S}) \right|^{2} \right] + 2X \operatorname{Re}\{a_{S}(E,\theta_{S})a_{T}^{*}(E,\theta_{S}) - a_{S}(-E,\theta_{S})a_{T}^{*}(-E,\theta_{S})\}] \rangle_{\mathbf{k}_{\parallel}},$$
(C2)

where we have used that $a_1^{\uparrow,\downarrow} = v_{\uparrow,\downarrow}(a_T \pm a_S)$ from the definition of the singlet and triplet components, $\lambda_{\sigma} = v_{\bar{\sigma}}/v_{\sigma}$, and $P_{\uparrow(\downarrow)} = [1 + (-)X]/2$. It is clear in Eqs. (C1) and (C2) that a finite polarization ($X \neq 0$) couples the spin-singlet and -triplet states, resulting in a new contribution to the current.

We can now identify the scattering amplitudes with the anomalous Green's function described above. First, we note that the virtual Andreev processes do not contribute to the current and thus the angle average is limited to $|\theta_S| \leq \theta_c$. Using Eqs. (B14), (B20), and (B21), we can write the scattering amplitudes in the absence of virtual processes as follows:

$$a_{S}(E) = a_{S}^{Ee} + a_{S}^{Oe} + a_{S}^{Eo} + a_{S}^{Oo} = \left(a_{S}^{Ee} + i\bar{a}_{S}^{Oe}\right) + \left(a_{S}^{Oo} + i\bar{a}_{S}^{Eo}\right) \equiv 2i\hbar f_{\text{ESE}}^{\text{int}} + 2i\hbar f_{\text{OSO}}^{\text{int}},$$
(C3a)

$$a_{S}(-E) = a_{S}^{Ee} - a_{S}^{Oe} + a_{S}^{Eo} - a_{S}^{Oo} = \left(a_{S}^{Ee} - i\bar{a}_{S}^{Oe}\right) - \left(a_{S}^{Oo} - i\bar{a}_{S}^{Eo}\right) \equiv 2i\hbar \left(f_{\text{ESE}}^{\text{int}}\right)^{*} - 2i\hbar \left(f_{\text{OSO}}^{\text{int}}\right)^{*}, \tag{C3b}$$

$$a_T(E) = a_T^{Le} + a_T^{Oe} + a_T^{Lo} + a_T^{OO} = (a_T^{Oe} + i\bar{a}_T^{Le}) + (a_T^{LO} + i\bar{a}_T^{OO}) \equiv 2i\hbar f_{OTE}^{mu} + 2i\hbar f_{ETO}^{mu},$$
 (C3c)

$$a_T(-E) = a_T^{Ee} - a_T^{Oe} + a_T^{Eo} - a_T^{Oo} = -\left(a_T^{Oe} - i\bar{a}_T^{Ee}\right) + \left(a_T^{Eo} - i\bar{a}_T^{Oo}\right) \equiv -2i\hbar \left(f_{\text{OTE}}^{\text{int}}\right)^* + 2i\hbar \left(f_{\text{ETO}}^{\text{int}}\right)^*, \tag{C3d}$$

where we have used that the amplitudes a_S^{Ee} , a_S^{Oo} , a_T^{Eo} , and a_T^{Oe} are real, while the rest are purely imaginary and thus can be recast as $a = i\bar{a}$; cf. Eqs. (B20) and (B21).

Inserting Eq. (C3) into Eqs. (C1) and (C2), the Andreev conductance reads

$$\sigma_{\rm A} = R_{\rm N} \langle v_{\uparrow} v_{\downarrow} \left(|f_{\rm ESE} + f_{\rm OSO}|^2 + |f_{\rm ETO} + f_{\rm OTE}|^2 + 2X \operatorname{Re}\{(f_{\rm ESE} + f_{\rm OSO})(f_{\rm ETO} + f_{\rm OTE})^*\}\right) \rangle_{\mathbf{k}_{\parallel}},\tag{C4}$$

and the current becomes

$$I_{\rm A} = \frac{16\hbar^2}{eR_{\rm N}} \int_0^\infty dE \,\delta f \,\mathrm{Re}\Big(\langle v_{\uparrow} v_{\downarrow} \{ \left(f_{\rm ESE}^{\rm int} \right)^* f_{\rm OSO}^{\rm int} + \left(f_{\rm ETO}^{\rm int} \right)^* f_{\rm OTE}^{\rm int} + X \Big[\left(f_{\rm ESE}^{\rm int} \right)^* f_{\rm OTE}^{\rm int} + \left(f_{\rm ETO}^{\rm int} \right)^* f_{\rm OSO}^{\rm int} \Big] \} \rangle_{\mathbf{k}_{\parallel}} \Big). \tag{C5}$$

The angle average of the product of functions of opposite parity in the same spin state should be zero, i.e., $\langle f_{\text{ESE}}^* f_{\text{OSO}} \rangle_{\mathbf{k}_{\parallel}} = \langle f_{\text{ETO}}^* f_{\text{OTE}} \rangle_{\mathbf{k}_{\parallel}} = 0$, unless the rotational symmetry is broken by $\alpha \neq 0$. That is not the case for the products of different spin states, $\langle f_{\text{ESE}}^* f_{\text{OSO}} \rangle_{\theta_s}$, which then result in the thermoelectric current for F-I-S junctions even when $\alpha = 0$.

- G. E. W. Bauer, E. Saitoh, and B. J. van Wees, Spin caloritronics, Nat. Mater. 11, 391 (2012).
- [2] M. S. Kalenkov, A. D. Zaikin, and L. S. Kuzmin, Theory of a Large Thermoelectric Effect in Superconductors Doped with Magnetic Impurities, Phys. Rev. Lett. **109**, 147004 (2012).
- [3] A. Ozaeta, P. Virtanen, F. S. Bergeret, and T. T. Heikkilä, Predicted Very Large Thermoelectric Effect in Ferromagnet-Superconductor Junctions in the Presence of a Spin-Splitting Magnetic Field, Phys. Rev. Lett. **112**, 057001 (2014).
- [4] P. Machon, M. Eschrig, and W. Belzig, Giant thermoelectric effects in a proximity-coupled superconductor-ferromagnet device, New J. Phys. 16, 073002 (2014).
- [5] S. Kolenda, M. J. Wolf, and D. Beckmann, Observation of Thermoelectric Currents in High-Field Superconductor-Ferromagnet Tunnel Junctions, Phys. Rev. Lett. 116, 097001 (2016).
- [6] S. Kolenda, C. Sürgers, G. Fischer, and D. Beckmann, Thermoelectric effects in superconductor-ferromagnet tunnel junctions on europium sulfide, Phys. Rev. B 95, 224505 (2017).
- [7] M. Eschrig, Spin-polarized supercurrents for spintronics, Phys. Today 64(1), 43 (2011).
- [8] J. Linder and J. W. A. Robinson, Superconducting spintronics, Nat. Phys. 11, 307 (2015).
- [9] M. Eschrig, Spin-polarized supercurrents for spintronics: A review of current progress, Rep. Prog. Phys. 78, 104501 (2015).
- [10] R. S. Keizer, S. T. B. Goennenwein, T. M. Klapwijk, G. Miao, G. Xiao, and A. Gupta, A spin triplet supercurrent through the half-metallic ferromagnet CrO₂, Nature (London) 439, 825 (2006).
- [11] T. S. Khaire, M. A. Khasawneh, W. P. Pratt, and N. O. Birge, Observation of Spin-Triplet Superconductivity in Co-Based Josephson Junctions, Phys. Rev. Lett. **104**, 137002 (2010).
- [12] J. W. A. Robinson, J. D. S. Witt, and M. G. Blamire, Controlled injection of spin-triplet supercurrents into a strong ferromagnet, Science 329, 59 (2010).
- [13] J. W. A. Robinson, Gábor B. Halász, A. I. Buzdin, and M. G. Blamire, Enhanced Supercurrents in Josephson Junctions Containing Nonparallel Ferromagnetic Domains, Phys. Rev. Lett. 104, 207001 (2010).
- [14] H. Yang, S.-H. Yang, S. Takahashi, S. Maekawa, and S. S. P. Parkin, Extremely long quasiparticle spin lifetimes in

superconducting aluminium using MgO tunnel spin injectors, Nat. Mater. 9, 586 (2010).

- [15] F. Hübler, M. J. Wolf, D. Beckmann, and H. v. Löhneysen, Long-Range Spin-Polarized Quasiparticle Transport in Mesoscopic Al Superconductors with a Zeeman Splitting, Phys. Rev. Lett. 109, 207001 (2012).
- [16] F. Giazotto, J. W. A. Robinson, J. S. Moodera, and F. S. Bergeret, Proposal for a phase-coherent thermoelectric transistor, Appl. Phys. Lett. **105**, 062602 (2014).
- [17] F. Giazotto, T. T. Heikkilä, and F. S. Bergeret, Very Large Thermophase in Ferromagnetic Josephson Junctions, Phys. Rev. Lett. 114, 067001 (2015).
- [18] F. Paolucci, G. Marchegiani, E. Strambini, and F. Giazotto, Phase-Tunable Thermal Logic: Computation with Heat, Phys. Rev. Appl. 10, 024003 (2018).
- [19] R. Sánchez, P. Burset, and A. L. Yeyati, Cooling by Cooper pair splitting, Phys. Rev. B 98, 241414(R) (2018).
- [20] F. Giazotto, P. Solinas, A. Braggio, and F. S. Bergeret, Ferromagnetic-Insulator-Based Superconducting Junctions as Sensitive Electron Thermometers, Phys. Rev. Appl. 4, 044016 (2015).
- [21] F. S. Bergeret, M. Silaev, P. Virtanen, and T. T. Heikkilä, Colloquium: Nonequilibrium effects in superconductors with a spin-splitting field, Rev. Mod. Phys. 90, 041001 (2018).
- [22] S. Kashiwaya and Y. Tanaka, Tunnelling effects on surface bound states in unconventional superconductors, Rep. Prog. Phys. 63, 1641 (2000).
- [23] T. Löfwander, V.S. Shumeiko, and G. Wendin, Andreev bound states in high-*T_c* superconducting junctions, Supercond. Sci. Technol. 14, R53 (2001).
- [24] C.-R. Hu, Midgap Surface States as A Novel Signature for d_{xa}^2 - x_b^2 -Wave Superconductivity, Phys. Rev. Lett. **72**, 1526 (1994).
- [25] Y. Tanaka and S. Kashiwaya, Theory of Tunneling Spectroscopy of *d*-Wave Superconductors, Phys. Rev. Lett. 74, 3451 (1995).
- [26] S. Kashiwaya, Y. Tanaka, M. Koyanagi, and K. Kajimura, Theory for tunneling spectroscopy of anisotropic superconductors, Phys. Rev. B 53, 2667 (1996).
- [27] Y. Tanaka and S. Kashiwaya, Theory of the Josephson effect in *d*-wave superconductors, Phys. Rev. B 53, R11957 (1996).
- [28] L. J. Buchholtz and G. Zwicknagl, Identification of *p*-wave superconductors, Phys. Rev. B 23, 5788 (1981).

- [29] M. Yamashiro, Y. Tanaka, and S. Kashiwaya, Theory of tunneling spectroscopy in superconducting Sr₂RuO₄, Phys. Rev. B 56, 7847 (1997).
- [30] A. P. Mackenzie and Y. Maeno, The superconductivity of Sr₂RuO₄ and the physics of spin-triplet pairing, Rev. Mod. Phys. **75**, 657 (2003).
- [31] Y. Maeno, S. Kittaka, T. Nomura, S. Yonezawa, and K. Ishida, Evaluation of spin-triplet superconductivity in Sr₂RuO₄, J. Phys. Soc. Jpn. 81, 011009 (2012).
- [32] C. Kallin, Chiral p-wave order in Sr₂RuO₄, Rep. Prog. Phys. 75, 042501 (2012).
- [33] N. Read and D. Green, Paired states of fermions in two dimensions with breaking of parity and time-reversal symmetries and the fractional quantum Hall effect, Phys. Rev. B 61, 10267 (2000).
- [34] S. Ryu and Y. Hatsugai, Topological Origin of Zero-Energy Edge States in Particle-Hole Symmetric Systems, Phys. Rev. Lett. 89, 077002 (2002).
- [35] M. Sato, Y. Tanaka, K. Yada, and T. Yokoyama, Topology of Andreev bound states with flat dispersion, Phys. Rev. B 83, 224511 (2011).
- [36] C. Kallin and J. Berlinsky, Chiral superconductors, Rep. Prog. Phys. 79, 054502 (2016).
- [37] M. Sato and Y. Ando, Topological superconductors: a review, Rep. Prog. Phys. 80, 076501 (2017).
- [38] M. Sato and S. Fujimoto, Majorana fermions and topology in superconductors, J. Phys. Soc. Jpn. 85, 072001 (2016).
- [39] R. Aguado, Majorana quasiparticles in condensed matter, Riv. Nuovo Cimento 40, 523 (2017).
- [40] S. Kobayashi, Y. Tanaka, and M. Sato, Fragile surface zeroenergy flat bands in three-dimensional chiral superconductors, Phys. Rev. B 92, 214514 (2015).
- [41] S. Tamura, S. Kobayashi, L. Bo, and Y. Tanaka, Theory of surface Andreev bound states and tunneling spectroscopy in three-dimensional chiral superconductors, Phys. Rev. B 95, 104511 (2017).
- [42] M. Matsumoto and H. Shiba, Coexistence of different symmetry order parameters near a surface in d-wave superconductors I, J. Phys. Soc. Jpn. 64, 3384 (1995).
- [43] M. Covington, M. Aprili, E. Paraoanu, L. H. Greene, F. Xu, J. Zhu, and C. A. Mirkin, Observation of Surface-Induced Broken Time-Reversal Symmetry in YBa₂Cu₃O₇ tunnel junctions, Phys. Rev. Lett. **79**, 277 (1997); Observation of Surface-Induced Broken Time-Reversal Symmetry in YBa₂Cu₃O₇ Tunnel Junctions [Phys. Rev. Lett. **79**, 277 (1997)], **79**, 2598(E) (1997).
- [44] L. Alff, H. Takashima, S. Kashiwaya, N. Terada, H. Ihara, Y. Tanaka, M. Koyanagi, and K. Kajimura, Spatially continuous zero-bias conductance peak on (110) YBa₂Cu₃O_{7-δ} surfaces, Phys. Rev. B 55, R14757 (1997).
- [45] J. Y. T. Wei, N.-C. Yeh, D. F. Garrigus, and M. Strasik, Directional Tunneling and Andreev Reflection on YBa₂Cu₃O_{7- δ} Single Crystals: Predominance of *d*-Wave Pairing Symmetry Verified with the Generalized Blonder, Tinkham, and Klapwijk theory, Phys. Rev. Lett. **81**, 2542 (1998).
- [46] S. Kashiwaya, Y. Tanaka, N. Terada, M. Koyanagi, S. Ueno, L. Alff, H. Takashima, Y. Tanuma, and K. Kajimura, Tunneling spectroscopy and pairing symmetry of the high-Tc superconductors, J. Phys. Chem. Solids 59, 2034 (1998).

- [47] I. Iguchi, W. Wang, M. Yamazaki, Y. Tanaka, and S. Kashiwaya, Angle-resolved Andreev bound states in anisotropic d-wave high-*T_c*YBa₂Cu₃O_{7-y} superconductors, Phys. Rev. B **62**, R6131 (2000).
- [48] A. Biswas, P. Fournier, M. M. Qazilbash, V. N. Smolyaninova, H. Balci, and R. L. Greene, Evidence of a *d*- to *s*-Wave Pairing Symmetry Transition in the Electron-Doped Cuprate Superconductor Pr_{2-x}Ce_xCuO₄, Phys. Rev. Lett. 88, 207004 (2002).
- [49] B. Chesca, H. J. H. Smilde, and H. Hilgenkamp, Upper bound on the Andreev states induced second harmonic in the Josephson coupling of YBa₂Cu₃O_{7- δ}/ Nb junctions from experiment and numerical simulations, Phys. Rev. B **77**, 184510 (2008).
- [50] G. E. Blonder, M. Tinkham, and T. M. Klapwijk, Transition from metallic to tunneling regimes in superconducting microconstrictions: Excess current, charge imbalance, and supercurrent conversion, Phys. Rev. B 25, 4515 (1982).
- [51] M. Fogelström, D. Rainer, and J. A. Sauls, Tunneling Into Current-Carrying Surface States of High-*T_c* Superconductors, Phys. Rev. Lett. **79**, 281 (1997).
- [52] S. Kashiwaya, Y. Tanaka, N. Yoshida, and M. R. Beasley, Spin current in ferromagnet-insulator-superconductor junctions, Phys. Rev. B 60, 3572 (1999).
- [53] I. Žutić and O. T. Valls, Spin-polarized tunneling in ferromagnet/unconventional superconductor junctions, Phys. Rev. B 60, 6320 (1999).
- [54] I. Žutić and O. T. Valls, Tunneling spectroscopy for ferromagnet/superconductor junctions, Phys. Rev. B 61, 1555 (2000).
- [55] N. Yoshida, Y. Tanaka, J. Inoue, and S. Kashiwaya, Magnetoresistance in a ferromagnet/*d*-wave-superconductor double tunnel junction, Phys. Rev. B 63, 024509 (2000).
- [56] Y. Tanuma, K. Kuroki, Y. Tanaka, R. Arita, S. Kashiwaya, and H. Aoki, Determination of pairing symmetry from magnetotunneling spectroscopy: A case study for quasione-dimensional organic superconductors, Phys. Rev. B 66, 094507 (2002).
- [57] Y. Tanuma, Y. Tanaka, K. Kuroki, and S. Kashiwaya, Magnetotunneling spectroscopy as a probe for pairing symmetry determination in quasi-two-dimensional anisotropic superconductors, Phys. Rev. B 66, 174502 (2002).
- [58] Y. Tanaka, Y. Tanuma, K. Kuroki, and S. Kashiwaya, Theory of magnetotunneling spectroscopy in spin triplet p-wave superconductors, J. Phys. Soc. Jpn. 71, 2102 (2002).
- [59] T. Hirai, Y. Tanaka, N. Yoshida, Y. Asano, J. Inoue, and S. Kashiwaya, Temperature dependence of spin-polarized transport in ferromagnet/unconventional superconductor junctions, Phys. Rev. B 67, 174501 (2003).
- [60] Y. Tanaka, T. Yokoyama, A. V. Balatsky, and N. Nagaosa, Theory of topological spin current in noncentrosymmetric superconductors, Phys. Rev. B 79, 060505(R) (2009).
- [61] C. H. L. Quay, D. Chevallier, C. Bena, and M. Aprili, Spin imbalance and spin-charge separation in a mesoscopic superconductor, Nat. Phys. 9, 84 (2013).
- [62] B. Lu, P. Burset, Y. Tanuma, A. A. Golubov, Y. Asano, and Y. Tanaka, Influence of the impurity scattering on charge transport in unconventional superconductor junctions, Phys. Rev. B 94, 014504 (2016); P. Burset, B. Lu, S. Tamura, and Y. Tanaka, Current fluctuations in unconventional superconductor junctions with impurity scattering, *ibid.* 95, 224502 (2017).

- [63] Y. Tanaka and A. A. Golubov, Theory of the Proximity Effect in Junctions with Unconventional Superconductors, Phys. Rev. Lett. 98, 037003 (2007).
- [64] M. Eschrig, T. Löfwander, T. Champel, J. C. Cuevas, J. Kopu, and Gerd Schön, Symmetries of pairing correlations in superconductor–ferromagnet nanostructures, J. Low Temp. Phys. 147, 457 (2007).
- [65] Y. Tanaka, A. A. Golubov, S. Kashiwaya, and M. Ueda, Anomalous Josephson Effect between Even- and Odd-Frequency Superconductors, Phys. Rev. Lett. 99, 037005 (2007).
- [66] Y. Tanaka, Y. Tanuma, and A. A. Golubov, Odd-frequency pairing in normal-metal/superconductor junctions, Phys. Rev. B 76, 054522 (2007).
- [67] Y. Tanaka, M. Sato, and N. Nagaosa, Symmetry and topology in superconductors —odd-frequency pairing and edge states, J. Phys. Soc. Jpn. 81, 011013 (2012).
- [68] M. Yamashiro, Y. Tanaka, Y. Tanuma, and S. Kashiwaya, Theory of tunneling conductance for normal metal/insulator/triplet superconductor junction, J. Phys. Soc. Jpn. 67, 3224 (1998).
- [69] T. M. Klapwijk and S. A. Ryabchun, Direct observation of ballistic Andreev reflection, J. Expt. Theor. Phys. 119, 997 (2014).
- [70] H. Kashiwaya, S. Kashiwaya, B. Prijamboedi, A. Sawa, I. Kurosawa, Y. Tanaka, and I. Iguchi, Anomalous magnetic-field tunneling of YBa₂Cu₃O_{7-δ} junctions: Possible detection of non-fermi-liquid states, Phys. Rev. B **70**, 094501 (2004).
- [71] For simplicity, here we do not consider mixed singlettriplet states that could arise from magnetic fluctuations. S. Matsubara and H. Kontani, Emergence of strongly correlated electronic states driven by the Andreev bound state in *d*-wave superconductors, Phys. Rev. B 101, 075114 (2020).
- [72] The magnitude of the nonsuperconducting thermoelectric effect can be estimated taking $X \rightarrow 1$, where Andreev reflection is completely suppressed as one of the spin species vanishes. The finite but small thermoelectric effect at X = 1 is thus only due to quasiparticle transfers.
- [73] W. L. McMillan, Theory of superconductor-normal metal interfaces, Phys. Rev. 175, 559 (1968).
- [74] A. Furusaki and M. Tsukada, Dc Josephson effect and Andreev reflection, Solid State Commun. 78, 299 (1991).
- [75] Y. Tanaka and S. Kashiwaya, Local density of states of quasiparticles near the interface of nonuniform *d*-wave superconductors, Phys. Rev. B 53, 9371 (1996).
- [76] Y. Asano, Direct-current Josephson effect in SNS junctions of anisotropic superconductors, Phys. Rev. B 64, 224515 (2001).
- [77] W. J. Herrera, P. Burset, and A. Levy Yeyati, A Green function approach to graphene–superconductor junctions with welldefined edges, J. Phys.: Condens. Matter 22, 275304 (2010).
- [78] F. Crépin, P. Burset, and B. Trauzettel, Odd-frequency triplet superconductivity at the helical edge of a topological insulator, Phys. Rev. B 92, 100507(R) (2015).
- [79] P. Burset, B. Lu, G. Tkachov, Y. Tanaka, E. M. Hankiewicz, and B. Trauzettel, Superconducting proximity effect in threedimensional topological insulators in the presence of a magnetic field, Phys. Rev. B 92, 205424 (2015).
- [80] O. Kashuba, B. Sothmann, P. Burset, and B. Trauzettel, Majorana STM as a perfect detector of odd-frequency superconductivity, Phys. Rev. B 95, 174516 (2017).

- [81] J. Cayao and A. M. Black-Schaffer, Odd-frequency superconducting pairing and subgap density of states at the edge of a two-dimensional topological insulator without magnetism, Phys. Rev. B 96, 155426 (2017).
- [82] J. Cayao and A. M. Black-Schaffer, Odd-frequency superconducting pairing in junctions with Rashba spin-orbit coupling, Phys. Rev. B 98, 075425 (2018).
- [83] B. Lu and Y. Tanaka, Study on Green's function on topological insulator surface, Philos. Trans. R. Soc., A 376, 20150246 (2018).
- [84] J. Cayao, C. Triola, and A. M. Black-Schaffer, Odd-frequency superconducting pairing in one-dimensional systems, Eur. Phys. J.: Spec. Top. 229, 545 (2020).
- [85] In the one-dimensional case with $\theta = 0$, Eq. (23) reproduces the pairing symmetries obtained in Ref. [81].
- [86] The current, however, is not simply proportional to *X* since the anomalous amplitudes also depend on the exchange field.
- [87] S.-Y. Hwang, P. Burset, and B. Sothmann, Odd-frequency superconductivity revealed by thermopower, Phys. Rev. B 98, 161408(R) (2018).
- [88] S. Murakawa, Y. Tamura, Y. Wada, M. Wasai, M. Saitoh, Y. Aoki, R. Nomura, Y. Okuda, Y. Nagato, M. Yamamoto, S. Higashitani, and K. Nagai, New Anomaly in the Transverse Acoustic Impedance of Superfluid ³He -B with a Wall Coated by Several Layers of ⁴He," Phys. Rev. Lett. **103**, 155301 (2009).
- [89] S. Sasaki, M. Kriener, K. Segawa, K. Yada, Y. Tanaka, M. Sato, and Y. Ando, Topological Superconductivity in Cu_xBi₂Se₃, Phys. Rev. Lett. **107**, 217001 (2011).
- [90] Y. Asano, Y. Tanaka, Y. Matsuda, and S. Kashiwaya, A theoretical study of tunneling conductance in $PrOs_4Sb_{12}$ superconducting junctions, Phys. Rev. B **68**, 184506 (2003).
- [91] X.-L. Qi, T. L. Hughes, S. Raghu, and S.-C. Zhang, Time-Reversal-Invariant Topological Superconductors and Superfluids in Two and Three Dimensions, Phys. Rev. Lett. 102, 187001 (2009).
- [92] S. B. Chung and S.-C. Zhang, Detecting the Majorana Fermion Surface State of ³He-B through Spin Relaxation, Phys. Rev. Lett. **103**, 235301 (2009).
- [93] L. Fu and E. Berg, Odd-Parity Topological Superconductors: Theory and Application to Cu_xBi₂Se₃, Phys. Rev. Lett. **105**, 097001 (2010).
- [94] L. Hao and T. K. Lee, Surface spectral function in the superconducting state of a topological insulator, Phys. Rev. B 83, 134516 (2011).
- [95] T. H. Hsieh and L. Fu, Majorana Fermions and Exotic Surface Andreev Bound States in Topological Superconductors: Application to Cu_xBi₂Se₃, Phys. Rev. Lett. **108**, 107005 (2012).
- [96] A. Yamakage, K. Yada, M. Sato, and Y. Tanaka, Theory of tunneling conductance and surface-state transition in superconducting topological insulators, Phys. Rev. B 85, 180509(R) (2012).
- [97] T. Hashimoto, K. Yada, M. Sato, and Y. Tanaka, Surface electronic state of superconducting topological crystalline insulator, Phys. Rev. B 92, 174527 (2015).
- [98] B. Lu, K. Yada, M. Sato, and Y. Tanaka, Crossed Surface Flat Bands of Weyl Semimetal Superconductors, Phys. Rev. Lett. 114, 096804 (2015).

- [99] T. Hashimoto, S. Kobayashi, Y. Tanaka, and M. Sato, Superconductivity in doped Dirac semimetals, Phys. Rev. B 94, 014510 (2016).
- [100] Y. Kasahara, T. Iwasawa, H. Shishido, T. Shibauchi, K. Behnia, Y. Haga, T. D. Matsuda, Y. Onuki, M. Sigrist, and Y. Matsuda, Exotic Superconducting Properties in the Electron-Hole-Compensated Heavy-Fermion "Semimetal" URu₂Si₂, Phys. Rev. Lett. **99**, 116402 (2007).
- [101] T. Shibauchi, H. Ikeda, and Y. Matsuda, Broken symmetries in URu₂Si₂, Philos. Mag. 94, 3747 (2014).
- [102] E. R. Schemm, R. E. Baumbach, P. H. Tobash, F. Ronning, E. D. Bauer, and A. Kapitulnik, Evidence for broken timereversal symmetry in the superconducting phase of URu₂Si₂, Phys. Rev. B **91**, 140506(R) (2015).
- [103] R. Joynt and L. Taillefer, The superconducting phases of UPt₃, Rev. Mod. Phys. **74**, 235 (2002).
- [104] Y. Tsutsumi, K. Machida, T. Ohmi, and M. Ozaki, A spin triplet superconductor UPt₃, J. Phys. Soc. Jpn. 81, 074717 (2012).
- [105] Y. Tsutsumi, M. Ishikawa, T. Kawakami, T. Mizushima, M. Sato, M. Ichioka, and K. Machida, UPt₃ as a topological crystalline superconductor, J. Phys. Soc. Jpn. 82, 113707 (2013).
- [106] E. R. Schemm, W. J. Gannon, C. M. Wishne, W. P. Halperin, and A. Kapitulnik, Observation of broken time-reversal symmetry in the heavy-fermion superconductor UPt₃, Science 345, 190 (2014).

- [107] P. Goswami and A. H. Nevidomskyy, Topological Weyl superconductor to diffusive thermal hall metal crossover in the *b* phase of UPt₃, Phys. Rev. B **92**, 214504 (2015).
- [108] V. Perrin, F. L. N. Santos, G. C. Ménard, C. Brun, T. Cren, M. Civelli, and P. Simon, Unveiling Odd-Frequency Pairing Around a Magnetic Impurity in a Superconductor, Phys. Rev. Lett. **125**, 117003 (2020); F. L. N. Santos, V. Perrin, F. Jamet, M. Civelli, P. Simon, M. C. O. Aguiar, E. Miranda, and M. J. Rozenberg, Odd-frequency superconductivity in dilute magnetic superconductors, Phys. Rev. Res. **2**, 033229 (2020).
- [109] F. S. Bergeret, A. F. Volkov, and K. B. Efetov, Long-Range Proximity Effects in Superconductor-Ferromagnet Structures, Phys. Rev. Lett. 86, 4096 (2001); Odd triplet superconductivity and related phenomena in superconductor-ferromagnet structures, Rev. Mod. Phys. 77, 1321 (2005).
- [110] P. Dutta, A. Saha, and A. M. Jayannavar, Thermoelectric properties of a ferromagnet-superconductor hybrid junction: Role of interfacial Rashba spin-orbit interaction, Phys. Rev. B 96, 115404 (2017).
- [111] P. Dutta, K. R. Alves, and A. M. Black-Schaffer, Thermoelectricity carried by proximity-induced odd-frequency pairing in ferromagnet/superconductor junctions, Phys. Rev. B 102, 094513 (2020).
- [112] B. Jäck, Y. Xie, J. Li, S. Jeon, B. A. Bernevig, and A. Yazdani, Observation of a Majorana zero mode in a topologically protected edge channel, Science 364, 1255 (2019).